# ANZ New Zealand Business Outlook

29 July 2021



This is not personal advice nor financial advice about any product or service. It does not take into account your financial situation or goals. Please refer to the Important Notice.



Sharon Zollner for more details.

See page 7.

The next release of the ANZ *Business Outlook* is due on 31 August at 1pm.

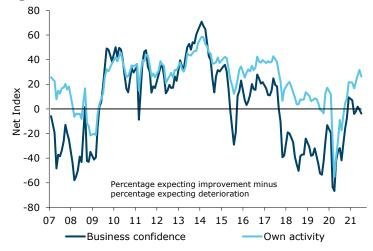
If you would like to be a part of our survey, please click here.

### Magma rising

### Key points

- In July, headline business confidence eased 3 points, while firms' own activity fell 6 points to +26%. Other activity indicators generally eased a little.
- Costs continue to rise, pricing intentions remain extremely high, and inflation expectations continue to lift. The latter hit 3.33% in the latemonth sample, suggesting further increases may be in store.

Figure 1. ANZ Business Confidence Index and ANZ Own Activity Index



Source: ANZ Research

Turning to the detail, compared to June:

- Business confidence was down 3 points to net -3.8%.
- Firms' own activity outlook was down 6 points to 26.3%.
- Investment intentions fell 9 points to 17.4%.
- Employment intentions ticked up 1 point to 21.4%.
- Capacity utilisation fell 5 points to 19.2%.
- Inflation pressures continue to lift. Cost expectations rose 2 points to net 88.2%. A net 61.3% of respondents intend to raise their prices, down 2 points. General inflation expectations rose 29bp to 2.70%. In the late-month sample, inflation expectations were 3.33%.
- Profit expectations at 0 were down 6 points on June.
- Export intentions fell 5 points to +7.6%.
- A net 51% of firms expect credit to be harder to get, a deterioration of 11 points.
- Residential construction intentions rose 2 points to 42%. Commercial construction intentions dropped 15 points to net 24%.

Compared to June, activity indicators eased but remain at robust levels (see charts on page 5). However, while activity indicators might be flattening off, indicators of inflation pressure generally continue to rise (figure 2).

Figure 2. ANZBO inflation indicators 100 3.5 80 3.0 60 2.5 40 0/0 let 2.0 20 1.5 0 -20 1.0 11 14 15 18 19 20 21 12 13 16 17 Pricing intentions (LHS) Costs (LHS) Inflation expectations (RHS)

Source: ANZ Research

Inflation expectations at 2.70% are the highest since early 2012 and look likely to go out the top of the RBNZ's target range of 1-3% for the first time since 2011, given they were 3.33% in the late-month sample. Pricing intentions also remain extremely high (figure 3).

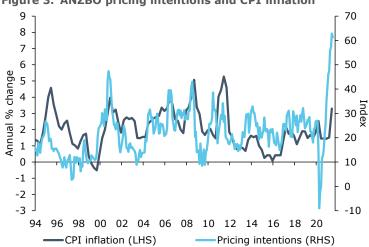


Figure 3. ANZBO pricing intentions and CPI inflation

Source: Statistics NZ, ANZ Research

Expected costs continue to lift, with the biggest increase seen in the services sector, where a net 84% of firms expect higher costs. This is still the lowest across the economy, but has caught up fast with goods sectors, underlining that there's a lot more to this than just shipping costs.

Our usual heat map of levels and changes on a standardised basis (Table 1, next page) shows that construction activity indicators generally improved and the sector continues to lead the pack. Exports and ease of credit remain weak spots. In terms of the changes versus last month, there are some wobbles evident in the retail sector expectations, perhaps related to increasing expectations that interest rates will soon be rising. The agriculture sector also slipped. The pressure in costs and pricing intentions is also clear in the table.

Table 1. Heatmap of monthly levels and changes

| rable 1. Headinap of monthly levels and changes |        |       |       |         |          |  |                |       |       |         |          |  |
|---|--------|-------|-------|---------|----------|--|----------------|-------|-------|---------|----------|--|
|   | Levels |       |       |         |          |  | Monthly change |       |       |         |          |  |
|   | Retail | Mfg   | Agri  | Constrn | Services |  | Retail         | Mfg   | Agric | Constrn | Services |  |
| Business Confidence                             | -12.1  | -9.9  | -45.5 | 21.2    | 1.3      |  | -13.9          | -0.8  | -41.7 | 5.1     | 3.1      |  |
| Activity Outlook                                | 6.9    | 22.5  | 18.2  | 36.4    | 33.3     |  | -19.4          | -4.8  | 2.8   | -6.9    | -2.0     |  |
| Activity – vs one year ago                      | 28.6   | 38.6  | -4.5  | 36.4    | 38.5     |  | -15.3          | -3.8  | -27.6 | 10.6    | -9.1     |  |
| Exports   | 0.0    | 10.0  | 4.8   | 5.6     | 8.0      |  | -21.2          | -3.0  | 0.8   | 5.6     | -6.3     |  |
| Investment                                      | 18.9   | 17.1  | 18.2  | 30.3    | 13.7     |  | -5.2           | -12.6 | 2.8   | 0.3     | -11.8    |  |
| Capacity Utilisation                            | 17.0   | 17.1  | 0.0   | 40.6    | 19.4     |  | -8.0           | -4.8  | -23.1 | 0.6     | -2.2     |  |
| Residential Construction                        |        |       |       | 41.7    |          |  |                |       |       | 1.7     |          |  |
| Commercial Construction                         |        |       |       | 24.0    |          |  |                |       |       | -14.5   |          |  |
| Employment                                      | 15.5   | 22.9  | -9.1  | 28.1    | 25.5     |  | -2.0           | 13.8  | -12.9 | 4.8     | -1.2     |  |
| Employment – vs one year ago                    | 21.1   | 20.6  | 4.5   | 33.3    | 20.9     |  | 5.0            | 5.2   | -3.2  | 0.0     | -5.5     |  |
| Profits   | -17.5  | -12.7 | -13.6 | 9.1     | 11.6     |  | -10.5          | -12.7 | -25.1 | -7.6    | 2.0      |  |
| Ease of Credit                                  | -46.4  | -45.7 | -55.0 | -57.6   | -53.2    |  | -7.8           | -13.4 | -16.5 | -22.1   | -7.7     |  |
| Costs   | 91.1   | 94.4  | 86.4  | 90.9    | 83.8     |  | 1.6            | 0.5   | -13.6 | -2.6    | 5.0      |  |
| Pricing Intentions                              | 75.4   | 74.6  | 45.5  | 69.7    | 51.9     |  | -8.8           | 9.4   | -8.3  | -4.5    | -2.0     |  |

Note: the colour coding is based on standardised values that take into account the historical average and variation in each series, eg "agriculture sector employment intentions". So if, for example, a series is low compared to others but that's not unusual, it is less likely to be marked in red. The history of the activity and employment versus a year ago is unfortunately too short for historical comparisons to be particularly meaningful but the data is included for completeness.

Freight disruptions remain problematic. While the economy-wide median was unchanged, reported inward disruptions worsened for agriculture, construction and services, and improved for none. On the outbound freight side, disruptions worsened for agriculture and construction, and didn't improve for any sectors.

Figure 4 shows that inward freight disruptions are most problematic for construction, retail and manufacturing, and least disruptive for services. The fact that a net 84% of services firms nonetheless report higher costs (up from 64% six months ago) highlights that there's a lot more to current inflation pressures than just freight costs.

Dec-20 Jan-21 Feb-21 Mar-21 Apr-21 May-21 Jun-21 Jul-21
—Construction — Retail — Services
—Manufacturing — Agriculture

Figure 4. Inward freight disruptions

Source: ANZ Research

#### Our take

Forecasts and market odds on imminent lifts in the Official Cash Rate (OCR) have evolved rapidly in the last two months, with a hike in August now odds-on. But COVID risks remain extreme, as events in Sydney attest, and this stark reminder has seen market pricing for OCR hikes back off somewhat.

The combination of clear upside for the activity and inflation starting point, but downside risks in the (quite possibly not far off) future, do, on the face of it, present a conundrum for the Reserve Bank. If they raise rates now, the odds are indeed uncomfortably high that they'll end up reversing course before long, either because of abrupt trouble related to COVID or global markets, or else because rate hikes turn out to be very potent in terms of their confidence impacts. But counterintuitively, that doesn't necessarily mean hikes would have been a mistake.

Inflation pressures provide an excellent reason to raise interest rates now, despite downside risks. Firms continue to report soaring costs and strong demand, a very inflationary combination. While it's unlikely, allowing high inflation to become truly ingrained could potentially result in the RBNZ facing an extremely unappealing trade-off between stabilising activity or stabilising inflation in the next recession, whatever the cause and timing of that. It's also worth noting that lockdowns, if accompanied by aggressive fiscal income support, are not deflationary; the past 18 months have shown that.

At least as importantly, super-stimulatory interest rates are encouraging people to pile on debt and take risks they may well regret when trouble strikes. Monetary policy is currently exacerbating, rather than smoothing, the business cycle. And to put it in context – we aren't even forecasting the OCR to get above neutral over the next two years. But it needs to get off the floor.

One never has the counterfactual in macroeconomics, and uncertainty is rife, but inaction comes with risks too. It's time to start normalising monetary conditions, even if trouble might lie closer ahead than we hope.

#### Survey Results July 2021

| Net Balance                              | July  | Previous<br>(June) | Retail | Mfg   | Agric | Constrn | Services |
|--|-------|--------------------|--------|-------|-------|---------|----------|
| Business Confidence                      | -3.8  | -0.6               | -12.1  | -9.9  | -45.5 | 21.2    | 1.3      |
| Own Activity Outlook                     | 26.3  | 31.6               | 6.9    | 22.5  | 18.2  | 36.4    | 33.3     |
| Export Intentions                        | 7.6   | 13.4               | 0.0    | 10.0  | 4.8   | 5.6     | 8.0      |
| Investment Intentions                    | 17.4  | 25.5               | 18.9   | 17.1  | 18.2  | 30.3    | 13.7     |
| Cost Expectations                        | 88.2  | 86.2               | 91.1   | 94.4  | 86.4  | 90.9    | 83.8     |
| Capacity Utilisation                     | 19.2  | 23.9               | 17.0   | 17.1  | 0.0   | 40.6    | 19.4     |
| Residential Construction                 | 41.7  | 40.0               |        |       |       | 41.7    |          |
| Commercial Construction                  | 24.0  | 38.5               |        |       |       | 24.0    |          |
| Employment Intentions                    | 21.4  | 19.7               | 15.5   | 22.9  | -9.1  | 28.1    | 25.5     |
| Profit Expectations                      | 0.0   | 5.8                | -17.5  | -12.7 | -13.6 | 9.1     | 11.6     |
| Pricing Intentions                       | 61.3  | 62.8               | 75.4   | 74.6  | 45.5  | 69.7    | 51.9     |
| Ease of Credit Expectations              | -51.0 | -40.2              | -46.4  | -45.7 | -55.0 | -57.6   | -53.2    |
| Inflation Expectations (%)               | 2.70  | 2.41               | 2.80   | 3.07  | 2.94  | 2.48    | 2.51     |
| Activity – vs. same month one year ago   | 33.3  | 42.2               | 28.6   | 38.6  | -4.5  | 36.4    | 38.5     |
| Employment – vs. same month one year ago | 21.2  | 21.6               | 21.1   | 20.6  | 4.5   | 33.3    | 20.9     |

The next release of the ANZ  ${\it Business~Outlook}$  is due on 31 August at 1pm.



-Total

### Charts

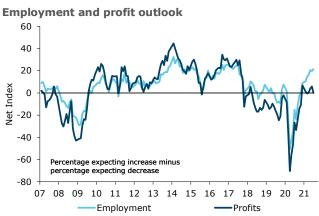


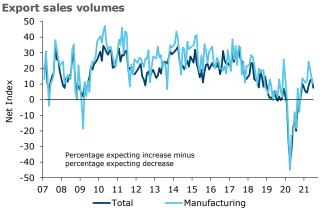
-Manufacturing

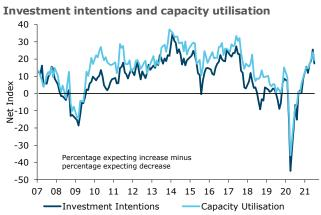


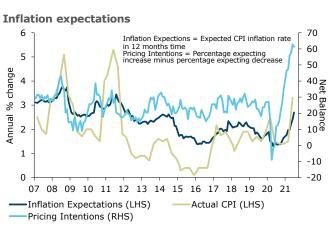


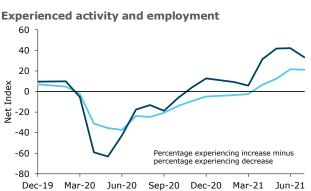












-Employment same month one year prior

Activity outlook same month one year prior

Source: ANZ, Statistics NZ



### Contact us

#### Meet the team

We welcome your questions and feedback. Click here for more information about our team.



Sharon Zollner Chief Economist Follow Sharon on Twitter @sharon\_zollner

Telephone: +64 27 664 3554 Email: sharon.zollner@anz.com General enquiries: research@anz.com

Follow ANZ Research (global)



**David Croy** Senior Strategist

Market developments, interest rates, FX, unconventional monetary policy, liaison with market participants.

Telephone: +64 4 576 1022 Email: david.croy@anz.com



Susan Kilsby Agricultural Economist

Primary industry developments and outlook, structural change and regulation, liaison with industry.

Telephone: +64 21 633 469 Email: susan.kilsby@anz.com



**Liz Kendall (maternity leave)** Senior Economist

Research co-ordinator, publication strategy, property market analysis, monetary and prudential policy.

Telephone: +64 27 240 9969 Email: elizabeth.kendall@anz.com



Miles Workman Senior Economist

Macroeconomic forecast coordinator, fiscal policy, economic risk assessment and credit developments.

Telephone: +64 21 661 792 Email: miles.workman@anz.com



**Finn Robinson** Economist

Macroeconomic forecasting, economic developments, labour market dynamics, inflation and monetary policy.

Telephone: +64 21 629 553 Email: finn.robinson@anz.com



**Kyle Uerata** Economic Statistician

Economic statistics, ANZ proprietary data (including ANZ Business Outlook), data capability and infrastructure.

Telephone: +64 21 633 894 Email: kyle.uerata@anz.com



**Natalie Denne** PA / Desktop Publisher

Business management, general enquiries, mailing lists, publications, chief economist's diary.

Telephone: +64 21 253 6808 Email: natalie.denne@anz.com



# Important notice

Last updated: 9 April 2021

This document is intended for ANZ's Institutional, Markets and Private Banking clients. It should not be forwarded, copied or distributed. The opinions and research contained in this document are (a) not personal advice nor financial advice about any product or service; (b) provided for information only; and (c) intended to be general in nature and does not take into account your financial situation or goals.

This document may be restricted by law in certain jurisdictions. Persons who receive this document must inform themselves about and observe all relevant restrictions.

**Disclaimer for all jurisdictions:** This document is prepared and distributed in your country/region by either: Australia and New Zealand Banking Group Limited (ABN11 005 357 522) (**ANZ**); or its relevant subsidiary or branch (each, an **Affiliate**), as appropriate or as set out below.

This document is distributed on the basis that it is only for the information of the specified recipient or permitted user of the relevant website (**recipients**).

This document is solely for informational purposes and nothing contained within is intended to be an invitation, solicitation or offer by ANZ to sell, or buy, receive or provide any product or service, or to participate in a particular trading strategy.

Distribution of this document to you is only as may be permissible by the laws of your jurisdiction, and is not directed to or intended for distribution or use by recipients resident or located in jurisdictions where its use or distribution would be contrary to those laws or regulations, or in jurisdictions where ANZ would be subject to additional licensing or registration requirements. Further, the products and services mentioned in this document may not be available in all countries.

ANZ in no way provides any financial, legal, taxation or investment advice to you in connection with any product or service discussed in this document. Before making any investment decision, recipients should seek independent financial, legal, tax and other relevant advice having regard to their particular circumstances.

Whilst care has been taken in the preparation of this document and the information contained within is believed to be accurate, ANZ does not represent or warrant the accuracy or completeness of the information Further, ANZ does not accept any responsibility to inform you of any matter that subsequently comes to its notice, which may affect the accuracy of the information in this document.

Preparation of this document and the opinions expressed in it may involve material elements of subjective judgement and analysis. Unless specifically stated otherwise: they are current on the date of this document and are subject to change without notice; and, all price information is indicative only. Any opinions expressed in this document are subject to change at any time without notice.

ANZ does not guarantee the performance of any product mentioned in this document. All investments entail a risk and may result in both profits and losses. Past performance is not necessarily an indicator of future performance. The products and services described in this document may not be suitable for all investors, and transacting in these products or services may be considered risky.

ANZ expressly disclaims any responsibility and shall not be liable for any loss, damage, claim, liability, proceedings, cost or expense (Liability) arising directly or indirectly and whether in tort (including negligence), contract, equity or otherwise out of or in connection with this document to the extent permissible under relevant law. Please note, the contents of this document have not been reviewed by any regulatory body or authority in any jurisdiction.

ANZ and its Affiliates may have an interest in the subject matter of this document. They may receive fees from customers for dealing in the products or services described in this document, and their staff and introducers of business may share in such fees or remuneration that may be influenced by total sales, at all times received and/or apportioned in accordance with local regulatory requirements. Further, they or their customers may have or have had interests or long or short positions in the products or services described in this document, and may at any time make purchases and/or sales in them as principal or agent, as well as act (or have acted) as a market maker in such products. This document is published in accordance with ANZ's policies on conflicts of interest and ANZ maintains appropriate information barriers to control the flow of information between businesses within it and its Affiliates.

Your ANZ point of contact can assist with any questions about this document including for further information on these disclosures of interest.

**Country/region specific information:** Unless stated otherwise, this document is distributed by Australia and New Zealand Banking Group Limited (ANZ).

**Australia.** ANZ holds an Australian Financial Services licence no. 234527. For a copy of ANZ's Financial Services Guide please or request from your ANZ point of contact.

**Brazil, Brunei, India, Japan, Kuwait, Malaysia, Switzerland, Taiwan.** This document is distributed in each of these jurisdictions by ANZ on a cross-border basis.

**Cambodia.** The information contained in this document is confidential and is provided solely for your use upon your request. This does not constitute or form part of an offer or solicitation of any offer to engage services, nor should it or any part of it form the basis of, or be relied in any connection with, any contract or commitment whatsoever. ANZ does not have a licence to undertake banking operations or securities business or similar business, in Cambodia. By requesting financial services from ANZ, you agree, represent and warrant that you are engaging our services wholly outside of Cambodia and subject to the laws of the contract governing the terms of our engagement.

**European Economic Area (EEA):** *United Kingdom.* ANZ is authorised in the United Kingdom by the Prudential Regulation Authority (**PRA**) and is subject to regulation by the Financial Conduct Authority (**FCA**) and limited regulation by the PRA. Details about the extent of our regulation by the PRA are available from us on request. This document is distributed in the United Kingdom by Australia and New Zealand Banking Group Limited ANZ solely for the information of persons who would come within the FCA definition of "eligible counterparty" or "professional client". It is not intended for and must not be distributed to any person who would come within the FCA definition of "retail client". Nothing here excludes or restricts any duty or liability to a customer which ANZ may have under the UK Financial Services and Markets Act 2000 or under the regulatory system as defined in the Rules of the Prudential Regulation Authority (**PRA**) and the FCA. ANZ is authorised in the United Kingdom by the PRA and is subject to regulation by the FCA and limited regulation by the PRA. Details about the extent of our regulation by the PRA are available from us on request.

**Fiji.** For Fiji regulatory purposes, this document and any views and recommendations are not to be deemed as investment advice. Fiji investors must seek licensed professional advice should they wish to make any investment in relation to this document.

**Hong Kong.** This publication is issued or distributed in Hong Kong by the Hong Kong branch of ANZ, which is registered at the Hong Kong Monetary Authority to conduct Type 1 (dealing in securities), Type 4 (advising on securities) and Type 6 (advising on corporate finance) regulated activities. The contents of this publication have not been reviewed by any regulatory authority in Hong Kong.

**India.** If this document is received in India, only you (the specified recipient) may print it provided that before doing so, you specify on it your name and place of printing.



# Important notice

**Myanmar.** This publication is intended to be general and part of ANZ's customer service and marketing activities when implementing its functions as a licensed bank. This publication is not Securities Investment Advice (as that term is defined in the Myanmar Securities Transaction Law 2013).

**New Zealand.** This material is for information purposes only and is not financial advice about any product or service. We recommend seeking financial advice about your financial situation and goals before acquiring or disposing of (or not acquiring or disposing of) a financial product.

**Oman.** ANZ neither has a registered business presence nor a representative office in Oman and does not undertake banking business or provide financial services in Oman. Consequently ANZ is not regulated by either the Central Bank of Oman or Oman's Capital Market Authority. The information contained in this document is for discussion purposes only and neither constitutes an offer of securities in Oman as contemplated by the Commercial Companies Law of Oman (Royal Decree 4/74) or the Capital Market Law of Oman (Royal Decree 80/98), nor does it constitute an offer to sell, or the solicitation of any offer to buy non-Omani securities in Oman as contemplated by Article 139 of the Executive Regulations to the Capital Market Law (issued vide CMA Decision 1/2009). ANZ does not solicit business in Oman and the only circumstances in which ANZ sends information or material describing financial products or financial services to recipients in Oman, is where such information or material has been requested from ANZ and the recipient understands, acknowledges and agrees that this document has not been approved by the CBO, the CMA or any other regulatory body or authority in Oman. ANZ does not market, offer, sell or distribute any financial or investment products or services in Oman and no subscription to any securities, products or financial services may or will be consummated within Oman. Nothing contained in this document is intended to constitute Omani investment, legal, tax, accounting or other professional advice.

People's Republic of China (PRC). This document may be distributed by either ANZ or Australia and New Zealand Bank (China) Company Limited (ANZ China). Recipients must comply with all applicable laws and regulations of PRC, including any prohibitions on speculative transactions and CNY/CNH arbitrage trading. If this document is distributed by ANZ or an Affiliate (other than ANZ China), the following statement and the text below is applicable: No action has been taken by ANZ or any affiliate which would permit a public offering of any products or services of such an entity or distribution or re-distribution of this document in the PRC. Accordingly, the products and services of such entities are not being offered or sold within the PRC by means of this document or any other document. This document may not be distributed, re-distributed or published in the PRC, except under circumstances that will result in compliance with any applicable laws and regulations. If and when the material accompanying this document relates to the products and/or services of ANZ China, the following statement and the text below is applicable: This document is distributed by ANZ China in the Mainland of the PRC.

Qatar. This document has not been, and will not be:

- lodged or registered with, or reviewed or approved by, the Qatar Central Bank (QCB), the Qatar Financial Centre (QFC) Authority, QFC Regulatory Authority or any other authority in the State of Qatar (Qatar); or
- · authorised or licensed for distribution in Qatar,

and the information contained in this document does not, and is not intended to, constitute a public offer or other invitation in respect of securities in Qatar or the QFC. The financial products or services described in this document have not been, and will not be:

- · registered with the QCB, QFC Authority, QFC Regulatory Authority or any other governmental authority in Qatar; or
- authorised or licensed for offering, marketing, issue or sale, directly or indirectly, in Qatar.

Accordingly, the financial products or services described in this document are not being, and will not be, offered, issued or sold in Qatar, and this document is not being, and will not be, distributed in Qatar. The offering, marketing, issue and sale of the financial products or services described in this document and distribution of this document is being made in, and is subject to the laws, regulations and rules of, jurisdictions outside of Qatar and the QFC. Recipients of this document must abide by this restriction and not distribute this document in breach of this restriction. This document is being sent/issued to a limited number of institutional and/or sophisticated investors (i) upon their request and confirmation that they understand the statements above; and (ii) on the condition that it will not be provided to any person other than the original recipient, and is not for general circulation and may not be reproduced or used for any other purpose.

**Singapore.** This document is distributed in Singapore by the Singapore branch of ANZ solely for the information of "accredited investors", "expert investors" or (as the case may be) "institutional investors" (each term as defined in the Securities and Futures Act Cap. 289 of Singapore). ANZ is licensed in Singapore under the Banking Act Cap. 19 of Singapore and is exempted from holding a financial adviser's licence under Section 23(1)(a) of the Financial Advisers Act Cap. 100 of Singapore.

**United Arab Emirates (UAE).** This document is distributed in the UAE or the Dubai International Financial Centre (**DIFC**) (as applicable) by ANZ. This document does not, and is not intended to constitute: (a) an offer of securities anywhere in the UAE; (b) the carrying on or engagement in banking, financial and/or investment consultation business in the UAE under the rules and regulations made by the Central Bank of the UAE, the Emirates Securities and Commodities Authority or the UAE Ministry of Economy; (c) an offer of securities within the meaning of the Dubai International Financial Centre Markets Law (DIFCML) No. 12 of 2004; and (d) a financial promotion, as defined under the DIFCML No. 1 of 200. ANZ DIFC Branch is regulated by the Dubai Financial Services Authority (**DFSA**) ANZ DIFC Branch is regulated by the Dubai Financial Services Authority (**DFSA**). The financial products or services described in this document are only available to persons who qualify as "Professional Clients" or "Market Counterparty" in accordance with the provisions of the DFSA rules.

**United States.** Except where this is a FX- related document, this document is distributed in the United States by ANZ Securities, Inc. (**ANZ SI**) which is a member of the Financial Regulatory Authority (**FINRA**) (www.finra.org) and registered with the SEC. ANZSI's address is 277 Park Avenue, 31st Floor, New York, NY 10172, USA (Tel: +1 212 801 9160 Fax: +1 212 801 9163). ANZSI accepts responsibility for its content. Information on any securities referred to in this document may be obtained from ANZSI upon request. This document or material is intended for institutional use only – not retail. If you are an institutional customer wishing to effect transactions in any securities referred to in this document you must contact ANZSI, not its affiliates. ANZSI is authorised as a broker-dealer only for institutional customers, not for US Persons (as "US person" is defined in Regulation S under the US Securities Act of 1933, as amended) who are individuals. If you have registered to use this website or have otherwise received this document and are a US Person who is an individual: to avoid loss, you should cease to use this website by unsubscribing or should notify the sender and you should not act on the contents of this document in any way. Non-U.S. analysts: Non-U.S. analysts may not be associated persons of ANZSI and therefore may not be subject to FINRA Rule 2242 restrictions on communications with the subject company, public appearances and trading securities held by the analysts. Where this is an FX-related document, it is distributed in the United States by ANZ's New York Branch, which is also located at 277 Park Avenue, 31st Floor, New York, NY 10172, USA (Tel: +1 212 801 916 0 Fax: +1 212 801 9163).

Vietnam. This document is distributed in Vietnam by ANZ or ANZ Bank (Vietnam) Limited, a subsidiary of ANZ.

This document has been prepared by ANZ Bank New Zealand Limited, Level 26, 23-29 Albert Street, Auckland 1010, New Zealand, Ph 64 9 357 4094, e-mail nzeconomics@anz.com, http://www.anz.co.nz