# ANZ New Zealand Business Outlook

31 May 2022



This is not personal advice nor financial advice about any product or service. It does not take into account your financial situation or goals. Please refer to the Important Notice.



Sharon Zollner for more details.

See page 8.

The next release of the ANZ Business Outlook is due on 30 June at 1pm.

If you would like to be a part of our survey, please click here.

Confused by acronyms or jargon? See a glossary here.

# **Slipping**

#### Key points

- Business confidence fell 14 points in May to -55.6, while own activity fell 13 points to -4.7.
- Activity indicators were mixed, with small falls dominating. Residential construction intentions continue to dive.
- Inflation pressures remain intense, but with signs of topping out.

Figure 1. ANZ Business Confidence Index and ANZ Own Activity Index



Source: Macrobond, ANZ Research

Table 1: Results versus last month

Net Balance	May	Apr	Comment
Business Confidence	-55.6	-42.0	Lowest read since COVID first hit.
Own Activity Outlook	-4.7	8.0	That bounce didn't last long.
Export Intentions	-1.6	9.5	First negative read since October 2020.
Investment Intentions	8.6	3.1	A welcome lift but still fairly subdued.
Cost Expectations	95.5	95.5	No easing evident here.
Capacity Utilisation	4.9	7.4	Good GDP indicator – peaked in June 2021 and continues to slip.
Residential Construction	-50.0	-36.8	Four-month plummet suggests a sharp slowdown in building activity is coming.
Commercial Construction	0.0	26.1	Hanging in there.
Employment Intentions	6.1	9.4	Slowly slipping.
Profit Expectations	-31.3	-30.0	Still languishing.
Pricing Intentions	71.0	76.7	Looks like it peaked in March.
Ease of Credit	-60.6	-60.1	Little changed at still-low levels
Inflation Expectations	6.18%	5.92%	The rise is slowing at least.
Activity – vs. same month one year ago	6.4	6.0	No clear trend.
Employment – vs. same month one year ago	6.9	6.8	Fairly flat.

The key themes of the May survey were:

- Inflation and cost pressures remain intense, but may be showing signs of topping out.
- Firms are worried about the economic outlook, but employment and investment intentions are holding up relatively well;
- The outlook for residential construction is deteriorating rapidly.

The chart below shows the average of two forward-looking ANZBO indicators for construction: residential construction intentions, and expected own activity for the construction sector. The average has a slightly stronger correlation with consents than either measure alone. The two series generally move closely together, but the latter has not fallen as sharply in recent months. At -15.4 it's certainly well off its peak, but it's not sending such dire signals as expected residential construction is, at -50. Note the fall in early 2020 was due to lockdown, and a repeat of that V-shaped recovery is therefore unlikely. The data suggests the issuance of consents (and ultimately, building activity) is about to fall sharply. What is unclear, however, is how much of the fall is due to weaker demand, and how much is shortages of building supplies.

80 Annua 50 expecting increase 60 %, 30 40 3-mth moving 20 10 0 10 -20 -30 % -40 averag -50 -60 -80 70 04 06 80 10 12 14 16 18 Average of resi construction intentions & construction own activity, adv. 3m, LHS -Dwelling consents, RHS

Figure 2. ANZBO residential construction intentions and consents

Source: Stats NZ, Macrobond, ANZ Research

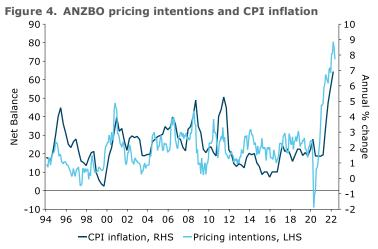
Economy-wide inflation pressures remain intense. One-year-ahead inflation expectations lifted again, and at 6.2% are far too high. The rate of increase has eased (figure 3), but the RBNZ needs to see inflation expectations fall.



Figure 3. ANZBO inflation expectations: level and change

Source: ANZ Research

Pricing intentions are actually the better leading indicator for inflation. The net proportion of firms intending to raise their prices in the next three months remains sky high, but it has dropped both this month and last, down from a March peak of 80.5% to 71% (and it dropped more definitively in the late-May sample, to 63%). Overall the data are consistent with CPI inflation peaking soon (figure 4).



Source: Stats NZ, Macrobond, ANZ Research

The new questions that ask respondents for numerical estimates of the change in their costs and prices in three months' time reinforce the impression that the worst may be past in terms of the rate of price increases.

Figures 5 and 6 show cost expectations and pricing intentions by sector. Compared to April, both cost expectations and pricing intentions fell for every sector except construction (which on both measures is still lower than it was in March). In the survey overall, cost expectations eased from 7.6% to 6.9%, while pricing intentions eased from 5.7% to 4.9%.



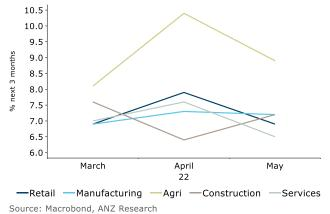
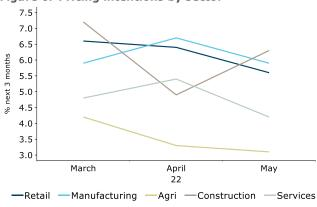


Figure 6. Pricing intentions by sector



Source: Macrobond, ANZ Research

The outlook for wage growth is very important, given the RBNZ sharply revised up its forecasts for wage inflation in last week's Monetary Policy Statement. This month, both actual and expected wage growth is again highest for agriculture, but the sector actually accounts for a very small share of employment in the economy, so its impact on average wages tends to be limited. Actual wage settlements reported by firms are generally trending up (figure 7), but expected wage growth in the next 12 months by sector (figure 8) is a mixed bag.

Figure 7. Wage growth by sector: last 12 months

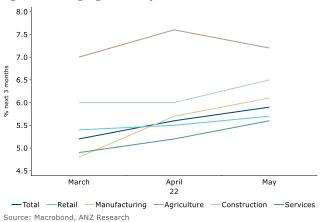
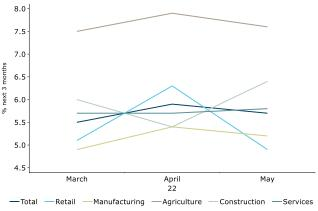


Figure 8. Wage growth by sector: next 12 months



Source: Macrobond, ANZ Research

The data above is of course far too new to know if it has any predictive properties, with a mighty 3 data points, so it should be interpreted with appropriate caution. That said, it's interesting that both the retail and manufacturing sectors are anticipating lower wage settlements in the next 12 months compared to the last 12 months (almost 1%pt lower). Only the agricultural sector is expecting higher wage settlements (0.4%pt higher).

Our usual heatmap of indicators by sector shows the cooling in both costs and pricing intentions in the monthly changes, which the RBNZ will be pleased to see. However, the levels remain extreme.

#### Other points of interest:

- The sharpest cooling in activity indicators this month was in the manufacturing, services and construction sectors. Retail and agriculture were more mixed.
- By indicator, investment intentions and capacity utilisation bucked the trend this month, lifting outside of the services sector.
- In levels terms, expected profitability, ease of credit, overall business confidence and exports are the weakest points in the survey. Employment intentions, and to a lesser extent investment intentions, are holding up.

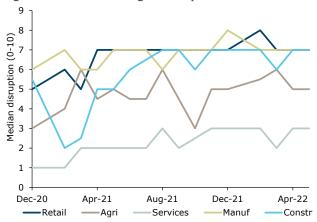
Table 2. Heatmap			Levels			Monthly changes					
	Retail	Mfg	Agric	Constrn	Serv	Reta	ail	Mfg	Agric	Constrn	Serv
Business Confidence	-50.0	-58.2	-82.4	-76.9	-49.6	-6	2	-25.4	-11.0	-28.9	-8.2
Own activity outlook	-10.2	3.0	11.8	-15.4	-6.6	1.8	3	-6.5	-7.2	-39.4	-16.7
Activity vs. same month one year ago	-24.5	26.9	-5.9	19.2	6.7	-8.	5	3.5	17.9	7.2	-2.8
Exports	-13.8	12.1	-6.7	-33.3	-2.8	-7.	7	-10.5	-16.7	-24.2	-11.4
Investment	14.6	19.7	-5.9	3.8	3.0	12.	6	16.5	3.6	8.0	-2.8
Capacity Utilisation	0.0	12.3	11.8	16.0	0.0	2.2	2	2.8	6.8	7.7	-9.3
Residential Construction				-50.0						-13.2	
Commercial Construction				0.0						-26.1	
Employment	0.0	9.0	17.6	7.7	5.2	-2.0	0	-3.5	12.8	-8.3	-4.2
Employment vs. same month one year ago	6.1	10.6	12.5	15.4	3.0	12.	2	-8.2	7.7	15.4	-3.7
Profits	-26.5	-26.9	-41.2	-26.9	-35.0	17.	5	-0.3	-7.9	-2.9	-8.4
Ease of Credit	-49.0	-67.2	-88.2	-50.0	-59.9	19.	0	-7.8	-7.2	-6.0	-2.0
Costs	97.9	95.5	100.0	92.3	94.6	0.0		3.3	0.0	-3.7	-1.0
Pricing Intentions	83.0	77.6	29.4	92.0	65.1	-0.:		-6.8	-12.7	4.0	-8.2

Note: Shades of orange indicate high, and shades of blue, low, becoming more intense at the extremes. The colour coding is based on standardised values that take into account the historical average and variation in each series. For example, a series may be low compared to others but if that's not unusual, it may not be in blue. The history of the activity and employment versus a year ago is unfortunately too short for historical comparisons to be particularly meaningful but the data is included for completeness.

Finally, international freight disruption remains a large problem both inward and outward. Figures 9 and 10 show that the services sector, which was initially sheltered from freight issues, is now finding it much more problematic. The median response from this sector is now 6 on a scale of 0 (none) to 10 (extreme), versus 2 when the question was first asked in late 2020.

Figure 10. Inward freight disruption

Figure 9. Outward freight disruption





Dec-20 Apr-21 Aug-21 Dec-21 Apr-22

Retail Agri Services Manuf Constr

Source: ANZ Research

#### Our take

There was good news and bad news in the May ANZ Business Outlook survey. The RBNZ will be pleased to see more early signs of cost and inflation pressures starting to top out, and suggestions of a weakening outlook for the highly stretched construction sector. On the other hand, margins are clearly very squeezed, and firms are increasingly worried about the economic outlook, as interest rates continue their relentless climb and the housing market screeches to a halt.

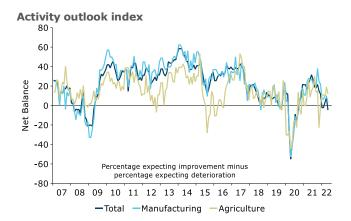
The RBNZ has a very big job to do tackling inflation, and it seems likely that the OCR needs to go much higher yet. However, they are getting traction, and we expect rate hikes will revert to a more standard 25bp pace from August onwards as the balancing act between medium-term inflation risks and near-term growth risks becomes more nuanced than it is currently.

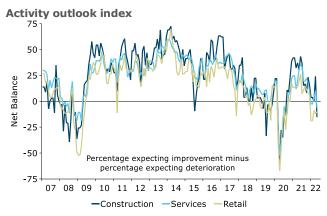
## Survey Results May 2022

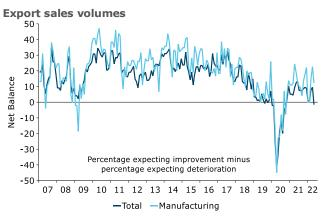
Net Balance	May	Previous (April)	Retail	Mfg	Agric	Constrn	Services
Business Confidence	-55.6	-42.0	-50.0	-58.2	-82.4	-76.9	-49.6
Own Activity Outlook	-4.7	8.0	-10.2	3.0	11.8	-15.4	-6.6
Export Intentions	-1.6	9.5	-13.8	12.1	-6.7	-33.3	-2.8
Investment Intentions	8.6	3.1	14.6	19.7	-5.9	3.8	3.0
Cost Expectations	95.5	95.5	97.9	95.5	100.0	92.3	94.6
Capacity Utilisation	4.9	7.4	0.0	12.3	11.8	16.0	0.0
Residential Construction	-50.0	-36.8				-50.0	
Commercial Construction	0.0	26.1				0.0	
Employment Intentions	6.1	9.4	0.0	9.0	17.6	7.7	5.2
Profit Expectations	-31.3	-30.0	-26.5	-26.9	-41.2	-26.9	-35.0
Pricing Intentions	71.0	76.7	83.0	77.6	29.4	92.0	65.1
Ease of Credit Expectations	-60.6	-60.1	-49.0	-67.2	-88.2	-50.0	-59.9
Inflation Expectations (%)	6.18%	5.92%	6.21	6.44	7.11	6.31	5.91
Activity – same month one year ago	6.4	6.0	-24.5	26.9	-5.9	19.2	6.7
Employment – same month one year ago	6.9	6.8	6.1	10.6	12.5	15.4	3.0
Price Expectations – 3 months from now (%)	4.9	5.7	5.6	5.9	3.1	6.3	4.2
Cost Expectations – 3 months from now (%)	6.9	7.6	6.9	7.2	8.9	7.2	6.5
Wages/Salaries – next 12 months (%)	5.7	5.9	4.9	5.2	7.6	6.4	5.8
Wages/Salaries – same month a year ago (%)	5.9	5.6	5.7	6.1	7.2	6.5	5.6



## Charts





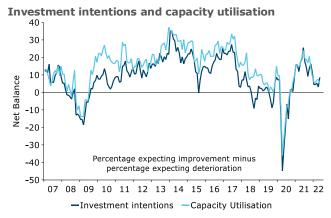


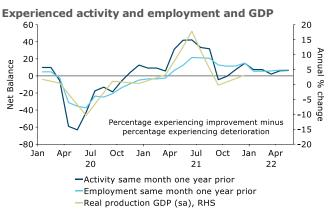


Source: ANZ, Statistics NZ, Macrobond











## Contact us

#### Meet the team

We welcome your questions and feedback. Click here for more information about our team.



Sharon Zollner Chief Economist Follow Sharon on Twitter @sharon\_zollner

Telephone: +64 9 357 4094 Email: sharon.zollner@anz.com General enquiries: research@anz.com Follow ANZ Research @ANZ Research (global)



**David Croy** Senior Strategist

Market developments, interest rates, FX, unconventional monetary policy, liaison with market participants.

Telephone: +64 4 576 1022 Email: david.croy@anz.com



**Susan Kilsby** Agricultural Economist

Primary industry developments and outlook, structural change and regulation, liaison with industry.

Telephone: +64 21 633 469 Email: susan.kilsby@anz.com



**Miles Workman** Senior Economist

Macroeconomic forecast coordinator, fiscal policy, economic risk assessment and credit developments.

Telephone: +64 21 661 792 Email: miles.workman@anz.com



**Finn Robinson** Economist

Macroeconomic forecasting, economic developments, labour market dynamics, inflation and monetary policy.

Telephone: +64 21 629 553 Email: finn.robinson@anz.com



**Kyle Uerata**Economic Statistician

Economic statistics, ANZ proprietary data (including ANZ Business Outlook), data capability and infrastructure.

Telephone: +64 21 633 894 Email: kyle.uerata@anz.com



**Natalie Denne**PA / Desktop Publisher

Business management, general enquiries, mailing lists, publications, chief economist's diary.

Telephone: +64 21 253 6808 Email: natalie.denne@anz.com

# Important notice

Last updated: 28 February 2022

This document (which may be in the form of text, image, video or audio) is intended for ANZ's Institutional, Markets and Private Banking clients. It should not be forwarded, copied or distributed. The opinions and research contained in this document are (a) not personal advice nor financial advice about any product or service; (b) provided for information only; and (c) intended to be general in nature and does not take into account your financial situation or goals.

This document may be restricted by law in certain jurisdictions. Persons who receive this document must inform themselves about and observe all relevant restrictions.

**Disclaimer for all jurisdictions:** This document is prepared and distributed in your country/region by either: Australia and New Zealand Banking Group Limited (ABN11 005 357 522) (**ANZ**); or its relevant subsidiary or branch (each, an **Affiliate**), as appropriate or as set out below.

This document is distributed on the basis that it is only for the information of the specified recipient or permitted user of the relevant website (**recipients**).

This document is solely for informational purposes and nothing contained within is intended to be an invitation, solicitation or offer by ANZ to sell, or buy, receive or provide any product or service, or to participate in a particular trading strategy.

Distribution of this document to you is only as may be permissible by the laws of your jurisdiction, and is not directed to or intended for distribution or use by recipients resident or located in jurisdictions where its use or distribution would be contrary to those laws or regulations, or in jurisdictions where ANZ would be subject to additional licensing or registration requirements. Further, the products and services mentioned in this document may not be available in all countries.

ANZ in no way provides any financial, legal, taxation or investment advice to you in connection with any product or service discussed in this document. Before making any investment decision, recipients should seek independent financial, legal, tax and other relevant advice having regard to their particular circumstances.

Whilst care has been taken in the preparation of this document and the information contained within is believed to be accurate, ANZ does not represent or warrant the accuracy or completeness of the information Further, ANZ does not accept any responsibility to inform you of any matter that subsequently comes to its notice, which may affect the accuracy of the information in this document.

Preparation of this document and the opinions expressed in it may involve material elements of subjective judgement and analysis. Unless specifically stated otherwise: they are current on the date of this document and are subject to change without notice; and, all price information is indicative only. Any opinions expressed in this document are subject to change at any time without notice.

ANZ does not guarantee the performance of any product mentioned in this document. All investments entail a risk and may result in both profits and losses. Past performance is not necessarily an indicator of future performance. The products and services described in this document may not be suitable for all investors, and transacting in these products or services may be considered risky.

ANZ expressly disclaims any responsibility and shall not be liable for any loss, damage, claim, liability, proceedings, cost or expense (Liability) arising directly or indirectly and whether in tort (including negligence), contract, equity or otherwise out of or in connection with this document to the extent permissible under relevant law. Please note, the contents of this document have not been reviewed by any regulatory body or authority in any jurisdiction.

ANZ and its Affiliates may have an interest in the subject matter of this document. They may receive fees from customers for dealing in the products or services described in this document, and their staff and introducers of business may share in such fees or remuneration that may be influenced by total sales, at all times received and/or apportioned in accordance with local regulatory requirements. Further, they or their customers may have or have had interests or long or short positions in the products or services described in this document, and may at any time make purchases and/or sales in them as principal or agent, as well as act (or have acted) as a market maker in such products. This document is published in accordance with ANZ's policies on conflicts of interest and ANZ maintains appropriate information barriers to control the flow of information between businesses within it and its Affiliates.

Your ANZ point of contact can assist with any questions about this document including for further information on these disclosures of interest.

**Country/region specific information:** Unless stated otherwise, this document is distributed by Australia and New Zealand Banking Group Limited (ANZ).

**Australia.** ANZ holds an Australian Financial Services licence no. 234527. For a copy of ANZ's Financial Services Guide please click here or request from your ANZ point of contact.

Brazil. This document is distributed on a cross border basis and only following request by the recipient.

**Brunei, India, Japan, Kuwait, Malaysia, Switzerland, Taiwan.** This document is distributed in each of these jurisdictions by ANZ on a cross-border basis.

**Cambodia.** The information contained in this document is confidential and is provided solely for your use upon your request. This does not constitute or form part of an offer or solicitation of any offer to engage services, nor should it or any part of it form the basis of, or be relied in any connection with, any contract or commitment whatsoever. ANZ does not have a licence to undertake banking operations or securities business or similar business, in Cambodia. By requesting financial services from ANZ, you agree, represent and warrant that you are engaging our services wholly outside of Cambodia and subject to the laws of the contract governing the terms of our engagement.

**Chile.** You understand and agree that ANZ Banking Group Limited is not regulated by Chilean Authorities and that the provision of this document is not subject to any Chilean supervision and is not guaranteed by any regulatory or governmental agency in Chile. **Fiji.** For Fiji regulatory purposes, this document and any views and recommendations are not to be deemed as investment advice. Fiji investors must seek licensed professional advice should they wish to make any investment in relation to this document.

Hong Kong. This document is issued or distributed in Hong Kong by the Hong Kong branch of ANZ, which is registered at the Hong Kong Monetary Authority to conduct Type 1 (dealing in securities), Type 4 (advising on securities) and Type 6 (advising on corporate finance) regulated activities. The contents of this document have not been reviewed by any regulatory authority in Hong Kong.

India. If this document is received in India, only you (the specified recipient) may print it provided that before doing so, you specify on it your name and place of printing.

Macau. Click here to read the disclaimer for all jurisdictions in Mandarin. 澳门. 点击此处阅读所有司法管辖区的免责声明的中文版。

**Myanmar.** This document is intended to be general and part of ANZ's customer service and marketing activities when implementing its functions as a licensed bank. This document is not Securities Investment Advice (as that term is defined in the Myanmar Securities Transaction Law 2013).

**New Zealand.** This material is for information purposes only and is not financial advice about any product or service. We recommend seeking financial advice about your financial situation and goals before acquiring or disposing of (or not acquiring or disposing of) a financial product.

## Important notice

**Oman.** ANZ neither has a registered business presence nor a representative office in Oman and does not undertake banking business or provide financial services in Oman. Consequently ANZ is not regulated by either the Central Bank of Oman or Oman's Capital Market Authority. The information contained in this document is for discussion purposes only and neither constitutes an offer of securities in Oman as contemplated by the Commercial Companies Law of Oman (Royal Decree 4/74) or the Capital Market Law of Oman (Royal Decree 80/98), nor does it constitute an offer to sell, or the solicitation of any offer to buy non-Omani securities in Oman as contemplated by Article 139 of the Executive Regulations to the Capital Market Law (issued vide CMA Decision 1/2009). ANZ does not solicit business in Oman and the only circumstances in which ANZ sends information or material describing financial products or financial services to recipients in Oman, is where such information or material has been requested from ANZ and the recipient understands, acknowledges and agrees that this document has not been approved by the CBO, the CMA or any other regulatory body or authority in Oman. ANZ does not market, offer, sell or distribute any financial or investment products or services in Oman and no subscription to any securities, products or financial services may or will be consummated within Oman. Nothing contained in this document is intended to constitute Omani investment, legal, tax, accounting or other professional advice.

People's Republic of China (PRC). This document may be distributed by either ANZ or Australia and New Zealand Bank (China) Company Limited (ANZ China). Recipients must comply with all applicable laws and regulations of PRC, including any prohibitions on speculative transactions and CNY/CNH arbitrage trading. If this document is distributed by ANZ or an Affiliate (other than ANZ China), the following statement and the text below is applicable: No action has been taken by ANZ or any affiliate which would permit a public offering of any products or services of such an entity or distribution or re-distribution of this document in the PRC. Accordingly, the products and services of such entities are not being offered or sold within the PRC by means of this document or any other document. This document may not be distributed, re-distributed or published in the PRC, except under circumstances that will result in compliance with any applicable laws and regulations. If and when the material accompanying this document relates to the products and/or services of ANZ China, the following statement and the text below is applicable: This document is distributed by ANZ China in the Mainland of the PRC. Peru. The information contained in this document has not been, and will not be, registered with or approved by the Peruvian Superintendency of the Securities Market (Superintendencia del Mercado de Valores, SMV) or the Lima Stock Exchange (Bolsa de Valores de Lima, BVL) or under the Peruvian Securities Market Law (Legislative Decree 6 861), and will not be subject to Peruvian laws applicable to public offerings in Peru. To the extent this information refers to any securities or interests, it should be noted the securities or interests may not be offered or sold in Peru, except if (i) such securities or interests were previously registered with the Peruvian Superintendency of the Securities Market, or (ii) such offering is considered a private offering in Peru under the securities laws and regulation of Peru. Qatar. This document has not been, and will not be:

- lodged or registered with, or reviewed or approved by, the Qatar Central Bank (QCB), the Qatar Financial Centre (QFC) Authority, QFC Regulatory Authority or any other authority in the State of Qatar (Qatar); or
- authorised or licensed for distribution in Qatar, and the information contained in this document does not, and is not intended to, constitute a public offer or other invitation in respect of securities in Qatar or the QFC.

The financial products or services described in this document have not been, and will not be:

- · registered with the QCB, QFC Authority, QFC Regulatory Authority or any other governmental authority in Qatar; or
- authorised or licensed for offering, marketing, issue or sale, directly or indirectly, in Qatar.

Accordingly, the financial products or services described in this document are not being, and will not be, offered, issued or sold in Qatar, and this document is not being, and will not be, distributed in Qatar. The offering, marketing, issue and sale of the financial products or services described in this document and distribution of this document is being made in, and is subject to the laws, regulations and rules of, jurisdictions outside of Qatar and the QFC. Recipients of this document must abide by this restriction and not distribute this document in breach of this restriction. This document is being sent/issued to a limited number of institutional and/or sophisticated investors (i) upon their request and confirmation that they understand the statements above; and (ii) on the condition that it will not be provided to any person other than the original recipient, and is not for general circulation and may not be reproduced or used for any other purpose.

Singapore. This document is distributed in Singapore by ANZ solely for the information of "accredited investors", "expert investors" or (as the case may be) "institutional investors" (each term as defined in the Securities and Futures Act Cap. 289 of Singapore). ANZ is licensed in Singapore under the Banking Act Cap. 19 of Singapore and is exempted from holding a financial adviser's licence under Section 23(1)(a) of the Financial Advisers Act Cap. 100 of Singapore. In respect of any matters arising from, or in connection with, the distribution of this document in Singapore, please speak to your usual ANZ contact in Singapore.

United Arab Emirates (UAE). This document is distributed in the UAE or the Dubai International Financial Centre (DIFC) (as applicable) by ANZ. This document does not, and is not intended to constitute: (a) an offer of securities anywhere in the UAE; (b) the carrying on or engagement in banking, financial and/or investment consultation business in the UAE under the rules and regulations made by the Central Bank of the UAE, the Emirates Securities and Commodities Authority or the UAE Ministry of Economy; (c) an offer of securities within the meaning of the Dubai International Financial Centre Markets Law (DIFCML) No. 12 of 2004; and (d) a financial promotion, as defined under the DIFCML No. 1 of 200. ANZ DIFC Branch is regulated by the Dubai Financial Services Authority (DFSA). The financial products or services described in this document are only available to persons who qualify as "Professional Clients" or "Market Counterparty" in accordance with the provisions of the DFSA rules.

United Kingdom. This document is distributed in the United Kingdom by Australia and New Zealand Banking Group Limited (ANZ) solely for the information of persons who would come within the Financial Conduct Authority (FCA) definition of "eligible counterparty" or "professional client". It is not intended for and must not be distributed to any person who would come within the FCA definition of "retail client". Nothing here excludes or restricts any duty or liability to a customer which ANZ may have under the UK Financial Services and Markets Act 2000 or under the regulatory system as defined in the Rules of the Prudential Regulation Authority (PRA) and the FCA. ANZ considers this document to constitute an Acceptable Minor Non-Monetary Benefits (AMNMB) under the relevant inducement rules of the FCA. ANZ is authorised in the United Kingdom by the PRA are available from us on request.

**United States.** Except where this is a FX-related document, this document is distributed in the United States by ANZ Securities, Inc. (**ANZ SI**) which is a member of the Financial Regulatory Authority (**FINRA**) (www.finra.org) and registered with the SEC. ANZSI's address is 277 Park Avenue, 31st Floor, New York, NY 10172, USA (Tel: +1 212 801 9160 Fax: +1 212 801 9163). ANZSI accepts responsibility for its content. Information on any securities referred to in this document may be obtained from ANZSI upon request. This document or material is intended for institutional use only – not retail. If you are an institutional customer wishing to effect transactions in any securities referred to in this document you must contact ANZSI, not its affiliates. ANZSI is authorised as a broker-dealer only for institutional customers, not for US Persons (as "US person" is defined in Regulation S under the US Securities Act of 1933, as amended) who are individuals. If you have registered to use our website or have otherwise received this document and are a US Person who is an individual: to avoid loss, you should cease to use our website by unsubscribing or should notify the sender and you should not act on the contents of this document in any way. Non-U.S. analysts may not be associated persons of ANZSI and therefore may not be subject to FINRA Rule 2242 restrictions on communications with the subject company, public appearances and trading securities held by the analysts. Where this is a FX-related document, it is distributed in the United States by ANZ's New York Branch, which is also located at 277 Park Avenue, 31st Floor, New York, NY 10172, USA (Tel: +1 212 801 916 0 Fax: +1 212 801 9163).

Vietnam. This document is distributed in Vietnam by ANZ or ANZ Bank (Vietnam) Limited, a subsidiary of ANZ.

This document has been prepared by ANZ Bank New Zealand Limited, Level 26, 23-29 Albert Street, Auckland 1010, New Zealand, Ph 64-9-357 4094, e-mail nzeconomics@anz.com, http://www.anz.co.nz