New Zealand Weekly Data Wrap

12 August 2022

ANZ 😯

This is not personal advice nor financial advice about any product or service. It does not take into account your financial situation or goals. Please refer to the Important Notice.

Contact us See page 5.

Forecast updates

Recent ANZ NZ Forecast Updates can be found here.

- NZ Quarterly Economic Outlook: on the edge
- NZ Property Focus: hardening headwinds and soft landings
- NZ Forecast Update: farmgate milk price forecasts revised down

Our other recent publications are on page 2.

What's the view?

- GDP constrained by supply more than demand
- Labour market extremely tight, and very inflationary
- Inflation way above target, but likely peaked in Q2
- Aggressive OCR hikes towards 4.0% in November 2022 needed to contain inflation

Our forecasts are on page 4.

Confused by acronyms or jargon? See a glossary here.

Key risks to our view

Falling consumer and business sentiment derail <u>momentum</u>.

Falling house prices could have a more significant impact on the economy than expected.

Inflation expectations become unanchored, possibly as the labour market remains very tight.



пПЛП

ш

Global inflation pressures don't' decline as anticipated.

What happened this week?

This week we released our latest Quarterly Economic Outlook. Since the last edition, we have seen an intensification of domestic inflation pressures, with non-tradables inflation rising to 6.3% y/y in Q2, and private sector average hourly earnings growth hitting 7.0% in the same period. Consequently, we anticipate the RBNZ will raise the Official Cash Rate by 50bps at each meeting left in 2022 (including next week – see next page). That will take the OCR to 4% by year-end, versus just 0.25% back in early October 2021. These hikes should bring annual CPI inflation back into the RBNZ's 1-3% target range by the end of 2023, but at a considerable cost. We're now anticipating that the domestic economy will shrink by about 1% in 2023 as higher interest rates flow through to outright falls in household consumption, investment, and residential building activity. The return of tourism and education exports should see the broader economy avoid a recession – but only just.

One area where we've already seen significant weakening is the housing market. The July **REINZ property report** showed that national house prices were down 1.4% m/m (ANZ seasonal adjustment), leaving prices 8.1% below their November 2021 peak. And we've now seen prices decline on an annual basis for the first time since 2011 (figure 1). Signs of continued softening are clear, with the number of days it's taking to sell a house increasing to 44, up from 43 previously and above the historical average of 39. In Wellington, median days to sell have increased to 59, versus 30 this time last year.





Source: REINZ, Macrobond, ANZ Research

Net migration data this week showed that in the year to June 2022, New Zealand lost an estimated 11,478 people overseas. While the numbers are still relatively small (given the border didn't fully open until the end of July), it's a big adjustment for an economy which before COVID saw regularly saw annual net migration running at over 50,000. There are good reasons to expect this outflow of people to continue in the near term – in particular, the incredibly strong Australian labour market. In an insight note published this week we looked at what happens to the New Zealand labour market when we see increases in Australian job vacancies. Not surprisingly, this triggers a tightening in the Kiwi labour market as people emigrate to Australia, with unemployment falling, and wages and inflation rising in New Zealand. With Australian unemployment at 3.5% and job vacancies at record highs, that's only going to add to the pressure in New Zealand's labour market.





Recent Publications

ANZ produces a range of in-depth insights.

- NZ Insight: the Australian labour market and the RBNZ
- NZ Property Focus: hardening headwinds and soft landings
- NZ Insight: the low consumer confidence puzzle
- NZ Property Focus: when, not if
- NZ Insight: He Waka Eke Noa recommendations
- Agri Insight: global food crisis to worsen
- NZ Property Focus: better fundamentals mean softer prices
- NZ Budget Review: Big Budget
- NZ Insight: Emissions Reduction Plan
- NZ Insight: new fiscal rules
- NZ Property Focus: regional rollercoaster
- NZ Insight: how widespread is labour market tightness?
- NZ Agri Focus: mixed blessings
- NZ Insight: the RBNZ's inflation expectations headache
- NZ Insight: how is NZ's agri sector impacted by the Russian invasion
- NZ Insight: The Reopening II shifting economic sands
- NZ Agri Focus: heating up
- NZ Insight: Endemic COVID-19 and labour supply
- NZ Insight: The real cost of inflation

Click here for more.



ANZ Proprietary data

Check out our latest releases below.

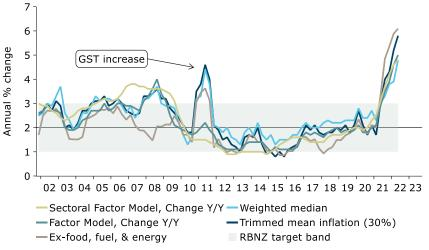
- ANZ Business Outlook
- ANZ-Roy Morgan Consumer Confidence
- ANZ Truckometer
- ANZ Commodity Price Index

What are we watching?

Next week brings the RBNZ's August Monetary Policy Statement (MPS). A 50bp rate hike to 3.0% is widely anticipated (although given upside CPI and wage inflation surprises relative to the May MPS forecast, one can't rule out a 75bp hike).

What will be much more interesting will be the tone of the MPS, and the interest rate projection the RBNZ publishes. The US Fed delivered back-toback 75bp interest hikes at their last two meetings, but global interest rates have fallen significantly. The yield on the US 10-year note, for example, has declined from 3.47% in mid-June to just 2.89% currently. The catalyst has been a weakening growth outlook, prompting markets to price in interest rate cuts from the Fed from as early as the middle of next year. This has inevitably flowed through to New Zealand, with falling wholesale interest rates being reflected in declining mortgage rates in recent weeks. Markets are also pricing interest rate cuts from the middle of next year for New Zealand. That seems very unlikely (barring some unforecastable disaster hitting the economy). Underlying inflation pressures have only continued to increase, with measures of core inflation now ranging between 4.8 and 6.1%, and showing no sign of slowing (figure 2). Wage growth is accelerating, and the labour market remains incredibly tight. In short, domestic inflation pressures are now stronger than the RBNZ anticipated when they last published forecasts in the May MPS. That's just not the kind of environment in which inflation-targeting central banks cut interest rates - even if growth is forecast to slow rapidly.

Figure 2. Core inflation measures



Source: Stats NZ, RBNZ, Macrobond, ANZ Research

Basically, the last thing the Monetary Policy Committee will want to see right now is falling interest rates and any easing in financial conditions. As such, we expect the August MPS to have a notably hawkish tone, both in the choice of wording and OCR track. In July the Committee noted that it "remains broadly comfortable" with the May OCR track (which peaked at 3.95%). But given starting point surprises on inflation and wages since then, combined with falls in domestic mortgage rates, the Committee has little choice but to send a clear message. The battle against surging domestic inflation is far from over and giving up early risks seeing inflation continue to spiral higher. Rapidly rising wages are also a significant source of upside risk to interest rates in New Zealand. With private sector wage growth at 7.0%, that essentially takes quite a bit of the sting out of interest rate hikes. Sounds like great news for households, but for the RBNZ, it means that a given level of the OCR may not be as contractionary as previously thought. All else being equal, that in turn implies a risk that the OCR may need to move higher than 4% to bring down domestic inflation pressures.



Financial markets update

What's coming up

Data (avant

in the months ahead.

Date	Data/event
Mon 15 Aug	Performance
(10:30am)	Services Index – Jul
Wed 17 Aug	GlobalDairyTrade
(early am)	auction
Wed 17 Aug	RBNZ Monetary
(2:00pm)	Policy Statement
Fri 19 Aug	Merchandise Trade –
(10:45am)	Jul
Thu 25 Aug	
(10:45am)	Retail Sales – Q2
Fri 26 Aug	ANZ-RM Consumer
(10:00am)	Confidence – Aug
Wed 31 Aug	Building Permits – Jul
(10:45am)	
Wed 31 Aug	ANZ Business
(1:00pm)	Outlook – Aug
Wed 31 Aug	RBNZ Sectoral
(3:00pm)	Lending – Jul
Fri 2 Sep	Terms of Trade – Q2
(10:45am)	
Mon 5 Sep	Building Work Put in
(10:45am)	Place – Q2
Mon 5 Sep	ANZ Commodity
(1:00pm)	Price Index – Aug
Wed 7 Sep	GlobalDairyTrade
(early am)	auction
Thu 8 Sep	Economic Survey of
(10:45am)	Manufacturing – Q2
Fri 9 Sep	ANZ Truckometer –
(10:00am)	Aug
Fri 9 Sep	Electronic Card
(10:45am)	Transactions – Aug
Mon 12 Sep	Net Migration – Jul
(10:45am)	
Tue 13 Sep	Food Price Index -
(10:45am)	Aug
Tue 13 Sep	Rental Price Index –
(10:45am)	Aug
Wed 14 Sep	Balance of Payments
(10:45am)	– Q2
Thu 15 Sep	GDP – Q2
(10:45am)	291 YZ
Fri 16 Sep	BusinessNZ Manuf
(10:30am)	PMI – Aug
Mon 19 Sep	Performance
(10:30am)	Services Index – Aug
Wed 21 Sep	GlobalDairyTrade
(early am)	auction
Thu 22 Sep	Merchandise Trade -
(10:45am)	Aug
Thu 29 Sep	ANZ Business
(1:00pm)	
(Outlook – Sep
Fri 30 Sep	
	Outlook – Sep

Interest rate markets

Global and local interest rates have risen sharply since the start of August, but remain well shy of June's highs. Market sentiment is finely balanced, split between those fearing stickier inflation (necessitating higher policy rates and calling into question cuts that markets are pricing in over 2023) and those fearing a recession (which, it's assumed, will take care of inflation pressures). For NZ, we side with the former view and believe it is premature to assume cuts will be needed in 2023. That leaves us expecting higher interest rates following next week's RBNZ MPS as markets price in both a higher terminal OCR and an elongated period of tighter policy. Long-end rates continue to move with US rates, which seem to be factoring in more inflation concerns.

FX markets

FX markets continue to trade mainly on global themes, and this week's rally in the NZD/USD was largely thanks to a USD pullback. Next week the focus will likely turn local again into the RBNZ MPS. If we are correct that the RBNZ does strike a hawkish tone, we expect that to benefit the NZD. But as the global slow growth vs inflation debate intensifies, more volatility is likely into next month's US Federal Reserve decision, with markets still split on 50 or 75bp.

Key data summary

RBNZ Inflation Expectations – Q3. 2-year-ahead expectations eased to 3.07% (3.29% prev.). Moving in the right direction – but too high for comfort.

ANZ Truckometer – July. The Light Traffic Index fell 1.7%, despite easing petrol prices. The Heavy Traffic Index fell 0.1% but is under trend, highlighting a tough winter.

Electronic Card Transactions – July. Eased 0.2% m/m.

REINZ House Prices – July. House prices continued to fall in July, with the REINZ house price index down 1.4% m/m. Prices are now down 2.8% compared with this time last year.

Net Migration – June. Remained weak at -896. We expect net migration will remain negative for some time, especially with a strong Australian labour market likely to lure Kiwis across the ditch over the next year.

Performance of Manufacturing Index – July. Rose to 52.7 in July, from an upwardly revised 50.0 in June.

Food Prices – July. Food prices lifted a very strong 2.1% m/m (7.4% y/y), with price rises seen across all food categories monitored by Stats NZ.

Rental Price Index – July. Prices for all rents rose 0.2% m/m, with annual rent inflation at 3.9% (4.0% previously). But, new rents declined 0.7% m/m.

The week ahead

Performance of Services Index - July (Monday 15 August, 10:30am). Has been solidly expansionary in recent months, despite a highly capacityconstrained domestic economy.

GlobalDairyTrade auction (Wednesday 17 August, early am). Dairy prices are expected to fall another 2.5% as lower prices have prevailed for whole milk powder on the futures market and on the new GDT Pulse auction that runs on alternate weeks to the main GDT auction.

RBNZ Monetary Policy Statement – August (Wednesday 17 August, 2:00pm). We expect a 50bp OCR hike to 3.0%. See our Preview.

Overseas Merchandise Trade – July (Friday 19 August, 10:45am). A trade deficit near \$450m is forecast as imports lift and exports stabilise.

Key forecasts and rates



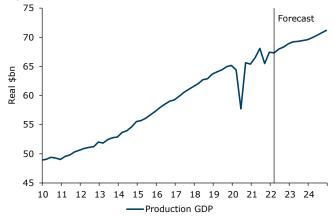
		Actual	Forecast (end month)						
FX rates	Jun-22	Jul-22	Today	Sep-22	Dec-22	Mar-23	Jun-23	Sep-23	Dec-23
NZD/USD	0.621	0.628	0.643	0.630	0.630	0.640	0.650	0.650	0.650
NZD/AUD	0.904	0.900	0.906	0.887	0.875	0.865	0.867	0.867	0.867
NZD/EUR	0.597	0.614	0.623	0.618	0.600	0.598	0.591	0.580	0.575
NZD/JPY	84.7	83.7	85.6	84.4	83.2	83.2	83.2	82.6	81.9
NZD/GBP	0.513	0.516	0.527	0.521	0.512	0.516	0.516	0.512	0.508
NZ\$ TWI	70.5	71.1	72.5	71.0	70.2	70.4	70.7	70.3	69.9
Interest rates	Jun-22	Jul-22	Today	Sep-22	Dec-22	Mar-23	Jun-23	Sep-23	Dec-23
NZ OCR	2.00	2.50	2.50	3.00	4.00	4.00	4.00	4.00	4.00
NZ 90 day bill	2.86	3.14	3.27	3.93	4.10	4.10	4.10	4.10	4.10
NZ 2-yr swap	4.06	3.74	3.93	4.37	4.21	3.99	3.93	3.82	3.76
NZ 10-yr bond	3.86	3.42	3.51	4.25	4.00	4.00	4.00	3.75	3.75

Economic forecasts

	Mar-22	Jun-22	Sep-22	Dec-22	Mar-23	Jun-23	Sep-23	Dec-23	Mar-24
GDP (% qoq)	-0.2	1.0	0.5	0.8	0.5	0.1	0.2	0.2	0.5
GDP (% yoy)	1.2	-0.1	4.4	2.2	2.8	1.9	1.6	1.0	1.0
CPI (% qoq)	1.8	1.7	1.6	0.9	0.7	0.6	0.8	0.4	0.4
СРІ (% уоу	6.9	7.3	6.7	6.1	5.0	3.9	3.1	2.5	2.3
Employment (% qoq)	0.0	0.0	0.1	0.1	0.1	0.1	-0.3	-0.4	-0.4
Employment (% yoy)	2.7	1.6	-0.1	0.1	0.3	0.3	0.0	-0.5	-1.0
Unemployment Rate (% sa)	3.2	3.3	3.3	3.4	3.4	3.6	4.0	4.5	4.8

Figures in bold are forecasts. mom: Month-on-Month; qoq: Quarter-on-Quarter; yoy: Year-on-Year







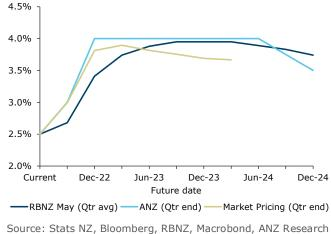
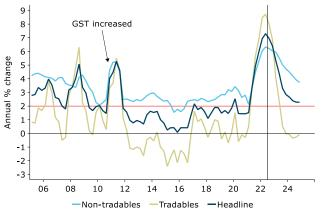
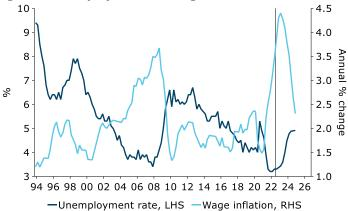


Figure 5. CPI inflation components









Meet the team

We welcome your questions and feedback. Click here for more information about our team.



Sharon Zollner Chief Economist

Follow Sharon on Twitter @sharon_zollner

Telephone: +64 9 357 4094 Email: sharon.zollner@anz.com



David Croy Senior Strategist

Market developments, interest rates, FX, unconventional monetary policy, liaison with market participants.

Telephone: +64 4 576 1022 Email: david.croy@anz.com



Miles Workman Senior Economist

Macroeconomic forecast coordinator, fiscal policy, economic risk assessment and credit developments.

Telephone: +64 21 661 792 Email: miles.workman@anz.com



Kyle Uerata Economic Statistician

Economic statistics, ANZ proprietary data (including ANZ Business Outlook), data capability and infrastructure.

Telephone: +64 21 633 894 Email: kyle.uerata@anz.com General enquiries: research@anz.com

Follow ANZ Research @ANZ_Research (global)



Susan Kilsby Agricultural Economist

Primary industry developments and outlook, structural change and regulation, liaison with industry.

Telephone: +64 21 633 469 Email: susan.kilsby@anz.com



Finn Robinson Economist

Macroeconomic forecasting, economic developments, labour market dynamics, inflation and monetary policy.

Telephone: +64 21 629 553 Email: **finn.robinson@anz.com**



Natalie Denne PA / Desktop Publisher

Business management, general enquiries, mailing lists, publications, chief economist's diary.

Telephone: +64 21 253 6808 Email: natalie.denne@anz.com

Last updated: 22 June 2022

This document (which may be in the form of text, image, video or audio) is intended for ANZ's Institutional, Markets and Private Banking clients. It should not be forwarded, copied or distributed. The opinions and research contained in this document are (a) not personal advice nor financial advice about any product or service; (b) provided for information only; and (c) intended to be general in nature and does not take into account your financial situation or goals.

This document may be restricted by law in certain jurisdictions. Persons who receive this document must inform themselves about and observe all relevant restrictions.

Disclaimer for all jurisdictions: This document is prepared and distributed in your country/region by either: Australia and New Zealand Banking Group Limited (ABN11 005 357 522) (**ANZ**); or its relevant subsidiary or branch (each, an **Affiliate**), as appropriate or as set out below.

This document is distributed on the basis that it is only for the information of the specified recipient or permitted user of the relevant website (**recipients**).

This document is solely for informational purposes and nothing contained within is intended to be an invitation, solicitation or offer by ANZ to sell, or buy, receive or provide any product or service, or to participate in a particular trading strategy.

Distribution of this document to you is only as may be permissible by the laws of your jurisdiction, and is not directed to or intended for distribution or use by recipients resident or located in jurisdictions where its use or distribution would be contrary to those laws or regulations, or in jurisdictions where ANZ would be subject to additional licensing or registration requirements. Further, the products and services mentioned in this document may not be available in all countries.

ANZ in no way provides any financial, legal, taxation or investment advice to you in connection with any product or service discussed in this document. Before making any investment decision, recipients should seek independent financial, legal, tax and other relevant advice having regard to their particular circumstances.

Whilst care has been taken in the preparation of this document and the information contained within is believed to be accurate, ANZ does not represent or warrant the accuracy or completeness of the information Further, ANZ does not accept any responsibility to inform you of any matter that subsequently comes to its notice, which may affect the accuracy of the information in this document. Preparation of this document and the opinions expressed in it may involve material elements of subjective judgement and analysis.

Unless specifically stated otherwise: they are current on the date of this document and are subject to change without notice; and, all price information is indicative only. Any opinions expressed in this document are subject to change at any time without notice.

ANZ does not guarantee the performance of any product mentioned in this document. All investments entail a risk and may result in both profits and losses. Past performance is not necessarily an indicator of future performance. The products and services described in this document may not be suitable for all investors, and transacting in these products or services may be considered risky.

ANZ expressly disclaims any responsibility and shall not be liable for any loss, damage, claim, liability, proceedings, cost or expense (Liability) arising directly or indirectly and whether in tort (including negligence), contract, equity or otherwise out of or in connection with this document to the extent permissible under relevant law. Please note, the contents of this document have not been reviewed by any regulatory body or authority in any jurisdiction.

ANZ and its Affiliates may have an interest in the subject matter of this document. They may receive fees from customers for dealing in the products or services described in this document, and their staff and introducers of business may share in such fees or remuneration that may be influenced by total sales, at all times received and/or apportioned in accordance with local regulatory requirements. Further, they or their customers may have or have had interests or long or short positions in the products or services described in this document, and may at any time make purchases and/or sales in them as principal or agent, as well as act (or have acted) as a market maker in such products. This document is published in accordance with ANZ's policies on conflicts of interest and ANZ maintains appropriate information barriers to control the flow of information between businesses within it and its Affiliates.

Your ANZ point of contact can assist with any questions about this document including for further information on these disclosures of interest.

Country/region specific information: Unless stated otherwise, this document is distributed by Australia and New Zealand Banking Group Limited (**ANZ**).

Australia. ANZ holds an Australian Financial Services licence no. 234527. For a copy of ANZ's Financial Services Guide please click here or request from your ANZ point of contact.

Brazil. This document is distributed on a cross border basis and only following request by the recipient.

Brunei, India, Japan, Kuwait, Malaysia, Switzerland, Taiwan. This document is distributed in each of these jurisdictions by ANZ on a cross-border basis.

Cambodia. The information contained in this document is confidential and is provided solely for your use upon your request. This does not constitute or form part of an offer or solicitation of any offer to engage services, nor should it or any part of it form the basis of, or be relied in any connection with, any contract or commitment whatsoever. ANZ does not have a licence to undertake banking operations or securities business or similar business, in Cambodia. By requesting financial services from ANZ, you agree, represent and warrant that you are engaging our services wholly outside of Cambodia and subject to the laws of the contract governing the terms of our engagement.

Canada. This document is general information only and is not meant to be tailored to the needs and circumstances of any recipient. In addition, this document is not intended to be an offer or solicitation to purchase or sell any security or other financial instrument or to employ a specific investment strategy.

Chile. You understand and agree that ANZ Banking Group Limited is not regulated by Chilean Authorities and that the provision of this document is not subject to any Chilean supervision and is not guaranteed by any regulatory or governmental agency in Chile. **Fiji.** For Fiji regulatory purposes, this document and any views and recommendations are not to be deemed as investment advice. Fiji

investors must seek licensed professional advice should they wish to make any investment in relation to this document. **Hong Kong.** This document is issued or distributed in Hong Kong by the Hong Kong branch of ANZ, which is registered at the Hong Kong Monetary Authority to conduct Type 1 (dealing in securities), Type 4 (advising on securities) and Type 6 (advising on corporate finance) regulated activities. The contents of this document have not been reviewed by any regulatory authority in Hong Kong. **India.** If this document is received in India, only you (the specified recipient) may print it provided that before doing so, you specify on it your name and place of printing.

Macau. Click here to read the disclaimer for all jurisdictions in Mandarin. 溴门. 点击此处阅读所有司法管辖区的免责声明的中文版。 Myanmar. This document is intended to be general and part of ANZ's customer service and marketing activities when implementing its functions as a licensed bank. This document is not Securities Investment Advice (as that term is defined in the Myanmar Securities Transaction Law 2013).

New Zealand. This material is for information purposes only and is not financial advice about any product or service. We recommend seeking financial advice about your financial situation and goals before acquiring or disposing of (or not acquiring or disposing of) a financial product.

Important notice

Oman. ANZ neither has a registered business presence nor a representative office in Oman and does not undertake banking business or provide financial services in Oman. Consequently ANZ is not regulated by either the Central Bank of Oman or Oman's Capital Market Authority. The information contained in this document is for discussion purposes only and neither constitutes an offer of securities in Oman as contemplated by the Commercial Companies Law of Oman (Royal Decree 4/74) or the Capital Market Law of Oman (Royal Decree 80/98), nor does it constitute an offer to sell, or the solicitation of any offer to buy non-Omani securities in Oman as contemplated by Article 139 of the Executive Regulations to the Capital Market Law (issued vide CMA Decision 1/2009). ANZ does not solicit business in Oman and the only circumstances in which ANZ sends information or material describing financial products or financial services to recipients in Oman, is where such information or material has been requested from ANZ and the recipient understands, acknowledges and agrees that this document has not been approved by the CBO, the CMA or any other regulatory body or authority in Oman. ANZ does not market, offer, sell or distribute any financial or investment products or services in Oman and no subscription to any securities, products or financial services may or will be consummated within Oman. Nothing contained in this document is intended to constitute Omani investment, legal, tax, accounting or other professional advice.

People's Republic of China (PRC). This document may be distributed by either ANZ or Australia and New Zealand Bank (China) Company Limited (ANZ China). Recipients must comply with all applicable laws and regulations of PRC, including any prohibitions on speculative transactions and CNY/CNH arbitrage trading. If this document is distributed by ANZ or an Affiliate (other than ANZ China), the following statement and the text below is applicable: No action has been taken by ANZ or any affiliate which would permit a public offering of any products or services of such an entity or distribution or re-distribution of this document in the PRC. Accordingly, the products and services of such entities are not being offered or sold within the PRC by means of this document or any other document. This document may not be distributed, re-distributed or published in the PRC, except under circumstances that will result in compliance with any applicable laws and regulations. If and when the material accompanying this document relates to the products and/or services of ANZ China, the following statement and the text below is applicable: This document is distributed by ANZ China in the Mainland of the PRC. Peru. The information contained in this document has not been, and will not be, registered with or approved by the Peruvian Superintendency of the Securities Market (Superintendencia del Mercado de Valores, SMV) or the Lima Stock Exchange (Bolsa de Valores de Lima, BVL) or under the Peruvian Securities Market Law (Legislative Decree 6 861), and will not be subject to Peruvian laws applicable to public offerings in Peru. To the extent this information refers to any securities or interests, it should be noted the securities or interests may not be offered or sold in Peru, except if (i) such securities or interests were previously registered with the Peruvian Superintendency of the Securities Market, or (ii) such offering is considered a private offering in Peru under the securities laws and regulation of Peru. Qatar. This document has not been, and will not be:

- lodged or registered with, or reviewed or approved by, the Qatar Central Bank (QCB), the Qatar Financial Centre (QFC) Authority, QFC Regulatory Authority or any other authority in the State of Qatar (Qatar); or
- authorised or licensed for distribution in Qatar, and the information contained in this document does not, and is not intended to, constitute a public offer or other invitation in respect of securities in Qatar or the QFC.
- The financial products or services described in this document have not been, and will not be:
- registered with the QCB, QFC Authority, QFC Regulatory Authority or any other governmental authority in Qatar; or
- authorised or licensed for offering, marketing, issue or sale, directly or indirectly, in Qatar.

Accordingly, the financial products or services described in this document are not being, and will not be, offered, issued or sold in Qatar, and this document is not being, and will not be, distributed in Qatar. The offering, marketing, issue and sale of the financial products or services described in this document and distribution of this document is being made in, and is subject to the laws, regulations and rules of, jurisdictions outside of Qatar and the QFC. Recipients of this document must abide by this restriction and not distribute this document in breach of this restriction. This document is being sent/issued to a limited number of institutional and/or sophisticated investors (i) upon their request and confirmation that they understand the statements above; and (ii) on the condition that it will not be provided to any person other than the original recipient, and is not for general circulation and may not be reproduced or used for any other purpose. **Singapore.** This document is distributed in Singapore by ANZ solely for the information of "accredited investors", "expert investors" or (as the case may be) "institutional investors" (each term as defined in the Securities and Futures Act Cap. 289 of Singapore). ANZ is licensed in Singapore under the Banking Act Cap. 19 of Singapore. In respect of any matters arising from, or in connection with, the distribution of this document in Singapore, please speak to your usual ANZ contact in Singapore.

United Arab Emirates (UAE). This document is distributed in the UAE or the Dubai International Financial Centre (**DIFC**) (as applicable) by ANZ. This document does not, and is not intended to constitute: (a) an offer of securities anywhere in the UAE; (b) the carrying on or engagement in banking, financial and/or investment consultation business in the UAE under the rules and regulations made by the Central Bank of the UAE, the Emirates Securities and Commodities Authority or the UAE Ministry of Economy; (c) an offer of securities within the meaning of the Dubai International Financial Centre Markets Law (DIFCML) No. 12 of 2004; and (d) a financial promotion, as defined under the DIFCML No. 1 of 200. ANZ DIFC Branch is regulated by the Dubai Financial Services Authority (**DFSA**). The financial products or services described in this document are only available to persons who qualify as "Professional Clients" or "Market Counterparty" in accordance with the provisions of the DFSA rules. **United Kingdom.** This document is distributed in the United Kingdom by Australia and New Zealand Banking Group Limited (**ANZ**) solely for the information of persons who would come within the Financial Conduct Authority (**FCA**) definition of "eligible counterparty" or "professional Client". Nothing here excludes or restricts any duty or liability to a customer which ANZ may have under the UK Financial Services and Markets Act 2000 or under the regulatory system as defined in the Rules of the Prudential Regulation Authority (**PRA**) and the FCA. ANZ considers this document to constitute an Acceptable Minor Non-Monetary Benefits (**AMNMB**) under the relevant inducement rules of the FCA. ANZ is authorised in the United Kingdom by the PRA are available from us on request.

United States. Except where this is a FX-related document, this document is distributed in the United States by ANZ Securities, Inc. **(ANZ SI)** which is a member of the Financial Regulatory Authority **(FINRA)** (www.finra.org) and registered with the SEC. ANZSI's address is 277 Park Avenue, 31st Floor, New York, NY 10172, USA (Tel: +1 212 801 9160 Fax: +1 212 801 9163). ANZSI accepts responsibility for its content. Information on any securities referred to in this document may be obtained from ANZSI upon request. This document or material is intended for institutional use only – not retail. If you are an institutional customer wishing to effect transactions in any securities referred to in this document you must contact ANZSI, not its affiliates. ANZSI is authorised as a broker-dealer only for institutional customers, not for US Persons (as "US person" is defined in Regulation S under the US Securities Act of 1933, as amended) who are individuals. If you have registered to use our website or have otherwise received this document and are a US Person who is an individual: to avoid loss, you should cease to use our website by unsubscribing or should notify the sender and you should not act on the contents of this document in any way. Non-U.S. analysts may not be associated persons of ANZSI and therefore may not be subject to FINRA Rule 2242 restrictions on communications with the subject company, public appearances and trading securities held by the analysts. Where this is a FX-related document, it is distributed in the United States by ANZ's New York Branch, which is also located at 277 Park Avenue, 31st Floor, New York, NY 10172, USA (Tel: + 1 212 801 916 0 Fax: + 1 212 801 9163).

Vietnam. This document is distributed in Vietnam by ANZ or ANZ Bank (Vietnam) Limited, a subsidiary of ANZ.

This document has been prepared by ANZ Bank New Zealand Limited, Level 26, 23-29 Albert Street, Auckland 1010, New Zealand, Ph 64-9-357 4094, e-mail nzeconomics@anz.com, http://www.anz.co.nz