New Zealand Weekly Data Wrap

26 August 2022

ANZ

This is not personal advice nor financial advice about any product or service. It does not take into account your financial situation or goals. Please refer to the Important Notice.



Forecast updates

Recent ANZ NZ Forecast Updates can be found here.

- NZ Property Focus: no place for green shoots
- NZ Quarterly Economic Outlook: on the edge
- NZ Forecast Update: farmgate milk price forecasts revised down

Our other recent publications are on page 2.

What's the view?

- GDP constrained by supply more than demand
- Labour market extremely tight, and very inflationary
- Inflation way above target, but likely peaked in Q2
- Aggressive OCR hikes towards 4.0% in November 2022 needed to contain inflation

Our forecasts are on page 4.

Confused by acronyms or jargon? See a glossary here.

Key risks to our view



Low consumer and business sentiment derail momentum.



Falling house prices could have a more significant impact on the economy than expected.

Neutral OCR is higher than the RBNZ's 2% estimate, necessitating more hikes than otherwise.



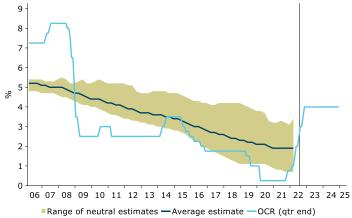
Global inflation pressures don't decline as quickly as anticipated.

A small tweak to the end of our OCR forecast

For some time, we've had interest rate cuts pencilled into our OCR forecast for the second half of 2024, with the OCR easing from a peak of 4% down to 3.5% by the end of our current forecast horizon (Q4 2024). That's been a reflection of the fact that at some point in the next few years, the OCR hikes the RBNZ has delivered should be effective at bringing inflation back to target, allowing them to then cut interest rates back to a more neutral level (ie a level that is neither expansionary nor contractionary for the economy).

While obviously what 2024 looks like is subject to extreme uncertainty, we've now taken those cuts out of our forecast, to make it consistent with our current thinking. We continue to expect the RBNZ to lift the OCR to a peak of 4% by year-end (figure 1), though we see the risk profile tilted to more. But we no longer expect the RBNZ will be cutting the OCR over the duration of our forecast horizon (barring some miraculous recovery in the supply-side of the economy, or some unforecastable shock hitting the economy).





Source: RBNZ, Macrobond, ANZ Research

The motivation behind this forecast tweak is simple – upon further reflection, we're increasingly seeing signs that high inflation is becoming embedded in wage- and price-setting behaviours in the economy. In Q2, private sector wages were up 7.0% y/y; the share of jobs receiving a larger than 5% pay rise hit its highest level since 2008; core inflation measures ranged from 4.8% to 6.1%; non-tradables inflation rose to 6.3%; and inflation expectations remained far too high. And that's not to mention the endless stream of news articles highlighting the much larger wage increases many workers are getting, the difficulty finding those workers, and employees sometimes explicitly demanding inflation compensation in their wages. In the August MPS, the RBNZ noted that in their business liaison programme some firms said wage reviews were happening more frequently as well.

Wage-setting is, in a nutshell, adjusting to a higher-inflation world. While that's undoubtedly a relief for squeezed household budgets, it's a headache for the RBNZ. If high inflation expectations are feeding higher wage-setting behaviour, that means a given interest rate is, in practice, less of a constraint on households than previously thought. In the economics jargon, it means the neutral OCR is likely creeping higher. The RBNZ's latest official estimate is that the neutral OCR is 2%, but they're currently updating their models. In post-August MPS interviews, some members of the Monetary Policy Committee have given a range of 2-3% for their estimate of where neutral is.





Recent **Publications**

ANZ produces a range of in-depth insights.

- NZ Agri Focus: it's raining, it's pourina
- NZ Insight: the Australian labour market and the RBNZ
- NZ Property Focus: hardening headwinds and soft landings
- NZ Insight: the low consumer confidence puzzle
- NZ Property Focus: when, not if
- NZ Insight: He Waka Eke Noa recommendations
- Agri Insight: global food crisis to worsen
- NZ Property Focus: better • fundamentals mean softer prices
- NZ Budget Review: Big Budget •
- NZ Insight: Emissions Reduction Plan
- NZ Insight: new fiscal rules
- NZ Property Focus: regional rollercoaster
- NZ Insight: how widespread is labour market tightness?
- NZ Aari Focus: mixed blessings ٠
- NZ Insight: the RBNZ's inflation expectations headache
- NZ Insight: how is NZ's agri sector impacted by the Russian invasion
- NZ Insight: The Reopening II shifting economic sands
- NZ Insight: Endemic COVID-19 and labour supply
- NZ Insight: The real cost of inflation

Click here for more.



ANZ Proprietary data Check out our

latest releases below.

- **ANZ Business Outlook**
- ANZ-Roy Morgan Consumer Confidence
- **ANZ Truckometer**
- **ANZ Commodity Price Index**

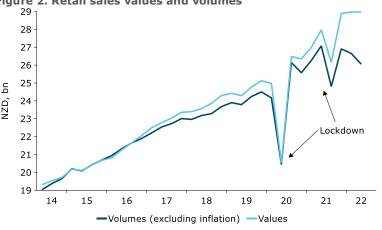
If the neutral rate has increased, it means an even higher OCR than 4% would be on the cards. For example, if the RBNZ lifted their neutral estimate from 2% to 3%, then a 5% OCR would be needed to deliver the same amount of monetary tightening. That sounds high, but remember that in the 2000s, the neutral OCR was estimated to be just over 5% (figure 1). The actual OCR got to 8.25% before the Global Financial Crisis came along.

To summarise, if neutral is slowly rising, then the OCR needed to deliver the same amount of monetary tightening is also increasing. At the very least, it looks like the OCR will need to be high for longer to ensure that CPI inflation returns to target within an acceptable timeframe. Hence, we've removed the 2024 OCR cuts from our forecast. Importantly, this has no implications for our other economic forecasts. Rather, we think the OCR will need to remain in contractionary territory for longer to deliver that same set of projections.

The natural question is why we haven't revised up our OCR forecast peak, given the risk that the neutral OCR has increased. We certainly see the risks tilted that way, despite slowing activity. We'll be watching wage growth closely, plus be on the lookout for any signs that the traction interest rates are getting might be slipping. But there are still other risk factors pointing in the opposite direction for interest rates. We are over a year beyond the 2021 trough in mortgage rates, which means many households will be rolling into much higher mortgage rates, both now and over the next few years (depending on how long they fixed for in 2021). That's a significant drag on discretionary spending. But the extent to which consumers will decide to reduce spending is unknown. Households have accumulated a lot of savings in the past few years, and wages are rising fast - effectively unwinding some of the increase in the debt-servicing burden. Our consumer confidence survey shows mortgage holders more circumspect on spending plans than others but the difference is not particularly large as yet.

It remains uncertain how the economy will ultimately respond to this rapid tightening cycle from the RBNZ once the shock value wears off. Unfortunately, the activity data are still highly volatile. Yesterday's Q2 retail sales data showed volumes were down 2.3%, after a 0.9% fall in Q1. That raises the risk of a technical recession in New Zealand. If the fall was demand-driven, then all else equal it's a deflationary force. But with sales values still holding up (figure 2), it could simply reflect that inflation is eroding real purchasing power - which just points to the need for rate hikes. Inflation won't solve inflation! The picture is muddled, and the challenge for the RBNZ is to work out when they've done enough to bring inflation down. That threshold is a moving target, and the noisy data are obscuring the RBNZ's vision.





Source: Stats NZ, Macrobond, ANZ Research



Financial markets update

Data

calendar

What's coming up in the months ahead. Date Data/event Wed 31 Aug Building Permits -(10:45am) Jul Wed 31 Aug **ANZ Business** (1:00pm) Outlook – Aug Wed 31 Aug **RBNZ** Sectoral (3:00pm) Lending – Jul Fri 2 Sep Terms of Trade - Q2 (10:45am) Mon 5 Sep Building Work Put in (10:45am) Place - Q2 Mon 5 Sep ANZ Commodity (1:00pm) Price Index – Aug Wed 7 Sep GlobalDairyTrade (early am) auction Thu 8 Sep Economic Survey of (10:45am) Manufacturing – Q2 Fri 9 Sep ANZ Truckometer -(10:00am) Aug Fri 9 Sep Electronic Card (10:45am) Transactions – Aug Mon 12 Sep Net Migration – Jul (10:45am) Tue 13 Sep Food Price Index -(10:45am) Aug Tue 13 Sep Rental Price Index -(10:45am) Aug Wed 14 Sep Balance of Payments (10:45am) – Q2 Thu 15 Sep GDP - Q2 (10:45am) Fri 16 Sep BusinessNZ Manuf PMI – Aug (10:30am) Mon 19 Sep Performance (10:30am) Services Index - Aug Wed 21 Sep GlobalDairyTrade (early am) auction Thu 22 Sep Merchandise Trade -(10:45am) Aug Thu 29 Sep **ANZ Business** (1:00pm) Outlook – Sep Fri 30 Sep **ANZ-RM Consumer** Confidence – Sep (10:00am) Fri 30 Sep **RBNZ** Sectoral Lending - Aug (3:00pm) Tue 4 Oct NZIER OSBO - O3 (10:00am) Wed 5 Oct GlobalDairyTrade (early am) auction Wed 5 Oct **RBNZ Monetary** (2:00pm) **Policy Review** Thu 6 Oct ANZ Commodity

Interest rate markets

Local interest rates have risen sharply this week, with the short end under pressure as markets reassess the outlook for inflation and the OCR, and the long end under pressure as US bond yields reposition higher ahead of Fed chair Powell's keynote speech at the Kansas City Fed's symposium at Jackson Hole, Wyoming. For the short end, it all boils down to what the neutral rate is, and how sticky inflation proves to be, which we've discussed in detail on pages 1 and 2. In that regard, we have come around to the view that the question markets should be asking is; "Why doesn't the OCR need to go back to 8.25%?" rather than "Why does it need to go beyond 4%?" Okay, the 2007 high of 8.25% is clearly a stretch given house price levels and dynamics and how late we are in the cycle, but we think the onus is on the data to disprove the case for ongoing hikes, given real rates are still negative. Market pricing is at least now more aligned to what the RBNZ is signalling, and that's a plus. But it is still pricing in cuts beyond May next year, and that seems premature. Markets are always eager to jump on turns, so that expectation isn't likely to change any time soon, but historic experience suggests that markets will be disappointed as projections for the peak policy rate get revised up. US long-end rates are off earlier highs (the US 10yr Treasury bond yield got to 3.12% overnight), but the US market is now also reacting to the possibility policy rates there may remain higher for longer, likely peaking at 4% or thereabouts. That's not a great backdrop for US long bonds unless a recession is imminent, and the jury is still out on that, with consumers thus far fairly resilient thanks to tight labour markets.

FX markets

NZD weakness gave way to volatility this week as markets repositioned for Fed chair Powell's speech (2am Saturday NZT). The current narrative in FX markets seems to be that the USD will be the best of a bad bunch if global growth does slow, and additionally, that if the RBNZ was an early started with rate hikes, NZ could be at risk of entering a recession sooner. That logic is hard to refute, and we remain pretty neutral on the Kiwi here now that it's close to our 2yr-ahead estimate of fair value. NZD/AUD has broken lower. That not only fits with where we see macro relativities, but technical charts now look bleak, with "clear air" down to around 0.8750.

Key data summary

Retail Trade Survey – Q2. Sales volumes fell 2.3% q/q, after a downwardly revised 0.9% fall in Q1.

ANZ Roy Morgan Consumer Confidence – August. Confidence lifted a little in August, but remains at very subdued levels.

The week ahead

Building Permits – July (Wednesday 31 August, 10:45am). Consent issuance appears to have peaked – and our Business Outlook suggests sizeable declines are on the cards in coming months.

ANZ Business Outlook – August (Wednesday 31 August, 1:00pm).

RBNZ sectoral lending data – July (Wednesday 31 August, 3:00pm). Housing lending growth is slowing as the housing market cools, while consumer lending continues to fall well below pre-pandemic levels.

Overseas Trade Indices – Q2 (Friday 2 September, 10:45am). Import price increases are expected to outpace higher export prices due to the sharp rise in the price of energy related imports such as oil and fertiliser.

Sep

Price Index - Sep

ANZ Truckometer -

(1:00pm)

Tue 11 Oct

(10:00am)

Key forecasts and rates



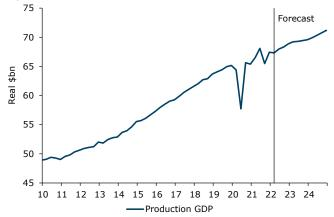
| | | Actual | tual Forecast (end month) | | | | | | |
|----------------|--------|--------|---------------------------|--------|--------|--------|--------|--------|--------|
| FX rates | Jun-22 | Jul-22 | Today | Sep-22 | Dec-22 | Mar-23 | Jun-23 | Sep-23 | Dec-23 |
| NZD/USD | 0.621 | 0.628 | 0.622 | 0.630 | 0.630 | 0.640 | 0.650 | 0.650 | 0.650 |
| NZD/AUD | 0.904 | 0.900 | 0.892 | 0.887 | 0.875 | 0.865 | 0.867 | 0.867 | 0.867 |
| NZD/EUR | 0.597 | 0.614 | 0.624 | 0.618 | 0.600 | 0.598 | 0.591 | 0.580 | 0.575 |
| NZD/JPY | 84.7 | 83.7 | 84.9 | 84.4 | 83.2 | 83.2 | 83.2 | 82.6 | 81.9 |
| NZD/GBP | 0.513 | 0.516 | 0.526 | 0.521 | 0.512 | 0.516 | 0.516 | 0.512 | 0.508 |
| NZ\$ TWI | 70.5 | 71.1 | 71.2 | 71.0 | 70.2 | 70.4 | 70.7 | 70.3 | 69.9 |
| Interest rates | Jun-22 | Jul-22 | Today | Sep-22 | Dec-22 | Mar-23 | Jun-23 | Sep-23 | Dec-23 |
| NZ OCR | 2.00 | 2.50 | 3.00 | 3.00 | 4.00 | 4.00 | 4.00 | 4.00 | 4.00 |
| NZ 90 day bill | 2.86 | 3.14 | 3.44 | 3.93 | 4.10 | 4.10 | 4.10 | 4.10 | 4.10 |
| NZ 2-yr swap | 4.06 | 3.74 | 4.17 | 4.20 | 4.20 | 4.25 | 4.25 | 4.20 | 4.10 |
| NZ 10-yr bond | 3.86 | 3.42 | 3.86 | 4.10 | 4.10 | 4.00 | 4.00 | 3.75 | 3.75 |

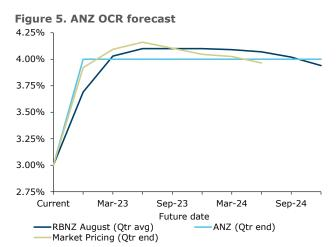
Economic forecasts

| | Mar-22 | Jun-22 | Sep-22 | Dec-22 | Mar-23 | Jun-23 | Sep-23 | Dec-23 | Mar-24 |
|--------------------------|--------|--------|--------|--------|--------|--------|--------|--------|--------|
| GDP (% qoq) | -0.2 | 1.0 | 0.5 | 0.8 | 0.5 | 0.1 | 0.2 | 0.2 | 0.5 |
| GDP (% yoy) | 1.2 | -0.1 | 4.4 | 2.2 | 2.8 | 1.9 | 1.6 | 1.0 | 1.0 |
| CPI (% qoq) | 1.8 | 1.7 | 1.6 | 0.9 | 0.7 | 0.6 | 0.8 | 0.4 | 0.4 |
| СРІ (% уоу | 6.9 | 7.3 | 6.7 | 6.1 | 5.0 | 3.9 | 3.1 | 2.5 | 2.3 |
| Employment (% qoq) | 0.0 | 0.0 | 0.1 | 0.1 | 0.1 | 0.1 | -0.3 | -0.4 | -0.4 |
| Employment (% yoy) | 2.7 | 1.6 | -0.1 | 0.1 | 0.3 | 0.3 | 0.0 | -0.5 | -1.0 |
| Unemployment Rate (% sa) | 3.2 | 3.3 | 3.3 | 3.4 | 3.4 | 3.6 | 4.0 | 4.5 | 4.8 |
| | | | | | | | | | |

Figures in bold are forecasts. mom: Month-on-Month; qoq: Quarter-on-Quarter; yoy: Year-on-Year

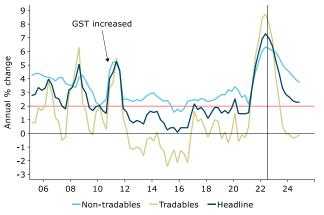




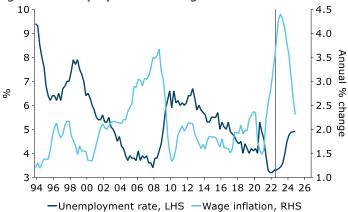


Source: Stats NZ, Bloomberg, RBNZ, Macrobond, ANZ Research

Figure 4. CPI inflation components









Meet the team

We welcome your questions and feedback. Click here for more information about our team.



Sharon Zollner Chief Economist

Follow Sharon on Twitter @sharon_zollner

Telephone: +64 9 357 4094 Email: sharon.zollner@anz.com



David Croy Senior Strategist

Market developments, interest rates, FX, unconventional monetary policy, liaison with market participants.

Telephone: +64 4 576 1022 Email: david.croy@anz.com



Miles Workman Senior Economist

Macroeconomic forecast coordinator, fiscal policy, economic risk assessment and credit developments.

Telephone: +64 21 661 792 Email: miles.workman@anz.com



Kyle Uerata Economic Statistician

Economic statistics, ANZ proprietary data (including ANZ Business Outlook), data capability and infrastructure.

Telephone: +64 21 633 894 Email: kyle.uerata@anz.com General enquiries: research@anz.com

Follow ANZ Research @ANZ_Research (global)



Susan Kilsby Agricultural Economist

Primary industry developments and outlook, structural change and regulation, liaison with industry.

Telephone: +64 21 633 469 Email: susan.kilsby@anz.com



Finn Robinson Economist

Macroeconomic forecasting, economic developments, labour market dynamics, inflation and monetary policy.

Telephone: +64 21 629 553 Email: **finn.robinson@anz.com**



Natalie Denne PA / Desktop Publisher

Business management, general enquiries, mailing lists, publications, chief economist's diary.

Telephone: +64 21 253 6808 Email: natalie.denne@anz.com

Last updated: 22 June 2022

This document (which may be in the form of text, image, video or audio) is intended for ANZ's Institutional, Markets and Private Banking clients. It should not be forwarded, copied or distributed. The opinions and research contained in this document are (a) not personal advice nor financial advice about any product or service; (b) provided for information only; and (c) intended to be general in nature and does not take into account your financial situation or goals.

This document may be restricted by law in certain jurisdictions. Persons who receive this document must inform themselves about and observe all relevant restrictions.

Disclaimer for all jurisdictions: This document is prepared and distributed in your country/region by either: Australia and New Zealand Banking Group Limited (ABN11 005 357 522) (**ANZ**); or its relevant subsidiary or branch (each, an **Affiliate**), as appropriate or as set out below.

This document is distributed on the basis that it is only for the information of the specified recipient or permitted user of the relevant website (**recipients**).

This document is solely for informational purposes and nothing contained within is intended to be an invitation, solicitation or offer by ANZ to sell, or buy, receive or provide any product or service, or to participate in a particular trading strategy.

Distribution of this document to you is only as may be permissible by the laws of your jurisdiction, and is not directed to or intended for distribution or use by recipients resident or located in jurisdictions where its use or distribution would be contrary to those laws or regulations, or in jurisdictions where ANZ would be subject to additional licensing or registration requirements. Further, the products and services mentioned in this document may not be available in all countries.

ANZ in no way provides any financial, legal, taxation or investment advice to you in connection with any product or service discussed in this document. Before making any investment decision, recipients should seek independent financial, legal, tax and other relevant advice having regard to their particular circumstances.

Whilst care has been taken in the preparation of this document and the information contained within is believed to be accurate, ANZ does not represent or warrant the accuracy or completeness of the information Further, ANZ does not accept any responsibility to inform you of any matter that subsequently comes to its notice, which may affect the accuracy of the information in this document. Preparation of this document and the opinions expressed in it may involve material elements of subjective judgement and analysis.

Unless specifically stated otherwise: they are current on the date of this document and are subject to change without notice; and, all price information is indicative only. Any opinions expressed in this document are subject to change at any time without notice.

ANZ does not guarantee the performance of any product mentioned in this document. All investments entail a risk and may result in both profits and losses. Past performance is not necessarily an indicator of future performance. The products and services described in this document may not be suitable for all investors, and transacting in these products or services may be considered risky.

ANZ expressly disclaims any responsibility and shall not be liable for any loss, damage, claim, liability, proceedings, cost or expense (Liability) arising directly or indirectly and whether in tort (including negligence), contract, equity or otherwise out of or in connection with this document to the extent permissible under relevant law. Please note, the contents of this document have not been reviewed by any regulatory body or authority in any jurisdiction.

ANZ and its Affiliates may have an interest in the subject matter of this document. They may receive fees from customers for dealing in the products or services described in this document, and their staff and introducers of business may share in such fees or remuneration that may be influenced by total sales, at all times received and/or apportioned in accordance with local regulatory requirements. Further, they or their customers may have or have had interests or long or short positions in the products or services described in this document, and may at any time make purchases and/or sales in them as principal or agent, as well as act (or have acted) as a market maker in such products. This document is published in accordance with ANZ's policies on conflicts of interest and ANZ maintains appropriate information barriers to control the flow of information between businesses within it and its Affiliates.

Your ANZ point of contact can assist with any questions about this document including for further information on these disclosures of interest.

Country/region specific information: Unless stated otherwise, this document is distributed by Australia and New Zealand Banking Group Limited (ANZ).

Australia. ANZ holds an Australian Financial Services licence no. 234527. For a copy of ANZ's Financial Services Guide please click here or request from your ANZ point of contact.

Brazil. This document is distributed on a cross border basis and only following request by the recipient.

Brunei, India, Japan, Kuwait, Malaysia, Switzerland, Taiwan. This document is distributed in each of these jurisdictions by ANZ on a cross-border basis.

Cambodia. The information contained in this document is confidential and is provided solely for your use upon your request. This does not constitute or form part of an offer or solicitation of any offer to engage services, nor should it or any part of it form the basis of, or be relied in any connection with, any contract or commitment whatsoever. ANZ does not have a licence to undertake banking operations or securities business or similar business, in Cambodia. By requesting financial services from ANZ, you agree, represent and warrant that you are engaging our services wholly outside of Cambodia and subject to the laws of the contract governing the terms of our engagement.

Canada. This document is general information only and is not meant to be tailored to the needs and circumstances of any recipient. In addition, this document is not intended to be an offer or solicitation to purchase or sell any security or other financial instrument or to employ a specific investment strategy.

Chile. You understand and agree that ANZ Banking Group Limited is not regulated by Chilean Authorities and that the provision of this document is not subject to any Chilean supervision and is not guaranteed by any regulatory or governmental agency in Chile. **Fiji.** For Fiji regulatory purposes, this document and any views and recommendations are not to be deemed as investment advice. Fiji

investors must seek licensed professional advice should they wish to make any investment in relation to this document. **Hong Kong.** This document is issued or distributed in Hong Kong by the Hong Kong branch of ANZ, which is registered at the Hong Kong Monetary Authority to conduct Type 1 (dealing in securities), Type 4 (advising on securities) and Type 6 (advising on corporate finance) regulated activities. The contents of this document have not been reviewed by any regulatory authority in Hong Kong. **India.** If this document is received in India, only you (the specified recipient) may print it provided that before doing so, you specify on it your name and place of printing.

Macau. Click here to read the disclaimer for all jurisdictions in Mandarin. 溴门. 点击此处阅读所有司法管辖区的免责声明的中文版。 Myanmar. This document is intended to be general and part of ANZ's customer service and marketing activities when implementing its functions as a licensed bank. This document is not Securities Investment Advice (as that term is defined in the Myanmar Securities Transaction Law 2013).

New Zealand. This material is for information purposes only and is not financial advice about any product or service. We recommend seeking financial advice about your financial situation and goals before acquiring or disposing of (or not acquiring or disposing of) a financial product.

Important notice

Oman. ANZ neither has a registered business presence nor a representative office in Oman and does not undertake banking business or provide financial services in Oman. Consequently ANZ is not regulated by either the Central Bank of Oman or Oman's Capital Market Authority. The information contained in this document is for discussion purposes only and neither constitutes an offer of securities in Oman as contemplated by the Commercial Companies Law of Oman (Royal Decree 4/74) or the Capital Market Law of Oman (Royal Decree 80/98), nor does it constitute an offer to sell, or the solicitation of any offer to buy non-Omani securities in Oman as contemplated by Article 139 of the Executive Regulations to the Capital Market Law (issued vide CMA Decision 1/2009). ANZ does not solicit business in Oman and the only circumstances in which ANZ sends information or material describing financial products or financial services to recipients in Oman, is where such information or material has been requested from ANZ and the recipient understands, acknowledges and agrees that this document has not been approved by the CBO, the CMA or any other regulatory body or authority in Oman. ANZ does not market, offer, sell or distribute any financial or investment products or services in Oman and no subscription to any securities, products or financial services may or will be consummated within Oman. Nothing contained in this document is intended to constitute Omani investment, legal, tax, accounting or other professional advice.

People's Republic of China (PRC). This document may be distributed by either ANZ or Australia and New Zealand Bank (China) Company Limited (ANZ China). Recipients must comply with all applicable laws and regulations of PRC, including any prohibitions on speculative transactions and CNY/CNH arbitrage trading. If this document is distributed by ANZ or an Affiliate (other than ANZ China), the following statement and the text below is applicable: No action has been taken by ANZ or any affiliate which would permit a public offering of any products or services of such an entity or distribution or re-distribution of this document in the PRC. Accordingly, the products and services of such entities are not being offered or sold within the PRC by means of this document or any other document. This document may not be distributed, re-distributed or published in the PRC, except under circumstances that will result in compliance with any applicable laws and regulations. If and when the material accompanying this document relates to the products and/or services of ANZ China, the following statement and the text below is applicable: This document is distributed by ANZ China in the Mainland of the PRC. Peru. The information contained in this document has not been, and will not be, registered with or approved by the Peruvian Superintendency of the Securities Market (Superintendencia del Mercado de Valores, SMV) or the Lima Stock Exchange (Bolsa de Valores de Lima, BVL) or under the Peruvian Securities Market Law (Legislative Decree 6 861), and will not be subject to Peruvian laws applicable to public offerings in Peru. To the extent this information refers to any securities or interests, it should be noted the securities or interests may not be offered or sold in Peru, except if (i) such securities or interests were previously registered with the Peruvian Superintendency of the Securities Market, or (ii) such offering is considered a private offering in Peru under the securities laws and regulation of Peru. Qatar. This document has not been, and will not be:

- lodged or registered with, or reviewed or approved by, the Qatar Central Bank (QCB), the Qatar Financial Centre (QFC) Authority, QFC Regulatory Authority or any other authority in the State of Qatar (Qatar); or
- authorised or licensed for distribution in Qatar, and the information contained in this document does not, and is not intended to, constitute a public offer or other invitation in respect of securities in Qatar or the QFC.
- The financial products or services described in this document have not been, and will not be:
- registered with the QCB, QFC Authority, QFC Regulatory Authority or any other governmental authority in Qatar; or
- authorised or licensed for offering, marketing, issue or sale, directly or indirectly, in Qatar.

Accordingly, the financial products or services described in this document are not being, and will not be, offered, issued or sold in Qatar, and this document is not being, and will not be, distributed in Qatar. The offering, marketing, issue and sale of the financial products or services described in this document and distribution of this document is being made in, and is subject to the laws, regulations and rules of, jurisdictions outside of Qatar and the QFC. Recipients of this document must abide by this restriction and not distribute this document in breach of this restriction. This document is being sent/issued to a limited number of institutional and/or sophisticated investors (i) upon their request and confirmation that they understand the statements above; and (ii) on the condition that it will not be provided to any person other than the original recipient, and is not for general circulation and may not be reproduced or used for any other purpose. **Singapore.** This document is distributed in Singapore by ANZ solely for the information of "accredited investors", "expert investors" or (as the case may be) "institutional investors" (each term as defined in the Securities and Futures Act Cap. 289 of Singapore). ANZ is licensed in Singapore under the Banking Act Cap. 19 of Singapore. In respect of any matters arising from, or in connection with, the distribution of this document in Singapore, please speak to your usual ANZ contact in Singapore.

United Arab Emirates (UAE). This document is distributed in the UAE or the Dubai International Financial Centre (**DIFC**) (as applicable) by ANZ. This document does not, and is not intended to constitute: (a) an offer of securities anywhere in the UAE; (b) the carrying on or engagement in banking, financial and/or investment consultation business in the UAE under the rules and regulations made by the Central Bank of the UAE, the Emirates Securities and Commodities Authority or the UAE Ministry of Economy; (c) an offer of securities within the meaning of the Dubai International Financial Centre Markets Law (DIFCML) No. 12 of 2004; and (d) a financial promotion, as defined under the DIFCML No. 1 of 200. ANZ DIFC Branch is regulated by the Dubai Financial Services Authority (**DFSA**). The financial products or services described in this document are only available to persons who qualify as "Professional Clients" or "Market Counterparty" in accordance with the provisions of the DFSA rules. **United Kingdom.** This document is distributed in the United Kingdom by Australia and New Zealand Banking Group Limited (**ANZ**) solely for the information of persons who would come within the Financial Conduct Authority (**FCA**) definition of "eligible counterparty" or "professional Client". Nothing here excludes or restricts any duty or liability to a customer which ANZ may have under the UK Financial Services and Markets Act 2000 or under the regulatory system as defined in the Rules of the Prudential Regulation Authority (**PRA**) and the FCA. ANZ considers this document to constitute an Acceptable Minor Non-Monetary Benefits (**AMNMB**) under the relevant inducement rules of the FCA. ANZ is authorised in the United Kingdom by the PRA are available from us on request.

United States. Except where this is a FX-related document, this document is distributed in the United States by ANZ Securities, Inc. **(ANZ SI)** which is a member of the Financial Regulatory Authority **(FINRA)** (www.finra.org) and registered with the SEC. ANZSI's address is 277 Park Avenue, 31st Floor, New York, NY 10172, USA (Tel: +1 212 801 9160 Fax: +1 212 801 9163). ANZSI accepts responsibility for its content. Information on any securities referred to in this document may be obtained from ANZSI upon request. This document or material is intended for institutional use only – not retail. If you are an institutional customer wishing to effect transactions in any securities referred to in this document you must contact ANZSI, not its affiliates. ANZSI is authorised as a broker-dealer only for institutional customers, not for US Persons (as "US person" is defined in Regulation S under the US Securities Act of 1933, as amended) who are individuals. If you have registered to use our website or have otherwise received this document and are a US Person who is an individual: to avoid loss, you should cease to use our website by unsubscribing or should notify the sender and you should not act on the contents of this document in any way. Non-U.S. analysts may not be associated persons of ANZSI and therefore may not be subject to FINRA Rule 2242 restrictions on communications with the subject company, public appearances and trading securities held by the analysts. Where this is a FX-related document, it is distributed in the United States by ANZ's New York Branch, which is also located at 277 Park Avenue, 31st Floor, New York, NY 10172, USA (Tel: + 1 212 801 916 0 Fax: + 1 212 801 9163).

Vietnam. This document is distributed in Vietnam by ANZ or ANZ Bank (Vietnam) Limited, a subsidiary of ANZ.

This document has been prepared by ANZ Bank New Zealand Limited, Level 26, 23-29 Albert Street, Auckland 1010, New Zealand, Ph 64-9-357 4094, e-mail nzeconomics@anz.com, http://www.anz.co.nz