This is not personal advice nor financial advice about any product or service. It does not take into account your financial situation or goals. Please refer to the Important Notice.



Forecast updates

Recent ANZ NZ Forecast Updates can be found here.

- NZ Property Focus: going up
- NZ Forecast Update: milk price revised down further
- NZ Forecast Update: the muchneeded adjustment
- NZ Forecast Update: milk price forecasts trimmed further

Our other recent publications are on page 2.

What's the view?

- GDP transitioning from acute supply constraints to a softening demand pulse.
- Labour market still tight, but cooling.
- Inflation way above target and looking sticky.
- OCR on hold at 5.50% until November 2023, then higher.

Our forecasts are on page 4.

Confused by acronyms or jargon? See a glossary here.

Key risks to our view



Global growth and financial market risks persist, with China in focus.



Soaring net migration could see rents and house prices start to rise more quickly.



Booming migration plus fiscal stimulus could see demand hold up for longer.



NZ's large external imbalances could see the market impose a more abrupt adjustment path.

Patience is a virtue

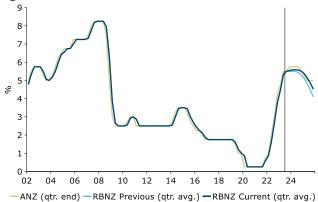
As universally expected, the RBNZ left the OCR unchanged at 5.5% on Wednesday. The Committee acknowledged the risk that activity and inflation does not slow as much as needed in the near term, and that "interest rates may need to remain at a restrictive level for a more sustained period of time". In other words, given the slightly stronger tinge to the domestic data flow, OCR cuts look like an even more distant prospect than previously.

In a view possibly aided by easing surveyed capacity pressures in the Q3 Quarterly Survey of Business Opinion, the Committee downplayed the impacts of recent strong GDP and consumption data, attributing this in part to high net immigration (that's hard to disagree with, naturally, but the question is whether it might be somewhat inflationary nonetheless). However, they will have less scope to look through the possibility of stronger domestic momentum should upside risks to their CPI inflation outlook materialise.

In terms of the RBNZ's guidance, we got a slightly less hawkish signal than we were expecting, but the October Review was still a notch higher on the hawk-o-meter than the August Monetary Policy Statement.

Our OCR forecast remains unchanged: we expect a 25bp hike in November (figure 1). However, it's fair to say a near-term hike is now more conditional, and the Q3 reads on both the CPI and labour market now take on more importance. Fiscal policy settings after the election may alter the outlook slightly, but we'll just have to wait and see. Come November, the RBNZ won't yet have a full set of updated forecasts from the Treasury, but the Treasury Observer on the Monetary Policy Committee will be able to provide some post-election guidance on the outlook for fiscal policy.

Figure 1. ANZ vs RBNZ OCR forecast



Source: RBNZ, Macrobond, ANZ Research

All told, this week's RBNZ decision does little to change where we see the balance of risks around monetary policy settings. And it's important to note that if one top-up hike is warranted (whether in November or later), chances are the RBNZ will follow that up with another hike. But for now, we'll just have to wait and see where the upcoming Q3 CPI and labour market data land.

All the while, and as the Committee alluded to, we need to keep a watchful eye on global economic developments. If global demand collapses, export prices and domestic business investment could plummet, similar to the Global Financial Crisis or the Asian Financial Crisis, potentially leading to swift cuts in the OCR. Page 2 looks at how the world's two largest economies are evolving: the United States, where sticky inflation risks are front of mind, and China, where property sector risks remain heightened.



Looking ahead



NZ Insights and Analysis

ANZ produces a range of in-depth insights.

- NZ Property Focus: going up
- NZ Property Focus: regional revelations
- NZ Economic Outlook: waiting on the last domino
- NZ Property Focus: running start
- NZ ETS: Change of price and volumes settings
- NZ Agri Focus: winter chill
- NZ Insight: divergence across the Tasman, recession for NZ but not for Oz
- NZ Insight: Inflation rotation
- NZ Insight: RBA/RBNZ policy divergence back in the spotlight



NZ Economic News

View latest data and policy releases

- NZ GDP: what recession ... but one looming?
- NZ REINZ housing data: momentum building
- RBNZ MPR Review: a more sustained period of time
- NZ CPI Review: Not a good news day after all
- NZ labour market: relatives and absolutes
- NZ PREFU 2023: more debt, more bonds, more deficits

Click here for more.



ANZ Proprietary data

Check out our latest releases below.

- ANZ Business Outlook
- ANZ-Roy Morgan Consumer Confidence
- ANZ Truckometer
- ANZ Commodity Price Index
- ANZ NZ Merchant and Card Spending: August 2023

Slow dragon, fast eagle

China is grappling with slowing growth and deflationary impulses, while the US economy is slowing less than expected and inflation is proving sticky. With both economies globally influential, this performance gap is unlikely to persist in our view. We expect something of a 'Goldilocks' narrowing, with China's economy stabilising and the US Federal Reserve avoiding more rate rises. The risk of another Fed hike appears higher than the risk of China slowing further.

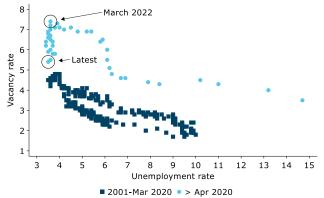
China's economy has surprised on the downside in recent quarters, and its policymakers have surprised many with the nature of their policy response. We count more than 200 individual policy measures covering the housing sector, consumption, internal migration and even business visa requirements. China is trying to avoid re-inflating the economy or reigniting a boom-bust cycle. Key to this is avoiding another credit rush in an already highly indebted economy.

We expect this policy approach to be successful in the short term. China's economic data surprises have already strengthened in recent months and further policy action is likely if the improvement isn't sustained. Policy actions to date have supported a rebound in dairy prices from August lows, with the GDT index rising another 4.4% this week.

This stabilising cyclical outlook doesn't mean the structural issues in China's economy are fixed however, however, and in our view they imply policy only has a limited ability to affect the economy's medium-term path. China is now a middle-income economy with GDP per capita of nearly USD15,000. History suggests middle-income economies inevitably suffer a structural growth deceleration at some point, which brings growth down towards global averages. We continue to expect that this will keep a lid on New Zealand's export prices over the long-term unless we can diversify to other markets.

The US economy has continued to surprise. The labour market has loosened somewhat (figure 2) but is likely still too tight to be consistent with price stability; economic growth has slowed but is still above trend; and inflation has come down but is showing signs of stickiness well above the Fed's 2.0% target. US bond market pricing has commensurately removed much of the rate cuts that were priced for 2024. Like the RBNZ this week, the Fed appears to be in the 'high for longer' camp for now.

Figure 2. US Beveridge curve



Source: BLS, Bloomberg, Macrobond, ANZ Research

While we expect the US economy to slow and inflation to ease, the timing of this remains uncertain. Risks remain that global inflation hangs around longer than the RBNZ expects, despite recent modest falls in non-oil import prices. Likewise, the stabilisation of China's economy has lifted export prices, albeit from low levels. Persistent global inflation and recovering export prices risk undermining the RBNZ's efforts to lower inflation and have the potential to require further OCR hikes beyond our 5.75% peak. We agree with the RBNZ that over the medium term "downside risks around the outlook for global growth remain", but we don't think these global risks are all one-sided.



Financial markets update



	ı						
Date			Data/event				
Tue 10 Oct			Electronic Card				
(10:4			Transactions - Sep				
Wed : (10:4			Net Migration – Aug				
Thu 1			Food Price Index -				
(10:4			Sep				
Thu 1 (10:4			Rental Price Index – Sep				
Fri 13			BusinessNZ Manuf				
(10:3	0ar	n)	PMI – Sep				
Mon 1			Performance				
(10:3			Services Index – Sep				
Tue 1 (10:4			CPI – Q3				
Wed : (early			GlobalDairyTrade auction				
Fri 20 (10:4			Merchandise Trade –				
Wed 2			Sep ANZ Truckometer –				
(10:0			Sep				
Fri 27			ANZ-RM Consumer				
(10:0			Confidence - Oct				
Tue 3 (10:4			Building Permits – Sep				
Tue 3			ANZ Business				
(1:00			Outlook – Oct				
Wed :			Labour Market -				
(10:4	5ar	n)	Q3				
	5ar 5 No	n) ov					
(10:4 Mon 6 (1:00 Wed 8	5 No pm 8 No	m) ov) ov	Q3 ANZ Commodity				
(10:4 Mon 6 (1:00 Wed 8 (early	5ar 5 No pm 8 No 7 an	n) ov) ov n)	Q3 ANZ Commodity Price Index - Oct GlobalDairyTrade auction				
(10:4 Mon 6 (1:00 Wed 8 (early Wed 8	5 No pm 8 No an 8 No	n) ov) ov n)	Q3 ANZ Commodity Price Index – Oct GlobalDairyTrade auction RBNZ Inflation				
(10:4 Mon 6 (1:00 Wed 8 (early Wed 8 (10:4	5 Ac pm 8 No an 8 No 5 an	n) ov ov n) ov n)	ANZ Commodity Price Index - Oct GlobalDairyTrade auction RBNZ Inflation Expectations - Q4				
(10:4 Mon 6 (1:00) Wed 8 (early) Wed 8 (10:4 Thu 9	5 Ac pm 8 No an 8 No 5 ar	m) ov) ov n) ov m) ov m)	ANZ Commodity Price Index - Oct GlobalDairyTrade auction RBNZ Inflation Expectations - Q4 Electronic Card				
(10:4) Mon 6 (1:00) Wed 8 (early) Wed 8 (10:4) Thu 9 (10:4)	5 Ar pm 8 No 2 an 5 Ar 5 Ar 5 Ar	m) ov) ov n) ov m) ov m) ov m)	Q3 ANZ Commodity Price Index – Oct GlobalDairyTrade auction RBNZ Inflation Expectations – Q4 Electronic Card Transactions – Oct				
(10:4 Mon 6 (1:00) Wed 8 (early) Wed 8 (10:4 Thu 9	5 Ar pm 8 No 8 No 5 ar 5 Ar 5 Ar 0 No	m) ov) ov n) ov m) ov m) ov m)	ANZ Commodity Price Index - Oct GlobalDairyTrade auction RBNZ Inflation Expectations - Q4 Electronic Card				
(10:4) Mon 6 (1:00) Wed 8 (early) Wed 8 (10:4) Thu 9 (10:4) Fri 10	5ar 6 No ppm 8 No 5ar 6 No 5ar 0 No 0ar	m) ov) ov n) ov m) ov m) ov m)	ANZ Commodity Price Index - Oct GlobalDairyTrade auction RBNZ Inflation Expectations - Q4 Electronic Card Transactions - Oct BusinessNZ Manuf				
(10:4) Mon 6 (1:00) Wed 8 (early) Wed 8 (10:4) Thu 9 (10:4) Fri 10 (10:3) Mon 1 (10:3)	5ar 5 No ppm 8 No 5ar 5ar 0 No 0ar 13 No 0ar	m) ov n) ov n) ov m) ov m) ov m) ov m) ov m)	Q3 ANZ Commodity Price Index – Oct GlobalDairyTrade auction RBNZ Inflation Expectations – Q4 Electronic Card Transactions – Oct BusinessNZ Manuf PMI – Oct				
(10:4 Mon 6 (1:00 Wed 8 (10:4 Thu 9 (10:4 Fri 10 (10:3 Mon 1	5ar 5 No pm 9 an 9 No 5ar 9 No 5ar 1 No 0ar 1 Oar 4 N	m) ov n) ov n) ov m) ov m) ov m) ov m) lov n)	Q3 ANZ Commodity Price Index – Oct GlobalDairyTrade auction RBNZ Inflation Expectations – Q4 Electronic Card Transactions – Oct BusinessNZ Manuf PMI – Oct Performance				
(10:4 Mon 6 (1:00 Wed 8 (early Wed 8 (10:4 Thu 9 (10:4 Fri 10 (10:3 Mon 1 (10:3 Tue 1	5ar 5 No pm 8 No 5ar 5 No 0ar 13 No 0ar 4 No 5ar	m) ov n) ov n) ov n) ov n) ov n) ov n) lov n) lov n)	Q3 ANZ Commodity Price Index – Oct GlobalDairyTrade auction RBNZ Inflation Expectations – Q4 Electronic Card Transactions – Oct BusinessNZ Manuf PMI – Oct Performance Services Index – Oct Food Price Index –				
(10:4 Mon 6 (1:00 Wed 8 (early Wed 8 (10:4 Thu 9 (10:4 Fri 10 (10:3 Mon 1 (10:3 Tue 1 (10:4	5 Ar 5 No 9 No 9 No 5 Sar 1 No 1 Oar 1 A No 1 Oar 1 Oar 1 A No 1 Oar 1 Oar	m) n) ov n) ov m) ov m) lov m) lov n)	ANZ Commodity Price Index - Oct GlobalDairyTrade auction RBNZ Inflation Expectations - Q4 Electronic Card Transactions - Oct BusinessNZ Manuf PMI - Oct Performance Services Index - Oct Food Price Index - Oct				
(10:4 Mon 6 (1:00) Wed 8 (early Wed 8 (10:4 Thu 9 (10:3 Mon 1 (10:3 Tue 1 (10:4 Tue 1 (10:4 Wed 1 (10:4 Wed 1 (10:4 Wed 1 (10:4 (10)	5 ar 5 No pmm8 No 5 ar 9 No 5 ar 9 No 0 ar 1 3 No 0 ar 4 N 5 ar 4 N 5 ar 1 5 ar	m) by m) ov n) ov n) ov m) ov m) lov m) lov m) lov m) lov m) lov hov n) lov hov n)	ANZ Commodity Price Index - Oct GlobalDairyTrade auction RBNZ Inflation Expectations - Q4 Electronic Card Transactions - Oct BusinessNZ Manuf PMI - Oct Performance Services Index - Oct Food Price Index - Oct Rental Price Index - Oct				
(10:4 Mon 6 (1:00) Wed 8 (early Wed 8 (10:4 Thu 9 (10:3 Mon 1 (10:3 Tue 1 (10:4 Tue 1 (10:4 Wed : (10:	5 Ar Sar Sar Sar Sar Sar Sar Sar Sar Sar Sa	m) bov n) ov n) ov m) ov m) lov m) lov m) lov m) lov m) lov m)	ANZ Commodity Price Index - Oct GlobalDairyTrade auction RBNZ Inflation Expectations - Q4 Electronic Card Transactions - Oct BusinessNZ Manuf PMI - Oct Performance Services Index - Oct Food Price Index - Oct Rental Price Index - Oct Net Migration - Sep				
(10:4 Mon 6 (1:00) Wed 8 (early Wed 8 (10:4 Thu 9 (10:3 Mon 1 (10:3 Tue 1 (10:4 Tue 1 (10:4 Wed 1 (10:4 Wed 1 (10:4 Wed 1 (10:4 (10)	5 Ar 5 No 9 No 9 No 1 Sar 1 No 1 Sar 1 A No 1 Sar 1 Sar 1 Sar 1 Sar 1 Sar 1 Sar 1 Sar 1 Sar 1 Sar	m) bov cov n) co	ANZ Commodity Price Index - Oct GlobalDairyTrade auction RBNZ Inflation Expectations - Q4 Electronic Card Transactions - Oct BusinessNZ Manuf PMI - Oct Performance Services Index - Oct Food Price Index - Oct Rental Price Index - Oct				
(10:4 Mon 6 (1:00) Wed 8 (early Wed 8 (10:4 Thu 9 (10:4 Fri 10 (10:3 Tue 1 (10:4 Wed : (10:4 Tue 2 (10:4 Wed : (10	5 ar 5 No pm 8 No 5 ar 9 No 5 ar 1 No 5 ar 4 N 5 ar 4 N 5 ar 1 S 5 ar 1 N 5 ar 2 2 I	m) bov bov n) ov m) ov m) lov m) lov m) lov m) lov m) lov m) lov m) Nov m)	ANZ Commodity Price Index - Oct GlobalDairyTrade auction RBNZ Inflation Expectations - Q4 Electronic Card Transactions - Oct BusinessNZ Manuf PMI - Oct Performance Services Index - Oct Food Price Index - Oct Rental Price Index - Oct Net Migration - Sep Merchandise Trade -				
(10:4) Mon 6 (1:00) Wed 8 (early) Wed 8 (10:4) Thu 9 (10:4) Fri 10 (10:3) Mon 1 (10:4) Tue 1 (10:4) Wed 1 (10:4) Tue 2 (10:4)	5 ar 5 No pm 8 No 5 ar 9 No 5 ar 1 No 5 ar 4 N 5 ar 4 N 5 ar 1 S 5 ar 1 N 5 ar 2 2 I	m) bov bov n) ov m) ov m) lov m) lov m) lov m) lov m) lov m) lov m) Nov m)	ANZ Commodity Price Index - Oct GlobalDairyTrade auction RBNZ Inflation Expectations - Q4 Electronic Card Transactions - Oct BusinessNZ Manuf PMI - Oct Performance Services Index - Oct Food Price Index - Oct Rental Price Index - Oct Net Migration - Sep Merchandise Trade - Oct GlobalDairyTrade auction				
(10:4 Mon 6 (1:00 Wed 8 (early) Wed 8 (10:4 Thu 9 (10:4 Fri 10 (10:3 Tue 1 (10:4 Wed 10:4 Tue 2 (10:4 Wed 10:4	5 No	m) m) m) m) pov pov pov pov pov pov pov po	ANZ Commodity Price Index - Oct GlobalDairyTrade auction RBNZ Inflation Expectations - Q4 Electronic Card Transactions - Oct BusinessNZ Manuf PMI - Oct Performance Services Index - Oct Food Price Index - Oct Rental Price Index - Oct Net Migration - Sep Merchandise Trade - Oct GlobalDairyTrade auction ANZ Truckometer -				
(10:4 Mon 6 (1:00 Wed 8 (early) Wed 8 (10:4 Thu 9 (10:3 Mon 1 (10:3 Tue 1 (10:4 Wed 1 (10:4 Tue 2 (10:4 Wed 1 (10:	5 No pmm 8 No 5 Sar 1 No 5 Sar 1 No 0 Oar 1 A No 5 Sar 1 Sar	m) m) m) vov	ANZ Commodity Price Index - Oct GlobalDairyTrade auction RBNZ Inflation Expectations - Q4 Electronic Card Transactions - Oct BusinessNZ Manuf PMI - Oct Performance Services Index - Oct Food Price Index - Oct Rental Price Index - Oct Net Migration - Sep Merchandise Trade - Oct GlobalDairyTrade auction				

Interest rate markets

Interest rates moved sharply higher across the globe this week (to new cycle highs in many cases), led by the bellwether US 10yr bond yield, which reached 4.875% at one point. While that was sharply higher than where it was at the end of August (4.11%) or even the end of September (4.57%), it was a target of sorts, being exactly 75bs below the Fed's end-2023 fed funds rate dot plot. For many that may be an obscure observation, but the point is, even after the move, the US yield curve is still extremely inverted, and poised for a slowdown even if not a recession. Not surprisingly, local interest rates followed suit, led by the long end. Although the RBNZ wasn't as hawkish as we expected and markets feared, short-end rates are still pricing in another hike by April. That feels about right given that the RBNZ's next move (and the timing of it) depends on how CPI and labour market data fares, and the fact that the RBNZ apparently remains comfortable with current policy settings. We should also point out that swap rates and bond yields have again moved above our top-ofmarket forecasts (so they are under review), but our sense is that it's still far too soon to expect a sustained fall.

FX markets

The Kiwi continues to range-trade and with nothing locally to hang its hat on, as the saying goes, the focus remains on the US, with key labour market data tonight crucial for near-term direction. USD exceptionalism remains the main theme, and it is difficult to see what's going to unseat that vibe. But let's see how US data tonight (payrolls) and next week (CPI) fares.

Key data summary

RBNZ sectoral lending data – August. New housing lending is improving; business lending still in decline.

Building Permits – August. -6.7% m/m s.a. Continued recent falls.

NZIER Quarterly Survey of Business Opinion – Q3. Downbeat, but labour is easier to find, and pricing and cost measures are easing. Migration or RBNZ?

GlobalDairyTrade auction. The Global Dairy Trade Price Index lifted 4.4% to an average price of USD3,104/t. The results indicate there is sufficient demand to accommodate the seasonal peak in the volume of product on offer.

RBNZ OCR Review – October. "The Committee agreed that interest rates may need to remain at a restrictive level for a more sustained period of time". See our Review.

ANZ Commodity Price Index – September. The ANZ World Commodity Price Index rose 1.3% after trending lower in the previous three months.

The week ahead

Electronic Card Transactions – September (Tuesday 10 October, 10:45am). We're expecting moderation, after last month's 0.6% m/m rise.

Net Migration – August (Wednesday 11 October, 10:45am). Will we reach 100,000 net migrants?

Food Prices – September (Thursday 12 October, 10:45am). We've pencilled in a seasonal 0.3% m/m fall in food prices.

Rental Price Index – September (Thursday 12 October, 10:45am). We've pencilled in a 0.4% m/m rise in the stock measure of rents.

Manufacturing PMI – September (Friday 13 October, 10:30am). Has remained puzzlingly low versus ANZ Business Outlook. Looking for a lift.

REINZ House Prices – September (10-17 October, 9:00am). We expect a further rise in seasonally adjusted terms. See our latest Property Focus.



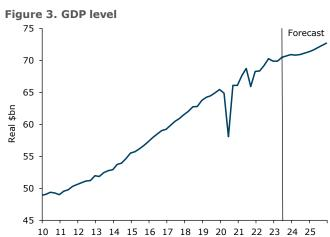
Key forecasts and rates

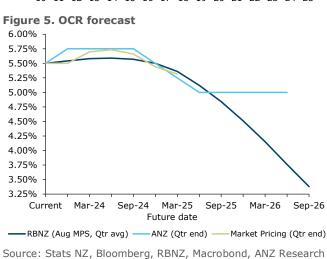
			Forecast (end month)						
FX rates	Aug-23	Sep-23	Today	Dec-23	Mar-24	Jun-24	Sep-24	Dec-24	Mar-25
NZD/USD	0.594	0.600	0.597	0.590	0.610	0.610	0.620	0.630	0.630
NZD/AUD	0.919	0.932	0.937	0.908	0.897	0.897	0.886	0.875	0.875
NZD/EUR	0.547	0.567	0.565	0.541	0.550	0.540	0.544	0.543	0.543
NZD/JPY	86.7	89.6	88.6	85.6	85.4	83.0	81.8	80.6	80.6
NZD/GBP	0.469	0.492	0.489	0.465	0.473	0.462	0.463	0.463	0.463
NZ\$ TWI	69.8	71.5	70.9	68.7	69.8	69.1	69.4	69.5	69.4
Interest rates	Aug-23	Sep-23	Today	Dec-23	Mar-24	Jun-24	Sep-24	Dec-24	Mar-25
NZ OCR	5.50	5.50	5.50	5.75	5.75	5.75	5.75	5.50	5.25
NZ 90 day bill	5.65	5.74	5.70	5.95	6.00	5.93	5.78	5.68	5.58
NZ 2-yr swap	5.44	5.72	5.71	5.70	5.60	5.44	5.32	5.17	5.08
NZ 10-yr bond	4.87	5.31	5.51	5.25	5.25	5.25	5.25	5.00	5.00

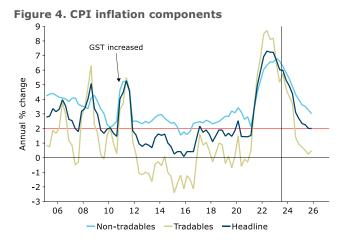
Economic forecasts

	Jun-23	Sep-23	Dec-23	Mar-24	Jun-24	Sep-24	Dec-24	Mar-25	Jun-25
GDP (% qoq)	0.9	0.3	0.3	-0.1	0.1	0.3	0.3	0.4	0.5
GDP (% yoy)	1.8	0.6	1.5	1.4	0.6	0.6	0.6	1.1	1.5
CPI (% qoq)	1.1	2.1	0.8	0.8	0.6	0.9	0.4	0.6	0.4
CPI (% yoy)	6.0	6.0	5.3	4.9	4.4	3.1	2.7	2.3	2.3
Employment (% qoq)	1.0	0.2	0.0	-0.2	0.1	0.2	0.2	0.3	0.3
Employment (% yoy)	4.0	2.9	2.3	1.0	0.1	0.1	0.3	0.8	1.0
Unemployment Rate (% sa)	3.6	3.9	4.2	4.6	4.7	4.8	4.9	5.1	5.1

Figures in bold are forecasts. mom: Month-on-Month; qoq: Quarter-on-Quarter; yoy: Year-on-Year. Click here for full ANZ forecasts











Contact us

Meet the team

We welcome your questions and feedback. Click here for more information about our team.



Sharon Zollner Chief Economist Follow Sharon on X @sharon_zollner

Telephone: +64 9 357 4094 Email: sharon.zollner@anz.com General enquiries: research@anz.com

Follow ANZ Research (global)



David Croy Senior Strategist

Market developments, interest rates, FX, unconventional monetary policy, liaison with market participants.

Telephone: +64 4 576 1022 Email: david.croy@anz.com



Susan Kilsby Agricultural Economist

Primary industry developments and outlook, structural change and regulation, liaison with industry.

Telephone: +64 21 633 469 Email: susan.kilsby@anz.com



Miles Workman Senior Economist

Macroeconomic forecast coordinator, fiscal policy, economic risk assessment and credit developments.

Telephone: +64 21 661 792 Email: miles.workman@anz.com



Henry Russell Economist

Macroeconomic forecasting, economic developments, labour market dynamics, inflation and monetary policy.

Telephone: +64 21 629 553 Email: henry.russell@anz.com



Andre Castaing Economist

Macroeconomic forecasting, economic developments and housing.

Telephone: +64 21 199 8718 Email: andre.castaing@anz.com



Kyle UerataEconomic Statistician

Economic statistics, ANZ proprietary data (including ANZ Business Outlook), data capability and infrastructure.

Telephone: +64 21 633 894 Email: kyle.uerata@anz.com



Natalie Denne PA / Desktop Publisher

Business management, general enquiries, mailing lists, publications, chief economist's diany

Telephone: +64 21 253 6808 Email: natalie.denne@anz.com

Important notice

Last updated: 18 April 2023

The opinions and research contained in this document (which may be in the form of text, image, video or audio) are (a) not personal financial advice nor financial advice about any product or service; (b) provided for information only; and (c) intended to be general in nature and do not take into account your financial situation or goals.

This document may be restricted by law in certain jurisdictions. Persons who receive this document must inform themselves about and observe all relevant restrictions.

Disclaimer for all jurisdictions: This document is prepared by ANZ Bank New Zealand Limited (ANZ Centre, 23-29 Albert Street, Auckland 1010, New Zealand). This document is distributed in your country/region by Australia and New Zealand Banking Group Limited (ABN11 005 357 522) (ANZ), a company incorporated in Australia or (if otherwise stated), by its subsidiary or branch (herein collectively referred to as **ANZ Group**). The views expressed in this document are those of ANZ Economics and Markets Research, an independent research team of ANZ Bank New Zealand Limited.

This document is distributed on the basis that it is only for the information of the specified recipient or permitted user of the relevant website (**recipients**).

This document is solely for informational purposes and nothing contained within is intended to be an invitation, solicitation or offer by ANZ Group to sell, or buy, receive or provide any product or service, or to participate in a particular trading strategy.

Distribution of this document to you is only as may be permissible by the laws of your jurisdiction, and is not directed to or intended for distribution or use by recipients resident or located in jurisdictions where its use or distribution would be contrary to those laws or regulations, or in jurisdictions where ANZ Group would be subject to additional licensing or registration requirements. Further, any products and services mentioned in this document may not be available in all countries.

ANZ Group in no way provides any personal financial, legal, taxation or investment advice to you in connection with any product or service discussed in this document. Before making any investment decision, recipients should seek independent financial, legal, tax and other relevant advice having regard to their particular circumstances.

Whilst care has been taken in the preparation of this document and the information contained within is believed to be accurate, ANZ Group does not represent or warrant the accuracy or completeness of the information, except with respect to information concerning ANZ Group. Further, ANZ Group does not accept any responsibility to inform you of any matter that subsequently comes to its notice, which may affect the accuracy of the information in this document.

Preparation of this document and the opinions expressed in it may involve material elements of subjective judgement and analysis. Unless specifically stated otherwise: they are current on the date of this document and are subject to change without notice; and, all price information is indicative only. Any opinions expressed in this document are subject to change at any time without notice.

ANZ Group does not guarantee the performance of any product mentioned in this document. All investments entail a risk and may result in both profits and losses. Past performance is not necessarily an indicator of future performance. Any products and services described in this document may not be suitable for all investors, and transacting in these products or services may be considered risky.

ANZ Group expressly disclaims any responsibility and shall not be liable for any loss, damage, claim, liability, proceedings, cost or expense (**Liability**) arising directly or indirectly and whether in tort (including negligence), contract, equity or otherwise out of or in connection with this document to the extent permissible under relevant law. Please note, the contents of this document have not been reviewed by any regulatory body or authority in any jurisdiction.

ANZ Group may have an interest in the subject matter of this document. They may receive fees from customers for dealing in any products or services described in this document, and their staff and introducers of business may share in such fees or remuneration that may be influenced by total sales, at all times received and/or apportioned in accordance with local regulatory requirements. Further, they or their customers may have or have had interests or long or short positions in any products or services described in this document, and may at any time make purchases and/or sales in them as principal or agent, as well as act (or have acted) as a market maker in such products. This document is published in accordance with ANZ Group's policies on conflicts of interest and ANZ Group maintains appropriate information barriers to control the flow of information between businesses within the group.

Your ANZ Group point of contact can assist with any questions about this document including for further information on these disclosures of interest.

Australia. ANZ holds an Australian Financial Services licence no. 234527. For a copy of ANZ's Financial Services Guide please click here or request from your ANZ point of contact.

Brazil. This document is distributed on a cross border basis and only following request by the recipient. No securities are being offered or sold in Brazil under this document, and no securities have been and will not be registered with the Securities Commission - CVM. **Brunei, Japan, Kuwait, Malaysia, Switzerland, Taiwan.** This document is distributed in each of these jurisdictions by ANZ on a cross-border basis.

Cambodia. The information contained in this document is confidential and is provided solely for your use upon your request. This does not constitute or form part of an offer or solicitation of any offer to engage services, nor should it or any part of it form the basis of, or be relied in any connection with, any contract or commitment whatsoever. ANZ does not have a licence to undertake banking operations or securities business or similar business, in Cambodia. By requesting financial services from ANZ, you agree, represent and warrant that you are engaging our services wholly outside of Cambodia and subject to the laws of the contract governing the terms of our engagement.

Canada. This document is general information only, is intended for institutional use only – not retail, and is not meant to be tailored to the needs and circumstances of any recipient. In addition, this document is not intended to be an offer or solicitation to purchase or sell any security or other financial instrument or to employ a specific investment strategy.

Chile. You understand and agree that ANZ is not regulated by Chilean Authorities and that the provision of this document is not subject to any Chilean supervision and is not guaranteed by any regulatory or governmental agency in Chile.

Fiji. For Fiji regulatory purposes, this document and any views and recommendations are not to be deemed as investment advice. Fiji investors must seek licensed professional advice should they wish to make any investment in relation to this document.

Hong Kong. This document is issued or distributed in Hong Kong by the Hong Kong branch of ANZ, which is registered at the Hong Kong Monetary Authority to conduct Type 1 (dealing in securities), Type 4 (advising on securities) and Type 6 (advising on corporate finance) regulated activities. The contents of this document have not been reviewed by any regulatory authority in Hong Kong. If you are in any doubt about any of the contents of this document, you should obtain independent professional advice.

India. If this document is received in India, only you (the specified recipient) may print it provided that before doing so, you specify on it your name and place of printing.

Israel. ANZ is not a holder of a licence granted in Israel pursuant to the Regulation of Investment Advising, Investment Marketing and Portfolio Management Law, 1995 ("Investment Advice Law") and does not hold the insurance coverage required of a licensee pursuant to the Investment Advice Law. This publication has been prepared exclusively for Qualified Clients as such term is defined in the First Schedule to the Investment Advice Law. As a prerequisite to the receipt of a copy of this publication a recipient will be required to provide confirmation and evidence that it is a Qualified Client. Nothing in this publication should be considered Investment Advice or Investment Marketing as defined in the Investment Advice Law. Recipients are encouraged to seek competent investment advice from a locally licensed investment adviser prior to making any investment.

Macau. Click here to read the disclaimer for all jurisdictions in Mandarin. 澳门. 点击此处阅读所有司法管辖区的免责声明的中文版。

Myanmar. This document is intended to be general and part of ANZ's customer service and marketing activities when implementing its functions as a licensed bank. This document is not Securities Investment Advice (as that term is defined in the Myanmar Securities Transaction Law 2013).

Important notice

New Zealand. This document is distributed in New Zealand by ANZ Bank New Zealand Limited. The material is for information purposes only and is not financial advice about any product or service. We recommend you seek advice about your financial situation and goals before acquiring or disposing of (or not acquiring or disposing of) a financial product.

Oman. ANZ neither has a registered business presence nor a representative office in Oman and does not undertake banking business or provide financial services in Oman. Consequently ANZ is not regulated by either the Central Bank of Oman (**CBO**) or Oman's Capital Market Authority (**CMA**). The information contained in this document is for discussion purposes only and neither constitutes an offer of securities in Oman as contemplated by the Commercial Companies Law of Oman (Royal Decree 4/74) or the Capital Market Law of Oman (Royal Decree 80/98), nor does it constitute an offer to sell, or the solicitation of any offer to buy non-Omani securities in Oman as contemplated by Article 139 of the Executive Regulations to the Capital Market Law (issued vide CMA Decision 1/2009). ANZ does not solicit business in Oman and the only circumstances in which ANZ sends information or material describing financial products or financial services to recipients in Oman, is where such information or material has been requested from ANZ and the recipient understands, acknowledges and agrees that this document has not been approved by the CBO, the CMA or any other regulatory body or authority in Oman. ANZ does not market, offer, sell or distribute any financial or investment products or services in Oman and no subscription to any securities, products or financial services may or will be consummated within Oman. Nothing contained in this document is intended to constitute Omani investment, legal, tax, accounting or other professional advice.

People's Republic of China (PRC). This document may be distributed by either ANZ or Australia and New Zealand Bank (China) Company Limited (**ANZ China**). Recipients must comply with all applicable laws and regulations of PRC, including any prohibitions on speculative transactions and CNY/CNH arbitrage trading. If this document is distributed by ANZ or an Affiliate (other than ANZ China), the following statement and the text below is applicable: No action has been taken by ANZ or any affiliate which would permit a public offering of any products or services of such an entity or distribution or re-distribution of this document in the PRC. So, the products and services of such entities are not being offered or sold within the PRC by means of this document or any other document. This document may not be distributed, re-distributed or published in the PRC, except under circumstances that will result in compliance with any applicable laws and regulations. If and when the material accompanying this document relates to the products and/or services of ANZ China, the following statement and the text below is applicable: This document is distributed by ANZ China in the Mainland of the PRC.

Peru. The information contained in this document has not been, and will not be, registered with or approved by the Peruvian Superintendency of the Securities Market (Superintendencia del Mercado de Valores, **SMV**) or the Lima Stock Exchange (Bolsa de Valores de Lima, **BVL**) or under the Peruvian Securities Market Law (Legislative Decree 6 861), and will not be subject to Peruvian laws applicable to public offerings in Peru. To the extent this information refers to any securities or interests, it should be noted the securities or interests may not be offered or sold in Peru, except if (i) such securities or interests were previously registered with the Peruvian Superintendency of the Securities Market, or (ii) such offering is considered a private offering in Peru under the securities laws and regulation of Peru. **Qatar.** This document has not been, and will not be:

- lodged or registered with, or reviewed or approved by, the Qatar Central Bank (QCB), the Qatar Financial Centre (QFC) Authority, QFC Regulatory Authority or any other authority in the State of Qatar (Qatar); or
- authorised or licensed for distribution in Qatar, and the information contained in this document does not, and is not intended to, constitute a public offer or other invitation in respect of securities in Qatar or the QFC.

The financial products or services described in this document have not been, and will not be:

- · registered with the QCB, QFC Authority, QFC Regulatory Authority or any other governmental authority in Qatar; or
- · authorised or licensed for offering, marketing, issue or sale, directly or indirectly, in Qatar.

Accordingly, the financial products or services described in this document are not being, and will not be, offered, issued or sold in Qatar, and this document is not being, and will not be, distributed in Qatar. The offering, marketing, issue and sale of the financial products or services described in this document and distribution of this document is being made in, and is subject to the laws, regulations and rules of, jurisdictions outside of Qatar and the QFC. Recipients of this document must abide by this restriction and not distribute this document in breach of this restriction. This document is being sent/issued to a limited number of institutional and/or sophisticated investors (i) upon their request and confirmation that they understand the statements above; and (ii) on the condition that it will not be provided to any person other than the original recipient, and is not for general circulation and may not be reproduced or used for any other purpose.

Singapore. To the extent that this document contains any statements of opinion and/or recommendations related to an investment product or class of investment product (as defined in the Financial Advisers Act 2001), this document is distributed in Singapore by ANZ solely for the information of "accredited investors", "expert investors" or (as the case may be) "institutional investors" (each term as defined in the Securities and Futures Act 2001 of Singapore). ANZ is licensed in Singapore under the Banking Act 1970 of Singapore and is exempted from holding a financial adviser's licence under Section 23(1)(a) of the Financial Advisers Act 2001 of Singapore. In respect of any matters arising from, or in connection with, the distribution of this document in Singapore, please speak to your usual ANZ contact in Singapore.

United Arab Emirates (UAE). This document is distributed in the UAE or the Dubai International Financial Centre (**DIFC**) (as applicable) by ANZ. This document does not, and is not intended to constitute: (a) an offer of securities anywhere in the UAE; (b) the carrying on or engagement in banking, financial and/or investment consultation business in the UAE under the rules and regulations made by the Central Bank of the UAE, the Emirates Securities and Commodities Authority or the UAE Ministry of Economy; (c) an offer of securities within the meaning of the Dubai International Financial Centre Markets Law (**DIFCML**) No. 12 of 2004; and (d) a financial promotion, as defined under the DIFCML No. 1 of 200. ANZ DIFC Branch is regulated by the Dubai Financial Services Authority (**DFSA**). The financial products or services described in this document are only available to persons who qualify as "Professional Clients" or "Market Counterparty" in accordance with the provisions of the DFSA rules.

United Kingdom. This document is distributed in the United Kingdom by Australia and New Zealand Banking Group Limited (**ANZ**) solely for the information of persons who would come within the Financial Conduct Authority (**FCA**) definition of "eligible counterparty" or "professional client". It is not intended for and must not be distributed to any person who would come within the FCA definition of "retail client". Nothing here excludes or restricts any duty or liability to a customer which ANZ may have under the UK Financial Services and Markets Act 2000 or under the regulatory system as defined in the Rules of the Prudential Regulation Authority (**PRA**) and the FCA. ANZ considers this document to constitute an Acceptable Minor Non-Monetary Benefits (**AMNMB**) under the relevant inducement rules of the FCA. ANZ is authorised in the United Kingdom by the PRA and is subject to regulation by the FCA and limited regulation by the PRA. Details about the extent of our regulation by the PRA are available from us on request.

United States. Except where this is a FX-related document, this document is distributed in the United States by ANZ Securities, Inc. (**ANZ SI**) which is a member of the Financial Regulatory Authority (**FINRA**) (www.finra.org) and registered with the SEC. ANZSI's address is 277 Park Avenue, 31st Floor, New York, NY 10172, USA (Tel: +1 212 801 9160 Fax: +1 212 801 9163). ANZSI accepts responsibility for its content. Information on any securities referred to in this document may be obtained from ANZSI upon request. This document or material is intended for institutional use only – not retail. If you are an institutional customer wishing to effect transactions in any securities referred to in this document you must contact ANZSI, not its affiliates. ANZSI is authorised as a broker-dealer only for institutional customers, not for US Persons (as "US person" is defined in Regulation S under the US Securities Act of 1933, as amended) who are individuals. If you have registered to use our website or have otherwise received this document and are a US Person who is an individual: to avoid loss, you should cease to use our website by unsubscribing or should notify the sender and you should not act on the contents of this document in any way. Non-U.S. analysts may not be associated persons of ANZSI and therefore may not be subject to FINRA Rule 2242 restrictions on communications with the subject company, public appearances and trading securities held by the analysts. Where this is a FX-related document, it is distributed in the United States by ANZ's New York Branch, which is also located at 277 Park Avenue, 31st Floor, New York, NY 10172, USA (Tel: +1 212 801 916 0 Fax: +1 212 801 9163).

Vietnam. This document is distributed in Vietnam by ANZ or ANZ Bank (Vietnam) Limited, a subsidiary of ANZ.