5 . 37 sha.ba

03

\$

# New Zealand Property Focus Not a straight line

£

45% 18% 39% 56%



March 2023

\$ 10.4



# Global financial markets are transitioning a wobbly period...



The failure of a couple of US regional banks shows the path of monetary tightening can get bumpy

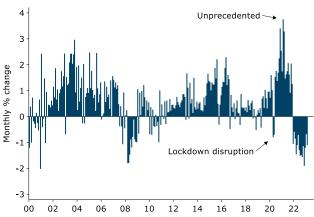


Wobbles extending to Europe have also put global markets on tenterhooks

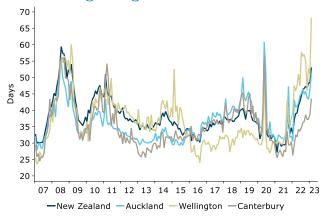


NZ banks are well capitalised, and our forecast assumes global wobbles largely resolve

# House prices remain in an orderly decline

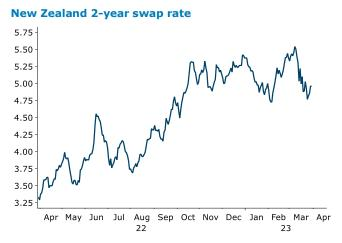


### ...and so does the fact that houses are taking longer to sell

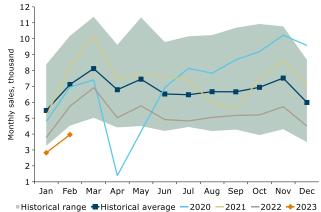


## ---And that's contributed to

volatility in NZ markets too



# Weak house sales point to softer prices in the near term...



# We maintain our OCR and house price forecasts



House prices are expected to fall 22% from their November 2021 peak (they are currently down a little more than 16%)

The OCR is expected to peak at 5.25% in May



But we have made small tweaks to other macro forecasts reflecting recent weather impacts

Source: REINZ, Bloomberg, Macrobond, ANZ Research

This is not personal advice nor financial advice about any product or service. The opinions and research contained in this document are provided for information only, are intended to be general in nature and do not take into account your financial situation or goals. Please refer to the Important Notice.





## Contact

Sharon Zollner, Miles Workman, or David Croy for more details. See page 10

### INSIDE

At a glance	2
Forecast Update	2
Property Focus	4
Regional Housing Market Indicators	7
Mortgage Borrowing Strategy	8
Weekly Mortgage Repayment Table	9
Mortgage Rate Forecasts	9
Economic Forecasts	9
Important Notice	11

ISSN 2624-0629

Publication date: 30 March 2023

### Summary

Our monthly *Property Focus* publication provides an independent appraisal of recent developments in the residential property market.

### Property Focus

2023 is turning out to be yet another year fated to be 'interesting' economically: January brought flooding, February brought cyclone Gabrielle, and March delivered global banking sector wobbles. This month we provide an update on how we've factored recent weather events into our outlook (spoiler alert: these are very uncertain), and also discuss the possible ways in which a global financial shock could impact the New Zealand housing market and broader economy. The potential impacts of recent financial market wobbles range from 'complete game changer' (ie if they are the beginning some something much larger) to 'a relatively small blip in the road'. Without convincing information to suggest otherwise, our forecast assumes the latter. However, even if the wheels stay firmly on, global financial market woes could well mean tighter credit conditions for a given level of the OCR, meaning it's difficult in this environment to focus only on upside inflation risks when discussing risks to our OCR call (for a peak of 5.25%). Market pricing has certainly shifted lower (a loosening in financial conditions all else equal), but that could all change in a number of days. See our Property Focus.

### Mortgage borrowing strategy

Mortgage rates are little changed on average across the big-4 banks over the past month. Borrowers still face a very flat fixed mortgage curve, with just 0.21% pts separating the lowest rate (the 6.51% 2yr) from the highest rate (the 6.72% 4yr). That leaves the choice of what term to choose largely dependent on whether one thinks that wholesale interest rates have peaked (which might end up being true if a credit crunch is on the way) or will rise further (which might end up being true if inflation remains stubbornly high). Financial markets are grappling with these scenarios too; hence recent volatility. We think both scenarios are plausible. But if a credit crunch does occur, falling wholesale rates may be offset by wider funding spreads, meaning mortgage rates may not in fact fall, as we discuss on page 5. For that reason, it may be worth considering fixing a portion of debt for a little longer than usual. See our Mortgage Borrowing Strategy.



### Summary

2023 is turning out to be yet another year fated to be 'interesting' economically: January brought flooding, February brought cyclone Gabrielle, and March delivered global banking sector wobbles. This month we provide an update on how we've factored recent weather events into our outlook (spoiler alert: these are very uncertain), and also discuss the possible ways in which a global financial shock could impact the New Zealand housing market and broader economy. The potential impacts of recent financial market wobbles range from 'complete game changer' (ie if they are the beginning some something much larger) to 'a relatively small blip in the road'. Without convincing information to suggest otherwise, our forecast assumes the latter. However, even if the wheels stay firmly on, global financial market woes could well mean tighter credit conditions for a given level of the OCR, meaning it's difficult in this environment to focus only on upside inflation risks when discussing risks to our OCR call (for a peak of 5.25%). Market pricing has certainly shifted lower (a loosening in financial conditions all else equal), but that could all change in a number of days.

### Not a straight line

We'll always take the opportunity to highlight just how uncertain house price forecasts tend to be, and three months into 2023 we've already had some major events that present varying challenges to the forecast:

- Domestically, recent weather events represent a relatively small negative housing supply shock (but a huge shock in severely impacted areas), skewing the balance of risks towards higher-than-otherwise residential investment demand, rents (and CPI inflation more broadly), and interest rates. The implication for house prices is more ambiguous (we're assuming no impact) as negative supply implications meet upside interest rate risk (all else equal). Importantly, weather-related impacts do not look like they'll be a game changer for broader economic and housing momentum.
- Globally, the collapse of a couple of regional US banks and the spread of banking sector wobbles into Europe highlight that the path of global monetary tightening is unlikely to be smooth. It's too early to say how global markets will evolve, but we're keeping a watchful eye on developments. The New Zealand banking system is well capitalised and robust, but as a small open economy we can't hide from global shocks.

### **Update on weather-related impacts**

We discussed some of the potential impacts of recent weather events on the housing market last month, hoping that by the time the March Property Focus was due, we'd have a clearer picture of what this might mean for the outlook. But alas, the implications are only slightly less murky than a month ago. We have, however, attempted to incorporate some impacts into our macroeconomic forecasts. These include:

- a little more economic activity over the next couple of years than otherwise (as demand to repair, rebuild and replace damaged property provides a bump). This includes a little more residential investment activity than otherwise, but this is only a small offset to the impact of higher interest rates on construction.
- A wider-for-longer current account deficit, driven largely by the fact that the cyclone has wiped out hundreds of millions in export earnings and imports of goods will be higher as damaged property from laptops to cars are replaced. But again, these impacts are not enough to change the broader narrative that the current account deficit will narrow as services exports (chiefly tourism and education) continue to recover.
- A bit more CPI inflation over the year ahead, with risks tilted towards this being a little more persistent than expected.
- And, all else equal, fresh upside risks to the interest rate outlook (ie if the inflationary implications become more entrenched in wage and price setting behaviour, the RBNZ will need to respond).

When it comes to the housing market, given the affected regions represent only a small share of the national market, the upside interest rate risks could end up dominating. That is, NZ-wide housing outcomes could end up softer than otherwise should upside CPI inflation risks materialise, causing CPI to become more entrenched and therefore warranting a response from the RBNZ. While higher rates might sound like a double whammy for those hit hardest by recent weather events, the rebuild will require economic resource (labour and materials), and at the moment there isn't much spare to go around. The higher OCR will free up resource for the eventual rebuild by reducing residential construction demand more broadly.

For more detail on these impacts, see this Forecast Update note. The elevator pitch: impacts are still rather uncertain, but compared to the broad economic cycle (and uncertainty around this) these events do not appear to be a game-changer at the national level. Impacts will, however, be very acute across those regions most impacted.



## Global financial markets have become a little wobbly. How could that impact NZ housing?

Financial market volatility has lifted sharply in recent weeks in the wake of bank collapses in the US and as contagion later spread to Switzerland. Policy makers and regulators alike have stepped up to contain systemic risk in the financial system, but **it's still** too early to know if this saga is near being contained, or if further wobbles are yet to come. Whether or not the current situation significantly worsens depends on whether we see wobbles among globally systemically important banks, and/or if these events lead to a broader shock to confidence in the financial system.

For NZ housing (and the economy more broadly), the potential impacts of these events stem largely from two channels: the direct and indirect impacts on credit conditions, and the direct and indirect impacts on the real economy (with plenty of overlap between the two). But as we highlight below, there are many moving parts and potential offsets (depending on the magnitude of the shock – which is still unknown).

**Credit conditions:** Housing and residential construction sit at the more interest-rate-sensitive end of the spectrum. But it's not just the OCR that determines credit conditions for these (and other) pockets of the economy. Changes in the pricing of risk can move the dial, and global financial market wobbles can be the catalyst for adjustment, impacting not only domestic risk perceptions, but also the 'risk premium' a small open economy tends to acquire when it's flapping in the winds of global markets.

In reality, risk is priced across many different dimensions, such as specific business risk, financial risk, exchange rate risk, liquidity risk, and other country-specific risks (such as **a country's net external position**). Another way to think about this is that changes in risk perceptions can:

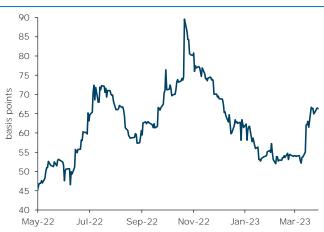
- impact the cost that banks have to pay when they source funding to lend to their customers;
- impact the availability of that funding (meaning a lower-than-otherwise supply of credit for a given level of demand); and
- impact how banks allocate credit (for example, if a certain industry is facing significant challenges to its longer-run viability, banks may not deem it feasible to extend credit to that industry).

We are now deep within the realm of **the RBNZ's** regulatory framework, such as bank capital requirements, which are designed to keep the system resilient through events such as these. But **there's no** such thing as a free lunch: higher bank capital requirements, for example, can curtail credit allocation **to 'riskier' projects,** and increase bank funding costs (ie credit is harder to get than otherwise and may come at a higher cost to the borrower). But NZ regulators have decided that's a cost worth paying, and now, as the global financial system wobbles, NZ will hopefully see some benefit via a lower-than-otherwise susceptibility to contagion. For more on how the RBNZ ensures financial stability, visit their website.

All in all, the credit conditions channel means that for a given level of the OCR, credit conditions may be tighter than otherwise when an adverse financial shock comes along. This might manifest in higher-than-otherwise interest rates (eg via higher funding costs), or lower-than-otherwise credit availability (or both).

The spread on credit default swaps (or CDSs) – which are actively traded by market participants looking to hedge against the default of a particular borrower – can provide useful signals, as they tend to move up and down with actual funding spreads. These have widened for many banks around the world in the wake of recent banking wobbles in the US and Europe, but as figure 1 shows, so far the impact on Australasian banks has been pretty mild. Some widening has occurred, but spreads have only unwound gains seen since the end of last year. But the jump was sudden and we will be watching spreads very closely over coming months.

### Figure 1. ANZ's 5yr USD CDS spread



Source: Bloomberg, ANZ Research

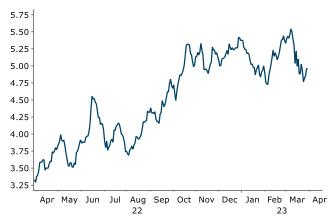
On the flip side, financial market wobbles can cause wholesale markets to reassess the outlook for monetary policy. And that makes a lot of sense:

- financial conditions could be about to become tighter than otherwise, meaning the OCR won't need to go as high to get the same desired impact, and/or
- the probability of a 'tail end' (high impact, low probability) financial shock is deemed greater, and if it were to materialise (in a deflationary way), rate cuts could be on the cards.

**Property Focus** 



Figure 2. New Zealand 2yr swap rate (the base rate which most banks use to price 2yr fixed mortgages)



Source: Bloomberg, Macrobond, ANZ Research

But what happens if NZ remains relatively isolated from these global events and/or they get resolved relatively quickly without creating a meaningful and sustained tightening in financial conditions? That would mean that the repricing in wholesale markets that we've seen recently (figure 2) isn't justified, and in fact has been a relative easing in monetary conditions versus what the RBNZ is trying to engineer. In this scenario this should correct in time, with markets expecting a higher OCR once it's clear inflation pressures are set to remain too high for too long and the RBNZ will deal to that, but in the interim we're left with interest rates taking longer than they should to get to appropriately restrictive levels, possibly meaning that rates need to stay high for longer. So on the one hand, a financial shock (if it is meaningful and sustained) may mean the OCR doesn't have to do as much work as otherwise, but if the financial shock turns out to be small and contained (ie not really a 'shock' so much as a 'scare'), it may mean the OCR has to do more (because adaptive wage and price setting behaviour has been given more time to get under the fingernails of the economy).

**Real economy impacts:** Credit conditions certainly influence the real economy in a direct sense, as the price or availability of credit changes the calculus of borrowing for households and businesses. However, financial market wobbles can have indirect economic impacts too, including hurting household and business confidence, and thus further reducing appetite to hire, invest, and spend.

On its own, the 'confidence channel' can be a very potent driver of economic outcomes, but when it extends to include a generalised pessimism around the underlying health of the financial system, it can become extremely potent – that's when it can start to further impact bank funding (eg a run on bank deposits), and in extreme cases, bank solvency. Even if such problems remain far from our shores, they could have significant impacts on NZ's national income. A large global financial market shock could lead to a "hard landing" for the global economy and a sharp decline in demand for New Zealand's exports, resulting in a decline in the terms of trade (the ratio of export prices relative to import prices) and hindering the international tourism recovery. That would be a very unwelcome development from an external balance perspective. New Zealand's current account deficit is already raising eyebrows among sovereign credit rating agencies, who may eventually officially declare NZ as a higher credit risk than previously (a ratings downgrade).

## So what does it all mean for the housing outlook?

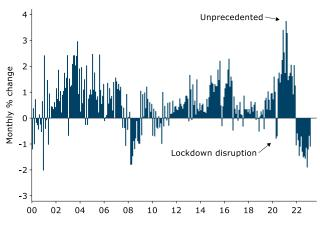
At this early stage, it could mean nothing, it could be a complete game changer (for both housing and the broader economy), or it could end up being something in between. Our current working assumption is closer **to the `nothing' camp, but the `somewhere in between'** scenario is looking more and more possible.

But for now, we're not factoring any impacts into our forecasts, and maintain both our OCR call (for a peak of 5.25% come May – although we are no longer characterising near-term **risks as 'c**learly to the **upside'), and our** house price assumption for a 22% peak-to-trough decline.

The recent housing data pulse remains broadly consistent with our view:

Prices fell a further 1.1% m/m in February (figure 3), marking a 15<sup>th</sup> consecutive monthly decline that's so far taken prices a little more than 16% below their late 2021 peak.

#### Figure 3. House price index



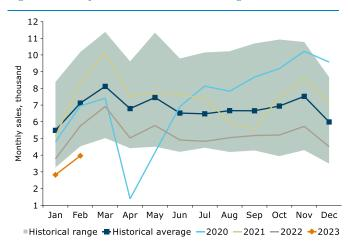
Source: REINZ, Macrobond, ANZ Research

• Sales contracted 11.4% m/m on a seasonally adjusted basis. Sales tend to provide around a three-month lead on prices, and the fact that both

### Property Focus

January and February recorded their weakest-ever level of sales (figure 4) for these months (in data going back to the early 1990s), suggests price momentum isn't about to turn a corner.





Source: REINZ, Macrobond, ANZ Research

• The number of days it takes to sell a house can be a good indicator of how much heat is in the market, and at 53 days in February (seasonally adjusted) the signal is ice cold! And it's not just cyclone/flooding impacts: look at Wellington (figure 5).





Source: REINZ, Macrobond, ANZ Research

All up, there simply isn't enough concrete information in recent developments to move the dial on our housing outlook. And the housing market data continue to evolve consistently with our forecast. But the risk that the housing market (or the broader economy for that matter) doesn't go the way we expect is growing. Whether that's slightly tighter credit conditions than otherwise (for a given level of the OCR) or something much nastier is yet to be determined. Economic cycles don't tend to end in a soft controlled way, but they also don't tend to end in a predictable way.

#### Housing market indicators for February 2023 (based on REINZ data seasonally adjusted by ANZ Research)

	Med	ian house pr	ice	House pri	ice index	# of	Monthly	Average
	Level	Annual % change	3-mth % change	Annual % change	3-mth % change	monthly sales	% change	days to sell
Northland	\$689,435	-8.6	-5.0	-12.3	-5.8	109	-13%	74
Auckland	\$1,013,343	-15.2	-4.1	-16.9	-4.1	1,290	-23%	51
Waikato	\$768,141	-7.3	-2.4	-10.8	-3.0	379	-16%	62
Bay of Plenty	\$798,890	-15.2	-4.6	-12.3	-3.3	242	-15%	63
Gisborne	\$564,489	-18.7	O.4	-11.2	-2.8	23	-33%	46
Hawke's Bay	\$662,875	-17.4	-4.4	-11.2	-2.8	118	-24%	62
Manawatu-Whanganui	\$535,599	-11.4	-2.9	-15.9	-4.1	214	-15%	56
Taranaki	\$568,285	-12.3	-0.8	-8.0	-2.6	114	+2%	61
Wellington	\$745,781	-20.5	-5.0	-20.3	-4.5	443	-17%	68
Tasman, Nelson & Marlborough	\$730,643	-7.5	-3.8			153	-8%	59
Canterbury	\$653,442	-6.9	-1.0	-8.9	-1.9	673	-2%	44
Otago	\$677,670	-13.8	-1.1	-6.2	-2.8	246	-16%	59
West Coast	\$282,129	-16.7	-13.7	-8.5	-2.1	27	-17%	38
Southland	\$432,625	-9.6	-3.4	-6.0	-2.2	94	-15%	49
New Zealand	\$766,955	-13.9	-3.1	-14.2	-3.6	4,139	-11%	53



This is not financial advice about any product or service. The opinions and research contained in this document are provided for information only, are intended to be general in nature and do not take into account your financial situation or goals. Please refer to the Important Notice.

### Summary

Mortgage rates are little changed on average across the big-4 banks over the past month. Borrowers still face a very flat fixed mortgage curve, with just 0.21% pts separating the lowest rate (the 6.51% 2yr) from the highest rate (the 6.72% 4yr). That leaves the choice of what term to choose largely dependent on whether one thinks that wholesale interest rates have peaked (which might end up being true if a credit crunch is on the way) or will rise further (which might end up being true if inflation remains stubbornly high). Financial markets are grappling with these scenarios too; hence recent volatility. We think both scenarios are plausible. But if a credit crunch does occur, falling wholesale rates may be offset by wider funding spreads, meaning mortgage rates may not in fact fall, as we discuss on page 5. For that reason, it may be worth considering fixing a portion of debt for a little longer than usual.

Once again, fixed mortgage rates are little changed since last month. Although we have seen wholesale interest rates fall, they have been extremely volatile and have yet to settle down. And in the meantime, credit spreads have started to widen to a greater or lesser extent depending on where in the world one is. What that means is that one cannot count on retail lending rates falling just because swap rates and government bond yields are lower.

Of note, most banks have not lifted their floating rates in the wake of the RBNZ's 0.50%pt increase in the OCR in February. Whether there are catch-up increases in floating rates when the RBNZ next lifts the OCR remains to be seen, but with only around 10% of mortgage debt on floating rates, it's unlikely to make much of a difference to the average household.

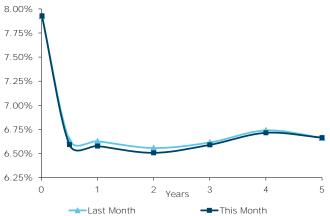
Because the next two OCR hikes are now largely priced in (and expected by markets and analysts, including ourselves), if the RBNZ does hike by 0.25%pts in both April and May, that in **itself won't drive wholesale r**ates up much. For that to happen, the RBNZ would need to signal that more hikes will likely be needed than are priced in – and markets would have to believe it. At this point, markets are dubious on both fronts, thanks mostly to the recent bout of global bank wobbles.

All of this matters a great deal for borrowers. We say that because with little separating the lowest fixed rate (6.51% for 2yrs) from the highest fixed rate (6.72% for 4yrs), it isn't likely to be cost that drives the decision about what term to select, but rather a view on the likely direction of rates in the future. Of course that's always true, but in an environment where there's a big difference in rates, the playing field does get tilted one way or the other. Not currently, making it a pretty clean punt on the future direction of rates. It also makes breakeven analysis pretty dull, so we won't discuss it in any detail.

The flat curve and the lack of a significant financial incentive to fix for longer or shorter leaves mortgage borrowers in the same pickle as financial markets, which are weighing up different future scenarios for the future. One plausible scenario is that recent financial instability blows over, either because markets calm down, or because central bank liquidity facilities and other interventions work. If that happens, it may not **be long before we're debating how much higher the** OCR needs to go to bring inflation back down, like we were a few weeks ago. Remember, inflation isn't licked yet; for that reason, we can't dismiss this scenario.

The other (main) scenario sees financial instability start to spill over into the real economy, potentially sowing the seeds of a credit crunch. This is the scenario that has gripped market attention this month. And of note, **it's likely to be** associated with lower interest rates as **central banks unwind last year's hikes (cuts are** actually already priced into the term structure of most markets, including New Zealand). But while that may sound like good news for borrowers, this scenario might also be associated with wider credit spreads, which could partly or fully offset lower wholesale rates. And for that reason, even though most of the hikes we now expect are priced in, it may still be worth thinking about fixing for a little longer than otherwise.

Figure 1. Carded special mortgage rates^





		Breakevens for 20%+ equity borrowers								
Term	Current	in 6mths	in 1yr	in 18mths	in 2 yrs					
Floating	7.93%									
6 months	6.59%	6.56%	6.50%	6.37%	6.71%					
1 year	6.58%	6.53%	6.44%	6.54%	6.76%					
2 years	6.51%	6.54%	6.60%	6.73%	6.92%					
3 years	6.59%	6.66%	6.76%	6.76%	6.77%					
4 years	6.72%	6.70%	6.69%							
5 years	6.67% #Average of "big four" banks									

^ Average of carded rates from ANZ, ASB, BNZ and Westpac. Source: interest.co.nz, ANZ Research

### Weekly mortgage repayments table (based on 30-year term)

_															
	Mortgage Rate (%)														
		5.50	5.75	6.00	6.25	6.50	6.75	7.00	7.25	7.50	7.75	8.00	8.25	8.50	8.75
	200	262	269	277	284	292	299	307	315	323	330	338	347	355	363
	250	327	336	346	355	364	374	384	393	403	413	423	433	443	454
	300	393	404	415	426	437	449	460	472	484	496	508	520	532	544
	350	458	471	484	497	510	524	537	551	564	578	592	606	621	635
	400	524	538	553	568	583	598	614	629	645	661	677	693	709	726
	<u>o</u> 450	589	606	622	639	656	673	690	708	726	744	762	780	798	816
	(00 450 00 500	655	673	691	710	729	748	767	787	806	826	846	866	887	907
	97 550 S	720	740	760	781	802	823	844	865	887	909	931	953	975	998
	<u>e</u> 600	786	807	830	852	875	897	921	944	968	991	1,015	1,040	1,064	1,089
	Mortga 007 00	851	875	899	923	947	972	997	1,023	1,048	1,074	1,100	1,126	1,153	1,179
	ō ⊻ 700	917	942	968	994	1,020	1,047	1,074	1,101	1,129	1,157	1,185	1,213	1,241	1,270
	750	982	1,009	1,037	1,065	1,093	1,122	1,151	1,180	1,209	1,239	1,269	1,299	1,330	1,361
	800	1,048	1,077	1,106	1,136	1,166	1,197	1,227	1,259	1,290	1,322	1,354	1,386	1,419	1,452
	850	1,113	1,144	1,175	1,207	1,239	1,271	1,304	1,337	1,371	1,404	1,438	1,473	1,507	1,542
	900	1,178	1,211	1,244	1,278	1,312	1,346	1,381	1,416	1,451	1,487	1,523	1,559	1,596	1,633
	950	1,244	1,278	1,313	1,349	1,385	1,421	1,458	1,495	1,532	1,570	1,608	1,646	1,685	1,724
	1000	1,309	1,346	1,383	1,420	1,458	1,496	1,534	1,573	1,613	1,652	1,692	1,733	1,773	1,814

### Mortgage rate projections (historic rates are special rates; projections based on ANZ's wholesale rate forecasts)

		Actual		Projections						
Interest rates	Jun-22	Sep-22	Dec-22	Mar-23	Jun-23	Sep-23	Dec-23	Mar-24	Jun-24	Sep-24
Floating Mortgage Rate	5.9	6.7	7.8	7.9	8.6	8.8	8.8	8.8	8.8	8.8
1-Yr Fixed Mortgage Rate	5.1	5.2	6.4	6.6	6.4	6.3	6.1	6.0	5.8	5.7
2-Yr Fixed Mortgage Rate	5.6	5.6	6.6	6.5	6.4	6.2	6.1	5.9	5.8	5.6
5-Yr Fixed Mortgage Rate	6.3	6.0	6.8	6.7	6.6	6.6	6.5	6.4	6.4	6.3

Source: RBNZ, ANZ Research

### Economic forecasts

		Actual		Forecasts						
Economic indicators	Jun-22	Sep-22	Dec-22	Mar-23	Jun-23	Sep-23	Dec-23	Mar-24	Jun-24	Sep-24
GDP (Annual % Chg)	0.4	6.4	2.2	2.9	1.6	-0.4	-0.4	-0.8	-1.0	-0.4
CPI Inflation (Annual % Chg)	7.3	7.2	7.2	7.3	6.7	6.6	5.8	4.7	4.0	2.7
Unemployment Rate (%)	3.3	3.3	3.4	3.4	3.5	4.0	4.5	5.0	5.2	5.3
House Prices (Quarter % Chg)	-3.2	-4.1	-4.3	-3.3	-3.8	-2.9	-0.1	0.4	0.6	0.6
House Prices (Annual % Chg)	3.6	-5.6	-12.9	-14.1	-14.5	-13.5	-9.7	-6.3	-2.0	1.5

Interest rates	Jun-22	Sep-22	Dec-22	Mar-23	Jun-23	Sep-23	Dec-23	Mar-24	Jun-24	Sep-24
Official Cash Rate	2.00	3.00	4.25	4.75	5.25	5.25	5.25	5.25	5.25	5.25
90-Day Bank Bill Rate	2.86	3.85	4.65	5.27	5.35	5.35	5.35	5.35	5.35	5.35
10-Year Bond	3.86	4.30	4.47	4.15	4.15	3.75	3.50	3.50	3.75	4.00

Source: ANZ Research, Statistics NZ, RBNZ, REINZ



We welcome your questions and feedback. Click here for more information about our team.



### Sharon Zollner Chief Economist

Follow Sharon on Twitter @sharon zollner

Telephone: +64 9 357 4094 Email: sharon.zollner@anz.com

### David Croy Senior Strategist

Market developments, interest rates, FX, unconventional monetary policy, liaison with market participants.

Telephone: +64 4 576 1022 Email: david.croy@anz.com



### Miles Workman Senior Economist

Macroeconomic forecast coordinator, fiscal policy, economic risk assessment and credit developments.

Telephone: +64 21 661 792 Email: miles.workman@anz.com



### **Natalie Denne** PA / Desktop Publisher

Business management, general enquiries, mailing lists, publications, chief eco**nomist's** diary.

Telephone: +64 21 253 6808 Email: natalie.denne@anz.com General enquiries: research@anz.com

Follow ANZ Research @ANZ\_Research (global)



### **Susan Kilsby** Agricultural Economist

Primary industry developments and outlook, structural change and regulation, liaison with industry.

Telephone: +64 21 633 469 Email: susan.kilsby@anz.com



### **Kyle Uerata** Economic Statistician

Economic statistics, ANZ proprietary data (including ANZ Business Outlook), data capability and infrastructure.

Telephone: +64 21 633 894 Email: kyle.uerata@anz.com

#### Last updated: 1 September 2022

This document (which may be in the form of text, image, video or audio) is intended for ANZ's Institutional, Markets and Private Banking clients. It should not be forwarded, copied or distributed. The opinions and research contained in this document are (a) not personal advice nor financial advice about any product or service; (b) provided for information only; and (c) intended to be general in nature and does not take into account your financial situation or goals.

This document may be restricted by law in certain jurisdictions. Persons who receive this document must inform themselves about and observe all relevant restrictions.

**Disclaimer for all jurisdictions:** This document is prepared and distributed in your country/region by either: Australia and New Zealand Banking Group Limited (ABN11 005 357 522) (**ANZ**); or its relevant subsidiary or branch (each, an **Affiliate**), as appropriate or as set out below.

This document is distributed on the basis that it is only for the information of the specified recipient or permitted user of the relevant website (**recipients**).

This document is solely for informational purposes and nothing contained within is intended to be an invitation, solicitation or offer by ANZ to sell, or buy, receive or provide any product or service, or to participate in a particular trading strategy.

Distribution of this document to you is only as may be permissible by the laws of your jurisdiction, and is not directed to or intended for distribution or use by recipients resident or located in jurisdictions where its use or distribution would be contrary to those laws or regulations, or in jurisdictions where ANZ would be subject to additional licensing or registration requirements. Further, the products and services mentioned in this document may not be available in all countries.

ANZ in no way provides any financial, legal, taxation or investment advice to you in connection with any product or service discussed in this document. Before making any investment decision, recipients should seek independent financial, legal, tax and other relevant advice having regard to their particular circumstances.

Whilst care has been taken in the preparation of this document and the information contained within is believed to be accurate, ANZ does not represent or warrant the accuracy or completeness of the information Further, ANZ does not accept any responsibility to inform you of any matter that subsequently comes to its notice, which may affect the accuracy of the information in this document. Preparation of this document and the opinions expressed in it may involve material elements of subjective judgement and analysis. Unless specifically stated otherwise: they are current on the date of this document and are subject to change without notice; and, all price information is indicative only. Any opinions expressed in this document are subject to change at any time without notice. ANZ does not guarantee the performance of any product mentioned in this document. All investments entail a risk and may result in both profits and losses. Past performance is not necessarily an indicator of future performance. The products and services described in this document may not be suitable for all investors, and transacting in these products or services may be considered risky.

ANZ expressly disclaims any responsibility and shall not be liable for any loss, damage, claim, liability, proceedings, cost or expense (Liability) arising directly or indirectly and whether in tort (including negligence), contract, equity or otherwise out of or in connection with this document to the extent permissible under relevant law. Please note, the contents of this document have not been reviewed by any regulatory body or authority in any jurisdiction.

ANZ and its Affiliates may have an interest in the subject matter of this document. They may receive fees from customers for dealing in the products or services described in this document, and their staff and introducers of business may share in such fees or remuneration that may be influenced by total sales, at all times received and/or apportioned in accordance with local regulatory requirements. Further, they or their customers may have or have had interests or long or short positions in the products or services described in this document, and may at any time make purchases and/or sales in them as principal or agent, as well as act (or have acted) as a market maker in **such products. This document is published in accordance with ANZ's policies on conflicts of interest and ANZ maintains appropriate** information barriers to control the flow of information between businesses within it and its Affiliates.

Your ANZ point of contact can assist with any questions about this document including for further information on these disclosures of interest.

**Country/region specific information:** Unless stated otherwise, this document is distributed by Australia and New Zealand Banking Group Limited (**ANZ**).

Australia. ANZ holds an Australian Financial Services licence no. 234527. For a copy of ANZ's Financial Services Guide please click here or request from your ANZ point of contact.

**Brazil.** This document is distributed on a cross border basis and only following request by the recipient. No securities are being offered or sold in Brazil under this document, and no securities have been and will not be registered with the Securities Commission - CVM. **Brunei, Japan, Kuwait, Malaysia, Switzerland, Taiwan.** This document is distributed in each of these jurisdictions by ANZ on a cross-border basis.

**Cambodia.** The information contained in this document is confidential and is provided solely for your use upon your request. This does not constitute or form part of an offer or solicitation of any offer to engage services, nor should it or any part of it form the basis of, or be relied in any connection with, any contract or commitment whatsoever. ANZ does not have a licence to undertake banking operations or securities business or similar business, in Cambodia. By requesting financial services from ANZ, you agree, represent and warrant that you are engaging our services wholly outside of Cambodia and subject to the laws of the contract governing the terms of our engagement.

**Canada.** This document is general information only, is intended for institutional use only – not retail, and is not meant to be tailored to the needs and circumstances of any recipient. In addition, this document is not intended to be an offer or solicitation to purchase or sell any security or other financial instrument or to employ a specific investment strategy.

**Chile**. You understand and agree that ANZ Banking Group Limited is not regulated by Chilean Authorities and that the provision of this document is not subject to any Chilean supervision and is not guaranteed by any regulatory or governmental agency in Chile.

Fiji. For Fiji regulatory purposes, this document and any views and recommendations are not to be deemed as investment advice.
Fiji investors must seek licensed professional advice should they wish to make any investment in relation to this document.
Hong Kong. This document is issued or distributed in Hong Kong by the Hong Kong branch of ANZ, which is registered at the Hong Kong Monetary Authority to conduct Type 1 (dealing in securities), Type 4 (advising on securities) and Type 6 (advising on corporate finance) regulated activities. The contents of this document have not been reviewed by any regulatory authority in Hong Kong. If you are in any doubt about any of the contents of this document, you should obtain independent professional advice.

**India.** If this document is received in India, only you (the specified recipient) may print it provided that before doing so, you specify on it your name and place of printing.

**Israel.** ANZ is not a holder of a licence granted in Israel pursuant to the Regulation of Investment Advising, Investment Marketing and **Portfolio Management Law, 1995 ("Investment Advice Law") and does not hold the insurance coverage required of a licensee pursuant** to the Investment Advice Law. This publication has been prepared exclusively for Qualified Clients as such term is defined in the First Schedule to the Investment Advice Law. As a prerequisite to the receipt of a copy of this publication a recipient will be required to provide confirmation and evidence that it is a Qualified Client. Nothing in this publication should be considered Investment Advice or Investment Marketing as defined in the Investment Advice Law. Recipients are encouraged to seek competent investment advice from a locally licensed investment adviser prior to making any investment.

Macau. Click here to read the disclaimer for all jurisdictions in Mandarin. 澳门. 点击此处阅读所有司法管辖区的免责声明的中文版。

**Myanmar.** This document is intended to be general and part of ANZ's customer service and marketing activities when implementing its functions as a licensed bank. This document is not Securities Investment Advice (as that term is defined in the Myanmar Securities Transaction Law 2013).

New Zealand. This material is for information purposes only and is not financial advice about any product or service. We recommend seeking financial advice about your financial situation and goals before acquiring or disposing of (or not acquiring or disposing of) a financial product

Oman. ANZ neither has a registered business presence nor a representative office in Oman and does not undertake banking business or provide financial services in Oman. Consequently ANZ is not regulated by either the Central Bank of Oman (CBO) or Oman's Capital Market Authority (CMA). The information contained in this document is for discussion purposes only and neither constitutes an offer of securities in Oman as contemplated by the Commercial Companies Law of Oman (Royal Decree 4/74) or the Capital Market Law of Oman (Royal Decree 80/98), nor does it constitute an offer to sell, or the solicitation of any offer to buy non-Omani securities in Oman as contemplated by Article 139 of the Executive Regulations to the Capital Market Law (issued vide CMA Decision 1/2009). ANZ does not solicit business in Oman and the only circumstances in which ANZ sends information or material describing financial products or financial services to recipients in Oman, is where such information or material has been requested from ANZ and the recipient understands, acknowledges and agrees that this document has not been approved by the CBO, the CMA or any other regulatory body or authority in Oman. ANZ does not market, offer, sell or distribute any financial or investment products or services in Oman and no subscription to any securities, products or financial services may or will be consummated within Oman. Nothing contained in this document is intended to constitute Omani investment, legal, tax, accounting or other professional advice People's Republic of China (PRC). This document may be distributed by either ANZ or Australia and New Zealand Bank (China) Company Limited (ANZ China). Recipients must comply with all applicable laws and regulations of PRC, including any prohibitions on speculative transactions and CNY/CNH arbitrage trading. If this document is distributed by ANZ or an Affiliate (other than ANZ China), the following statement and the text below is applicable: No action has been taken by ANZ or any affiliate which would permit a public offering of any products or services of such an entity or distribution or re-distribution of this document in the PRC. So, the products and services of such entities are not being offered or sold within the PRC by means of this document or any other document. This document may not be distributed, re-distributed or published in the PRC, except under circumstances that will result in compliance with any applicable laws and regulations. If and when the material accompanying this document relates to the products and/or services of ANZ China, the following statement and the text below is applicable: This document is distributed by ANZ China in the Mainland of the PRC

Peru. The information contained in this document has not been, and will not be, registered with or approved by the Peruvian Superintendency of the Securities Market (Superintendencia del Mercado de Valores, SMV) or the Lima Stock Exchange (Bolsa de Valores de Lima, BVL) or under the Peruvian Securities Market Law (Legislative Decree 6 861), and will not be subject to Peruvian laws applicable to public offerings in Peru. To the extent this information refers to any securities or interests, it should be noted the securities or interests may not be offered or sold in Peru, except if (i) such securities or interests were previously registered with the Peruvian Superintendency of the Securities Market, or (ii) such offering is considered a private offering in Peru under the securities laws and regulation of Peru. Qatar. This document has not been, and will not be:

- lodged or registered with, or reviewed or approved by, the Qatar Central Bank (QCB), the Qatar Financial Centre (QFC) Authority, QFC Regulatory Authority or any other authority in the State of Qatar (Qatar); or
- authorised or licensed for distribution in Qatar, and the information contained in this document does not, and is not intended to, constitute a public offer or other invitation in respect of securities in Qatar or the QFC
- The financial products or services described in this document have not been, and will not be: registered with the QCB, QFC Authority, QFC Regulatory Authority or any other governmental authority in Qatar; or
- authorised or licensed for offering, marketing, issue or sale, directly or indirectly, in Qatar

Accordingly, the financial products or services described in this document are not being, and will not be, offered, issued or sold in Qatar, and this document is not being, and will not be, distributed in Qatar. The offering, marketing, issue and sale of the financial products or services described in this document and distribution of this document is being made in, and is subject to the laws, regulations and rules of, jurisdictions outside of Qatar and the QFC. Recipients of this document must abide by this restriction and not distribute this document in breach of this restriction. This document is being sent/issued to a limited number of institutional and/or sophisticated investors (i) upon their request and confirmation that they understand the statements above; and (ii) on the condition that it will not be provided to any Singapore. This document is distributed in Singapore by ANZ solely for the information of "accredited investors", "expert investors" or (as the case may be) "institutional investors" (each term as defined in the Securities and Futures Act Cap. 289 of Singapore). ANZ is licensed in Singapore under the Banking Act Cap. 19 of Singapore and is exempted from holding a financial adviser's licence under Section 23(1)(a) of the Financial Advisers Act Cap. 100 of Singapore. In respect of any matters arising from, or in connection with, the distribution of this document in Singapore, please speak to your usual ANZ contact in Singapore.

United Arab Emirates (UAE). This document is distributed in the UAE or the Dubai International Financial Centre (DIFC) (as applicable) by ANZ. This document does not, and is not intended to constitute: (a) an offer of securities anywhere in the UAE; (b) the carrying on or engagement in banking, financial and/or investment consultation business in the UAE under the rules and regulations made by the Central Bank of the UAE, the Emirates Securities and Commodities Authority or the UAE Ministry of Economy; (c) an offer of securities within the meaning of the Dubai International Financial Centre Markets Law (DIFCML) No. 12 of 2004; and (d) a financial promotion, as defined under the DIFCML No. 1 of 200. ANZ DIFC Branch is regulated by the Dubai Financial Services Authority (**DFSA**) ANZ DIFC Branch is regulated by the Dubai Financial Services Authority (**DFSA**). The financial products or services described in this document are only available to persons who qualify as "Professional Clients" or "Market Counterparty" in accordance with the provisions of the DFSA rules. **United Kingdom.** This document is distributed in the United Kingdom by Australia and New Zealand Banking Group Limited (**ANZ**) solely for the information of persons who would come within the Financial Conduct Authority (**FCA**) definition of "eligible counterparty" or "professional client". It is not intended for and must not be distributed to any person who would come within the FCA definition of "retail client". Nothing here excludes or restricts any duty or liability to a customer which ANZ may have under the UK Financial Services and Markets Act 2000 or under the regulatory system as defined in the Rules of the Prudential Regulation Authority (**PRA**) and the FCA. ANZ considers this document to constitute an Acceptable Minor Non-Monetary Benefits (**AMNMB**) under the relevant inducement rules of the FCA. ANZ is authorised in the United Kingdom by the PRA and is subject to regulation by the FCA and limited regulation by the PRA Details about the extent of our regulation by the PRA are available from us on request.

**United States.** Except where this is a FX-related document, this document is distributed in the United States by ANZ Securities, Inc. (**ANZ SI**) which is a member of the Financial Regulatory Authority (**FINRA**) (www.finra.org) and registered with the SEC. ANZSI's address is 277 Park Avenue, 31st Floor, New York, NY 10172, USA (Tel: +1 212 801 9160 Fax: +1 212 801 9163). ANZSI accepts responsibility for its content. Information on any securities referred to in this document may be obtained from ANZSI upon request. This document or material is intended for institutional use only - not retail. If you are an institutional customer wishing to effect transactions in any securities referred to in this document you must contact ANZSI, not its affiliates. ANZSI is authorised as a broker-dealer only for institutional customers, not for US Persons (as "US person" is defined in Regulation S under the US Securities Act of 1933, as amended) who are individuals. If you have registered to use our website or have otherwise received this document and are a US Person who is an individual: to avoid loss, you should cease to use our website by unsubscribing or should notify the sender and you should not act on the contents of this document in any way. Non-U.S. analysts may not be associated persons of ANZSI and therefore may not be subject to FINRA Rule 2242 restrictions on communications with the subject company, public appearances and trading securities held by the analysts. Where this is a FX-related document, it is distributed in the United States by ANZ's New York Branch, which is also located at 277 Park Avenue, 31st Floor, New York, NY 10172, USA (Tel: +1 212 801 916 0 Fax: +1 212 801 9163). Vietnam. This document is distributed in Vietnam by ANZ or ANZ Bank (Vietnam) Limited, a subsidiary of ANZ

This document has been prepared by ANZ Bank New Zealand Limited, Level 26, 23-29 Albert Street, Auckland 1010, New Zealand, Ph 64-9-357 4094, e-mail nzeconomics@anz.com, http://www.anz.co.nz