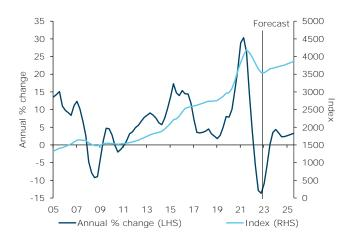
# New Zealand Property Focus

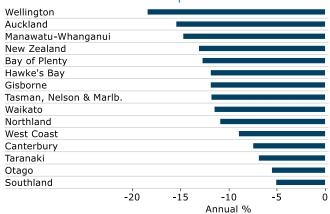
On the floor, ready to floor it?



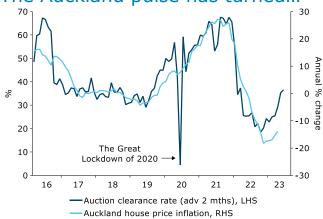
# We've revised up our house price forecast: the floor is here...



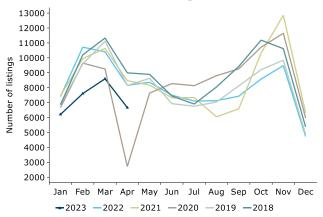
# --but that doesn't mean prices will stop falling in every region. Some "catch-down" is expected.



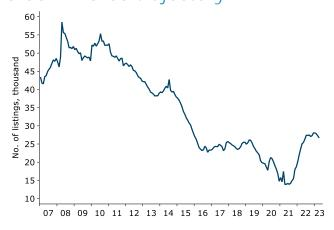




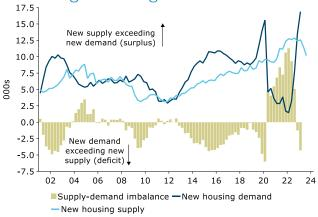
## ...as weak new listings across NZ...



# ...are pushing inventories back into a downwards trajectory.



# Meanwhile, NZ once again has a widening housing deficit



Source: REINZ, Stats NZ, Barfoot & Thompson, realestate.co.nz, Macrobond, ANZ Research

This is not personal advice nor financial advice about any product or service. The opinions and research contained in this document are provided for information only, are intended to be general in nature and do not take into account your financial situation or goals Please refer to the Important Notice.





#### Contact

See page 11

Sharon Zollner, Miles Workman, or David Croy for more details.

#### INSIDE

At a glance	2
Housing Market Overview	4
Regional Housing Market Indicators	8
Mortgage Borrowing Strategy	9
Weekly Mortgage Repayment Table	10
Mortgage Rate Forecasts	10
Economic Forecasts	10
Important Notice	12

ISSN 2624-0629

Publication date: 30 May 2023

#### Summary

Our monthly *Property Focus* publication provides an independent appraisal of recent developments in the residential property market.

#### **Property Focus**

The RBNZ's relatively muted response to surging net migration and additional fiscal stimulus in the May MPS surprised us. Ultimately, for a time at least, this implies looser monetary conditions than we have been expecting. This, combined with surging net migration and the confirmed loosening in LVR restrictions from 1 June, has led us to upgrade our house price forecast. We now expect quarterly house price inflation to return to around its historical average pace over the second half of 2023 before sticky inflation (and its implications for the OCR outlook) puts renewed upwards pressure on mortgage rates. Net migration is a huge wild card for the outlook currently. The recent explosive pace alongside slowing construction activity is resulting in a rapidly widening housing deficit, adding pressure to house prices. In short, housing tailwinds now appear to be blowing a little stronger than the headwinds. But we're not convinced the RBNZ will be able to let that run. We expect the RBNZ will need to tighten monetary conditions later in the year once all has been revealed in the data. See the Property Focus section.

#### Mortgage borrowing strategy

Floating and shorter-term fixed rates have generally risen over the past month, but longer-term fixed rates are lower on average, with a marked reduction seen in the average 3-year rate as competitive pressures shift to that point on the curve. But it's not just competitive pressures at play; the inverted slope of the wholesale swap curve is also having an impact. Over three-quarters of a percentage point separate wholesale 1 and 3-year rates as markets bet that the RBNZ won't hike again. Fixing for 3 years is cheaper than fixing for a shorter period, and breakevens analysis shows that mortgage rates need to fall for it to work out cheaper to fix for 1-2 years, compared to 3 years. By contrast, the RBNZ's projections are signalling no change in rates for the next year or so. We are even more cautious, and still expect one more OCR hike. See our Mortgage Borrowing Strategy.



#### Summary

The RBNZ's relatively muted response to surging net migration and additional fiscal stimulus in the May MPS surprised us. Ultimately, for a time at least, this implies looser monetary conditions than we have been expecting. This, combined with surging net migration and the confirmed loosening in LVR restrictions from 1 June, has led us to upgrade our house price forecast. We now expect quarterly house price inflation to return to around its historical average pace over the second half of 2023 before sticky inflation (and its implications for the OCR outlook) puts renewed upwards pressure on mortgage rates. Net migration is a huge wild card for the outlook currently. The recent explosive pace alongside slowing construction activity is resulting in a rapidly widening housing deficit, adding pressure to house prices. In short, housing tailwinds now appear to be blowing a little stronger than the headwinds. But we're not convinced the RBNZ will be able to let that run. We expect the RBNZ will need to tighten monetary conditions later in the year once all has been revealed in the data.

#### RBNZ takes the pressure off...

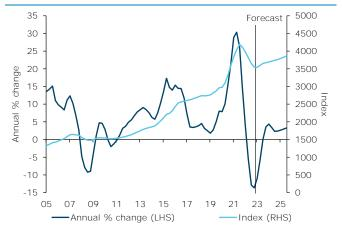
The RBNZ's May MPS was surprisingly dovish given the degree of fiscal stimulus earmarked for the year to June 2024 (see our Budget 2023 Review for more). The RBNZ's latest outlook includes a sizable offset between lower private sector investment (including residential investment) and higher government spending, and with the unemployment rate this low, it's hard to argue with that – the Government will struggle to get stuff done in the very near term without cannibalising private sector activity. But the typical transmission mechanism for this to happen without putting further upwards pressure on inflation is a higher-than-otherwise OCR. The RBNZ didn't signal this in the May MPS.

Our view is that come November, the RBNZ will need to respond to a stickier inflation impulse than they currently foresee (we've pencilled in a 25bp hike for November), but in the meantime, the May MPS has signalled the RBNZ won't take the OCR any higher than it is currently. And that could actually see fixed mortgage rates fall from here (assuming other bank funding costs and spreads remain constant).

Pressure already appears to be easing on some fixed mortgage rates (see our Borrowers Strategy for more). Combine that with net migration inflows continuing to surge and LVR restrictions easing from 1 June (see last month's Property Focus for further discussion), and it looks like housing tailwinds are now blowing stronger than headwinds. Accordingly, we think the housing market has found a floor.

We now see house prices lifting on a quarterly basis from here, with a relatively sharp turn in the very near term (up 1.6% q/q in both Q3 and Q4, which is around the historical average pace). Thereafter, we see quarterly growth in house prices slowing, with net migration inflows assumed to retrace as pent-up demand dwindles, and as sticky CPI inflation keeps upwards pressure on the OCR and wholesale rates (ie we think the RBNZ is likely going to need to make a more-hawkish pivot by November).

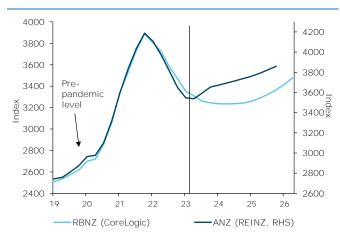
Figure 1. House price forecast



Source: REINZ, ANZ Research

Compared to the RBNZ's latest house price forecast (figure 2), ours is on the rosy side.

Figure 2. House price forecast vs the RBNZ



Source: RBNZ, REINZ, ANZ Research

From this starting point (house prices in April were still 22% above their pre-pandemic level), our updated forecast might seem incredibly rosy. But after accounting for nominal income growth (which has also been rosy) our house price forecast implies a relatively stable house price to income ratio going forward, with housing getting marginally more 'affordable' from here, but still ending our forecast (to December 2025) in elevated territory historically.

Figure 3. House price to income

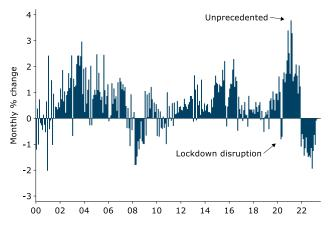


#### ...as the housing pulse beats a little faster

Recent housing data (on balance) certainly corroborate our updated view on house prices.

After making our usual seasonal adjustment, the REINZ House Price Index (HPI) was unchanged in April at the national level – that's the first month since December 2021 where the monthly change wasn't negative (figure 4). As at April, the HPI was 16% below its November 2021 peak.

Figure 4. House price index



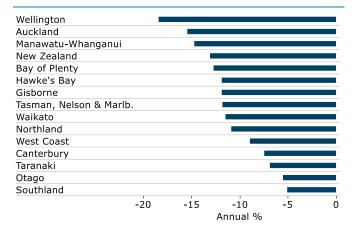
Source: REINZ, Macrobond, ANZ Research

As figure 5 shows, prices are down on an annual basis in every main region, but there is still significant regional divergence. Wellington is the clear underperformer, with prices down 18.4% y/y on a 3-month moving average basis, and Auckland not far behind at -15.4% y/y. Southland is the outperformer, with prices down 5.1% y/y. As we discussed a few months back, regional divergence can be largely explained by the following:

 The post-COVID run-up in prices (ie regions that saw larger price increases over 2020/21 have generally seen larger corrections)

- Timing (some regions saw aggressive price increases a little later than others, and therefore peaked a little later).
- Population growth. The data isn't timely by any means, but regional variances in population growth (as people move between regions) also tend to generally line up with price outcomes.

Figure 5. House price index

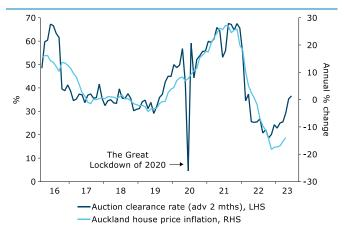


Source: REINZ, Macrobond, ANZ Research

Regional divergence isn't anything new, but what it does suggest is that a turning point in "the" housing cycle (as we are now currently predicting), will be felt across regions quite differently. For example, a significant net migration surge into Auckland, combined with the starting point for the Auckland market, suggests the turn in prices there could be much stronger than, say, in Southland, where some price 'catch-down' may yet be on the cards for a few months yet.

Auction clearance rates in Auckland certainly suggest this market is coming back to life quickly, and even suggests some upside risk to our forecast.

Figure 6. Auction clearance rates and house price inflation

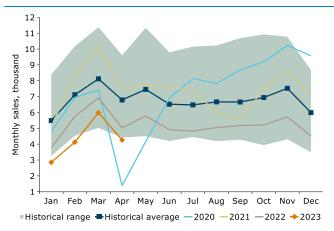


Source: REINZ, Barfoot & Thompson, Macrobond, ANZ Research



However, a more pessimistic signal is the fact that sales, which provide around a three-month lead on prices, remain very weak. Sales posted their second-weakest read ever in April – beaten only by the Great Lockdown of 2022. The market isn't exactly 'steamy'.

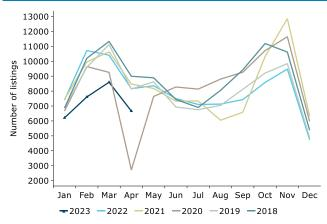
Figure 7. Monthly sales relative to history



Source: REINZ, Macrobond, ANZ Research

But while sales are low, new listings are also very weak (figure 8), and that's helping to keep the market relatively tight. Low levels of new listings also suggest that households and investors aren't being forced (at least *en masse*) to sell up because of rate rises. If unemployment were to rise sharply, that would be a different story.

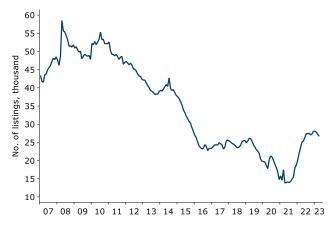
Figure 8. New housing and apartment listings



Source: REINZ, Macrobond, ANZ Research

Putting it all together, we are seeing a tentative tightening in the market, with the number of properties available for sale off recent highs. It's certainly not in 'shoot for the moon' territory, but we're watching the trajectory closely (figure 9).

Figure 9. Properties available for sale



Source: REINZ, Macrobond, ANZ Research

Policy changes will matter too. The LVR changes could provide a near-term shot in the arm, but even more important is the future of the deductibility of interest payments on investment properties when calculating expenses for tax purposes. It's uncertain whether the risk in practice is that the non-deductibility policy staying will cause a flurry of sales, or whether the policy going will cause a rush of purchases. But either way it's potentially a big driver of the market this year.

But there's a more fundamental supply and demand story than the question of what's going on in the market for existing houses. New supply vs new demand (aka 'the fundamentals') also appear to be changing rapidly.

#### New Zealand has a widening housing deficit

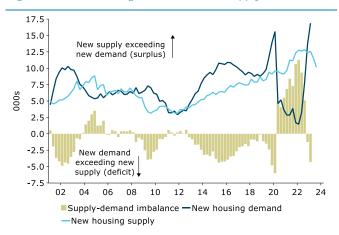
With net migration surging to new highs and the residential construction sector slowing on the back of rising interest rates, new demand for housing is now significantly outstripping new supply. In other words, New Zealand has a widening housing deficit.

By our estimates New Zealand's 'housing deficit' had largely been eroded by the third quarter of 2022. That is, based on our assumptions around people per dwelling and depreciation of the housing stock, New Zealand – for the first time in a long time – had roughly enough houses for its population (albeit not always in the right places, with some regions like Tauranga and Queenstown still well short).

However, new demand for housing outstripped new supply in both Q4 2022 and Q1 2023. Together, over these two quarters alone, the shortfall between new housing supply and demand has come in at around 5,500k dwellings, taking the net migration numbers at face value. And with net migration showing no signs of letting up yet (though we assume it will soon), that deficit is likely to keep widening for a while.



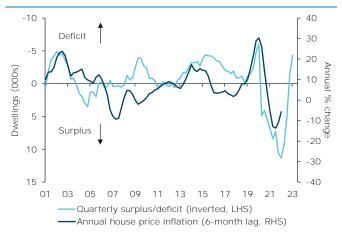
Figure 10. New housing demand vs new supply



Source: Stats NZ, Macrobond, ANZ Research

Plotting the quarterly new supply and demand balance against house price inflation (figure 11) certainly suggests house prices could turn quite quickly from here, especially if we also see a slowing fixed mortgage rate headwind. However, it's important to note that mortgage rates are still a lot higher than before (even if some fixed rates do drift lower) and that affordability (both in terms of serviceability and the price level relative to incomes) is hardly at a level that screams 'bargain'. That is, affordability constraints should prevent the market from really taking off.

Figure 11. New housing demand vs new supply



Source: Stats NZ, REINZ, ANZ Research

Net migration is a wild card and is notoriously difficult to forecast. But its influence on economic outcomes can be quite meaningful. Our forecast is for net migration to ease from recent extremely high levels. Clearly, persistently strong net inflows would present upside risks to our housing outlook. April net migration figures are out on 13 June, and with that data in tow, we're hoping to investigate migration impacts on housing a little further in next month's edition.

All up, we may be calling this a floor for house prices, but the outlook is no more certain than previously. A sharp deterioration in household incomes for example (ie if monetary tightening has sharper teeth than we expect) is a big downside risk that could lead to a sharp rise in forced sales. But there are upside risks too (eg migration). Then there's the upcoming election, which adds significant uncertainty around housing policy (interest deductibility being a big one), not to mention the potential implementation of DTI restrictions by the RBNZ from early 2024 (if the RBNZ deems that necessary). Our forecast strikes a balance through all these risks (assuming the status quo for housing policy), but the middle ground between potentially extreme scenarios doesn't always turn out to be a good forecast. Time will tell.



#### Housing market indicators for April 2023 (based on REINZ data seasonally adjusted by ANZ Research)

	Median house price			House pri	ce index	# of	Monthly	Average
	Level	Annual % change	3-mth % change	Annual % change	3-mth % change	monthly sales	% change	days to sell
Northland	\$672,866	-9.4	-5.0	-10.9	-3.8	131	+9%	73
Auckland	\$991,451	-14.9	-1.2	-13.9	-2.2	1,492	+11%	45
Waikato	\$738,025	-12.7	-2.4	-11.6	-2.4	465	0%	57
Bay of Plenty	\$829,598	-8.0	-1.5	-12.7	-1.8	334	+6%	60
Gisborne	\$632,095	-6.0	-5.8	-12.1	-1.5	36	+5%	48
Hawke's Bay	\$737,751	-2.7	2.4	-12.1	-1.5	186	+19%	52
Manawatu-Whanganui	\$560,705	-4.0	-2.1	-15.3	-3.7	245	+2%	47
Taranaki	\$576,374	-8.8	-5.3	-6.8	-2.4	124	+6%	48
Wellington	\$776,351	-14.6	-3.8	-16.3	-2.5	493	+6%	52
Tasman, Nelson & Marlborough	\$680,170	-14.7	-0.8			171	+2%	58
Canterbury	\$664,488	-3.0	1.4	-6.2	-1.2	785	+6%	39
Otago	\$667,446	2.9	0.0	-3.3	0.0	326	+9%	50
West Coast	\$377,263	7.7	-3.7	-9.1	-2.6	36	+16%	76
Southland	\$424,024	-6.5	-0.6	-4.0	-1.8	126	+21%	48
New Zealand	\$772,580	-10.8	-1.5	-11.9	-1.9	4,903	+7%	49



### Mortgage borrowing strategy

This is not financial advice about any product or service. The opinions and research contained in this document are provided for information only, are intended to be general in nature and do not take into account your financial situation or goals. Please refer to the Important Notice.

#### Summary

Floating and shorter-term fixed rates have generally risen over the past month, but longer-term fixed rates are lower on average, with a marked reduction seen in the average 3-year rate as competitive pressures shift to that point on the curve. But it's not just competitive pressures at play; the inverted slope of the wholesale swap curve is also having an impact. Over threequarters of a percentage point separate wholesale 1 and 3-year rates as markets bet that the RBNZ won't hike again. Fixing for 3 years is cheaper than fixing for a shorter period, and breakevens analysis shows that mortgage rates need to fall for it to work out cheaper to fix for 1-2 years, compared to 3 years. By contrast, the RBNZ's projections are signalling no change in rates for the next year or so. We are even more cautious, and still expect one more OCR hike.

Mortgage rates have again moved in both directions over the past month, with floating, 6-month and 1-year rates all higher, and longer-term rates generally lower. As was the case last month, the lowest point on the curve is the 3-year, continuing the trend seen this year where the cheapest rate on the curve has gotten longer. This not only reflects competitive pressures, but also the fact that wholesale 3-year rates are so much lower than comparable 6-month and 1-year rates, making it easier for banks to offer more attractive rates there.

Although the cheapest mortgage rate isn't much higher than the OCR, accessing it means fixing for longer. While that provides more certainty (which borrowers may value, given how rapidly rates have risen over the past two years), financial considerations are important too. It thus always pays to crunch the numbers and compare the alternatives.

Breakeven analysis is a useful tool in that context. As our table below shows, fixing for a shorter term now (and then rolling into a new rate when that term ends) is only likely to be cheaper in the end if mortgage rates fall. That may well happen - after all, we have already seen some rates fall this year. But as table 1 shows, they'd need to fall by quite a bit. Let's say, for example, that you are considering fixing for 1 year at 6.77% or 2 years at 6.51%. The latter will end up being cheaper over a 2-year horizon if the 1-year rate falls by 0.53% (from 6.77% to 6.24%) over the next year, but more expensive if rates don't fall that far. Similarly, the 1-year rate would need to fall a further 0.83% (from 6.24% to 5.41%) for it to be cheaper to fix for a string of three back-to-back 1-year terms compared to fixing today for 3 years at 6.14%.

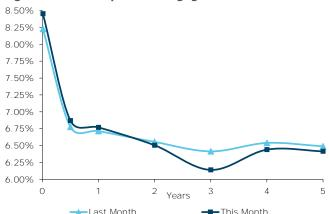
As we noted earlier, rates could fall, but if they don't, fixing for a shorter period is likely to cost more. And betting on lower rates would be in opposition to the RBNZ's projections that signal no change in policy for another year or so, and our own expectation that more hikes may be needed.

Mortgage margins have narrowed over the past year or so as credit growth has slowed and competition among banks for the smaller lending pie has intensified. That has helped slow the rise in mortgage rates as wholesale rates have risen. Indeed, although the OCR has risen by 5.25%pts since 2021, the cheapest mortgage rate has risen only about 3.93%pts. That's not all margin compression – some of it reflects the inverted wholesale curve – but with margins already at the tight end of ranges, mortgage rates may be more sensitive to wholesale rates going forward.

And on that score, while we are comfortable that most of the rise in wholesale interest rates this cycle is behind us, we think it is too soon to expect rates to fall in any meaningful way. All of this is incorporated in our mortgage rate projections, which imply a tad more upside followed by modest falls. But not only are the falls in our projections less than what's implied by our breakeven tables; they are also conditional on inflation falling, rather than re-accelerating, and an assumption that margins remain broadly steady.

As always, given the uncertainty, borrowers may want to consider dividing their mortgage into chunks, lessening the potential for regret down the track.

Figure 1. Carded special mortgage rates^



**Table 1. Special Mortgage Rates** 

		Breakevens for 20%+ equity borrowers								
Term	Current	in 6mths	in 1yr	in 18mths	in 2 yrs					
Floating	8.45%									
6 months	6.87%	6.67%	6.50%	5.98%	5.59%					
1 year	6.77%	6.59%	6.24%	5.79%	5.41%					
2 years	6.51%	6.19%	5.83%	6.00%	6.38%					
3 years	6.14%	6.19%	6.33%	6.30%	6.36%					
4 years	6.44%	6.37%	6.33%							
5 years	6.42%	#Av	erage of "	big four" bar	ıks					

<sup>^</sup> Average of carded rates from ANZ, ASB, BNZ and Westpac.

Source: interest.co.nz, ANZ Research



#### Weekly mortgage repayments table (based on 30-year term)

	Mortgage Rate (%)													
	5.50	5.75	6.00	6.25	6.50	6.75	7.00	7.25	7.50	7.75	8.00	8.25	8.50	8.75
200	262	269	277	284	292	299	307	315	323	330	338	347	355	363
250	327	336	346	355	364	374	384	393	403	413	423	433	443	454
300	393	404	415	426	437	449	460	472	484	496	508	520	532	544
350	458	471	484	497	510	524	537	551	564	578	592	606	621	635
400	524	538	553	568	583	598	614	629	645	661	677	693	709	726
6 450	589	606	622	639	656	673	690	708	726	744	762	780	798	816
(000 \$ 500	655	673	691	710	729	748	767	787	806	826	846	866	887	907
Size 550	720	740	760	781	802	823	844	865	887	909	931	953	975	998
	786	807	830	852	875	897	921	944	968	991	1,015	1,040	1,064	1,089
700 Aortgage	851	875	899	923	947	972	997	1,023	1,048	1,074	1,100	1,126	1,153	1,179
5 700	917	942	968	994	1,020	1,047	1,074	1,101	1,129	1,157	1,185	1,213	1,241	1,270
750	982	1,009	1,037	1,065	1,093	1,122	1,151	1,180	1,209	1,239	1,269	1,299	1,330	1,361
800	1,048	1,077	1,106	1,136	1,166	1,197	1,227	1,259	1,290	1,322	1,354	1,386	1,419	1,452
850	1,113	1,144	1,175	1,207	1,239	1,271	1,304	1,337	1,371	1,404	1,438	1,473	1,507	1,542
900	1,178	1,211	1,244	1,278	1,312	1,346	1,381	1,416	1,451	1,487	1,523	1,559	1,596	1,633
950	1,244	1,278	1,313	1,349	1,385	1,421	1,458	1,495	1,532	1,570	1,608	1,646	1,685	1,724
1000	1,309	1,346	1,383	1,420	1,458	1,496	1,534	1,573	1,613	1,652	1,692	1,733	1,773	1,814

#### Mortgage rate projections (historic rates are special rates; projections based on ANZ's wholesale rate forecasts)

		Actual		Projections						
Interest rates	Sep-22	Dec-22	Mar-23	Jun-23	Sep-23	Dec-23	Mar-24	Jun-24	Sep-24	Dec-24
Floating Mortgage Rate	6.7	7.8	8.0	8.5	8.5	8.7	8.7	8.7	8.7	8.5
1-Yr Fixed Mortgage Rate	5.2	6.4	6.5	6.8	6.9	6.8	6.7	6.4	6.1	5.8
2-Yr Fixed Mortgage Rate	5.6	6.6	6.5	6.7	6.7	6.5	6.2	6.0	5.7	5.6
5-Yr Fixed Mortgage Rate	6.0	6.8	6.6	6.6	6.5	6.4	6.1	6.1	6.0	6.0

Source: RBNZ, ANZ Research

#### Economic forecasts

		Actual			Forecasts					
Economic indicators	Jun-22	Sep-22	Dec-22	Mar-23	Jun-23	Sep-23	Dec-23	Mar-24	Jun-24	Sep-24
GDP (Annual % Chg)	0.4	6.4	2.2	2.9	1.6	-0.4	-0.4	-0.8	-1.0	-0.4
CPI Inflation (Annual % Chg)	7.3	7.2	7.2	6.7(a)	6.1	5.9	5.2	4.7	4.0	2.8
Unemployment Rate (%)	3.3	3.3	3.4	3.4(a)	3.5	4.0	4.4	5.0	5.2	5.3
House Prices (Quarter % Chg)	-3.3	-4.0	-4.3	-2.8(a)	-0.2	1.6	1.6	0.5	0.6	0.6
House Prices (Annual % Chg)	3.6	-5.6	-12.9	-13.7(a)	-10.9	-5.7	0.1	3.6	4.4	3.4

Interest rates	Sep-22	Dec-22	Mar-23	Jun-23	Sep-23	Dec-23	Mar-24	Jun-24	Sep-24	Dec-24
Official Cash Rate	3.00	4.25	4.75	5.50	5.50	5.75	5.75	5.75	5.75	5.50
90-Day Bank Bill Rate	3.85	4.65	5.23	5.60	5.77	5.85	5.85	5.85	5.68	5.43
10-Year Bond	4.30	4.47	4.20	4.50	4.40	4.30	4.00	4.00	4.00	4.00

Source: ANZ Research, Statistics NZ, RBNZ, REINZ



#### Contact us

#### Meet the team

We welcome your questions and feedback. Click here for more information about our team.



Sharon Zollner
Chief Economist
Follow Sharon on Twitter
@sharon\_zollner

Telephone: +64 9 357 4094 Email: sharon.zollner@anz.com General enquiries: research@anz.com

Follow ANZ Research @ANZ\_Research (global)



**David Croy** Senior Strategist

Market developments, interest rates, FX, unconventional monetary policy, liaison with market participants.

Telephone: +64 4 576 1022 Email: david.croy@anz.com



**Susan Kilsby** Agricultural Economist

Primary industry developments and outlook, structural change and regulation, liaison with industry.

Telephone: +64 21 633 469 Email: susan.kilsby@anz.com



**Miles Workman** Senior Economist

Macroeconomic forecast coordinator, fiscal policy, economic risk assessment and credit developments.

Telephone: +64 21 661 792 Email: miles.workman@anz.com



Henry Russell Economist

Macroeconomic forecasting, economic developments, labour market dynamics, inflation and monetary policy.

Telephone: +64 21 629 553 Email: henry.russell@anz.com



**Kyle Uerata**Economic Statistician

Economic statistics, ANZ proprietary data (including ANZ Business Outlook), data capability and infrastructure.

Telephone: +64 21 633 894 Email: kyle.uerata@anz.com



**Natalie Denne**PA / Desktop Publisher

Business management, general enquiries, mailing lists, publications, chief economist's diary.

Telephone: +64 21 253 6808 Email: natalie.denne@anz.com

## Important notice

Last updated: 18 April 2023

The opinions and research contained in this document (which may be in the form of text, image, video or audio) are (a) not personal financial advice nor financial advice about any product or service; (b) provided for information only; and (c) intended to be general in nature and do not take into account your financial situation or goals.

This document may be restricted by law in certain jurisdictions. Persons who receive this document must inform themselves about and observe all relevant restrictions.

**Disclaimer for all jurisdictions:** This document is prepared by ANZ Bank New Zealand Limited (ANZ Centre, 23-29 Albert Street, Auckland 1010, New Zealand). This document is distributed in your country/region by Australia and New Zealand Banking Group Limited (ABN11 005 357 522) (ANZ), a company incorporated in Australia or (if otherwise stated), by its subsidiary or branch (herein collectively referred to as **ANZ Group**). The views expressed in this document are those of ANZ Economics and Markets Research, an independent research team of ANZ Bank New Zealand Limited.

This document is distributed on the basis that it is only for the information of the specified recipient or permitted user of the relevant website (**recipients**).

This document is solely for informational purposes and nothing contained within is intended to be an invitation, solicitation or offer by ANZ Group to sell, or buy, receive or provide any product or service, or to participate in a particular trading strategy.

Distribution of this document to you is only as may be permissible by the laws of your jurisdiction, and is not directed to or intended for distribution or use by recipients resident or located in jurisdictions where its use or distribution would be contrary to those laws or regulations, or in jurisdictions where ANZ Group would be subject to additional licensing or registration requirements. Further, any products and services mentioned in this document may not be available in all countries.

ANZ Group in no way provides any personal financial, legal, taxation or investment advice to you in connection with any product or service discussed in this document. Before making any investment decision, recipients should seek independent financial, legal, tax and other relevant advice having regard to their particular circumstances.

Whilst care has been taken in the preparation of this document and the information contained within is believed to be accurate, ANZ Group does not represent or warrant the accuracy or completeness of the information, except with respect to information concerning ANZ Group. Further, ANZ Group does not accept any responsibility to inform you of any matter that subsequently comes to its notice, which may affect the accuracy of the information in this document.

Preparation of this document and the opinions expressed in it may involve material elements of subjective judgement and analysis. Unless specifically stated otherwise: they are current on the date of this document and are subject to change without notice; and, all price information is indicative only. Any opinions expressed in this document are subject to change at any time without notice.

ANZ Group does not guarantee the performance of any product mentioned in this document. All investments entail a risk and may result in both profits and losses. Past performance is not necessarily an indicator of future performance. Any products and services described in this document may not be suitable for all investors, and transacting in these products or services may be considered risky.

ANZ Group expressly disclaims any responsibility and shall not be liable for any loss, damage, claim, liability, proceedings, cost or expense (**Liability**) arising directly or indirectly and whether in tort (including negligence), contract, equity or otherwise out of or in connection with this document to the extent permissible under relevant law. Please note, the contents of this document have not been reviewed by any regulatory body or authority in any jurisdiction.

ANZ Group may have an interest in the subject matter of this document. They may receive fees from customers for dealing in any products or services described in this document, and their staff and introducers of business may share in such fees or remuneration that may be influenced by total sales, at all times received and/or apportioned in accordance with local regulatory requirements. Further, they or their customers may have or have had interests or long or short positions in any products or services described in this document, and may at any time make purchases and/or sales in them as principal or agent, as well as act (or have acted) as a market maker in such products. This document is published in accordance with ANZ Group's policies on conflicts of interest and ANZ Group maintains appropriate information barriers to control the flow of information between businesses within the group.

Your ANZ Group point of contact can assist with any questions about this document including for further information on these disclosures of interest.

**Australia.** ANZ holds an Australian Financial Services licence no. 234527. For a copy of ANZ's Financial Services Guide please click here or request from your ANZ point of contact.

**Brazil.** This document is distributed on a cross border basis and only following request by the recipient. No securities are being offered or sold in Brazil under this document, and no securities have been and will not be registered with the Securities Commission - CVM. **Brunei, Japan, Kuwait, Malaysia, Switzerland, Taiwan.** This document is distributed in each of these jurisdictions by ANZ on a cross-border basis.

**Cambodia.** The information contained in this document is confidential and is provided solely for your use upon your request. This does not constitute or form part of an offer or solicitation of any offer to engage services, nor should it or any part of it form the basis of, or be relied in any connection with, any contract or commitment whatsoever. ANZ does not have a licence to undertake banking operations or securities business or similar business, in Cambodia. By requesting financial services from ANZ, you agree, represent and warrant that you are engaging our services wholly outside of Cambodia and subject to the laws of the contract governing the terms of our engagement.

**Canada.** This document is general information only, is intended for institutional use only – not retail, and is not meant to be tailored to the needs and circumstances of any recipient. In addition, this document is not intended to be an offer or solicitation to purchase or sell any security or other financial instrument or to employ a specific investment strategy.

**Chile.** You understand and agree that ANZ is not regulated by Chilean Authorities and that the provision of this document is not subject to any Chilean supervision and is not guaranteed by any regulatory or governmental agency in Chile.

**Fiji.** For Fiji regulatory purposes, this document and any views and recommendations are not to be deemed as investment advice. Fiji investors must seek licensed professional advice should they wish to make any investment in relation to this document. **Hong Kong.** This document is issued or distributed in Hong Kong by the Hong Kong branch of ANZ, which is registered at the Hong Kong Monetary Authority to conduct Type 1 (dealing in securities). Type 4 (advising on securities) and Type 6 (advising on corporate finance).

Monetary Authority to conduct Type 1 (dealing in securities), Type 4 (advising on securities) and Type 6 (advising on corporate finance) regulated activities. The contents of this document have not been reviewed by any regulatory authority in Hong Kong. If you are in any doubt about any of the contents of this document, you should obtain independent professional advice.

**India.** If this document is received in India, only you (the specified recipient) may print it provided that before doing so, you specify on it your name and place of printing.

**Israel.** ANZ is not a holder of a licence granted in Israel pursuant to the Regulation of Investment Advising, Investment Marketing and **Portfolio Management Law, 1995 ("Investment Advice Law") and does not hold the insurance coverage required of a licensee pursuant to the Investment Advice Law. This publication has been prepared exclusively for Qualified Clients as such term is defined in the First Schedule to the Investment Advice Law. As a prerequisite to the receipt of a copy of this publication a recipient will be required to provide confirmation and evidence that it is a Qualified Client. Nothing in this publication should be considered Investment Advice or Investment Marketing as defined in the Investment Advice Law. Recipients are encouraged to seek competent investment advice from a locally licensed investment adviser prior to making any investment.** 

Macau. Click here to read the disclaimer for all jurisdictions in Mandarin. 澳门。点击此处阅读所有司法管辖区的免责声明的中文版。

**Myanmar.** This document is intended to be general and part of ANZ's customer service and marketing activities when implementing its functions as a licensed bank. This document is not Securities Investment Advice (as that term is defined in the Myanmar Securities Transaction Law 2013).

## Important notice

**New Zealand.** This document is distributed in New Zealand by ANZ Bank New Zealand Limited. The material is for information purposes only and is not financial advice about any product or service. We recommend you seek advice about your financial situation and goals before acquiring or disposing of (or not acquiring or disposing of) a financial product.

**Oman.** ANZ neither has a registered business presence nor a representative office in Oman and does not undertake banking business or provide financial services in Oman. Consequently ANZ is not regulated by either the Central Bank of Oman (**CBO**) or **Oman's Capital Market** Authority (**CMA**). The information contained in this document is for discussion purposes only and neither constitutes an offer of securities in Oman as contemplated by the Commercial Companies Law of Oman (Royal Decree 4/74) or the Capital Market Law of Oman (Royal Decree 80/98), nor does it constitute an offer to sell, or the solicitation of any offer to buy non-Omani securities in Oman as contemplated by Article 139 of the Executive Regulations to the Capital Market Law (issued vide CMA Decision 1/2009). ANZ does not solicit business in Oman and the only circumstances in which ANZ sends information or material describing financial products or financial services to recipients in Oman, is where such information or material has been requested from ANZ and the recipient understands, acknowledges and agrees that this document has not been approved by the CBO, the CMA or any other regulatory body or authority in Oman. ANZ does not market, offer, sell or distribute any financial or investment products or services in Oman and no subscription to any securities, products or financial services may or will be consummated within Oman. Nothing contained in this document is intended to constitute Omani investment, legal, tax, accounting or other professional advice.

**People's Republic of China (PRC)**. This document may be distributed by either ANZ or Australia and New Zealand Bank (China) Company Limited (**ANZ China**). Recipients must comply with all applicable laws and regulations of PRC, including any prohibitions on speculative transactions and CNY/CNH arbitrage trading. If this document is distributed by ANZ or an Affiliate (other than ANZ China), the following statement and the text below is applicable: No action has been taken by ANZ or any affiliate which would permit a public offering of any products or services of such an entity or distribution or re-distribution of this document in the PRC. So, the products and services of such entities are not being offered or sold within the PRC by means of this document or any other document. This document may not be distributed, re-distributed or published in the PRC, except under circumstances that will result in compliance with any applicable laws and regulations. If and when the material accompanying this document relates to the products and/or services of ANZ China, the following statement and the text below is applicable: This document is distributed by ANZ China in the Mainland of the PRC.

**Peru.** The information contained in this document has not been, and will not be, registered with or approved by the Peruvian Superintendency of the Securities Market (Superintendencia del Mercado de Valores, **SMV**) or the Lima Stock Exchange (Bolsa de Valores de Lima, **BVL**) or under the Peruvian Securities Market Law (Legislative Decree 6 861), and will not be subject to Peruvian laws applicable to public offerings in Peru. To the extent this information refers to any securities or interests, it should be noted the securities or interests may not be offered or sold in Peru, except if (i) such securities or interests were previously registered with the Peruvian Superintendency of the Securities Market, or (ii) such offering is considered a private offering in Peru under the securities laws and regulation of Peru. **Qatar.** This document has not been, and will not be:

- lodged or registered with, or reviewed or approved by, the Qatar Central Bank (QCB), the Qatar Financial Centre (QFC) Authority, QFC Regulatory Authority or any other authority in the State of Qatar (Qatar); or
- authorised or licensed for distribution in Qatar, and the information contained in this document does not, and is not intended to, constitute a public offer or other invitation in respect of securities in Qatar or the QFC.

The financial products or services described in this document have not been, and will not be:

- registered with the QCB, QFC Authority, QFC Regulatory Authority or any other governmental authority in Qatar; or
- · authorised or licensed for offering, marketing, issue or sale, directly or indirectly, in Qatar.

Accordingly, the financial products or services described in this document are not being, and will not be, offered, issued or sold in Qatar, and this document is not being, and will not be, distributed in Qatar. The offering, marketing, issue and sale of the financial products or services described in this document and distribution of this document is being made in, and is subject to the laws, regulations and rules of, jurisdictions outside of Qatar and the QFC. Recipients of this document must abide by this restriction and not distribute this document in breach of this restriction. This document is being sent/issued to a limited number of institutional and/or sophisticated investors (i) upon their request and confirmation that they understand the statements above; and (ii) on the condition that it will not be provided to any person other than the original recipient, and is not for general circulation and may not be reproduced or used for any other purpose.

Singapore. To the extent that this document contains any statements of opinion and/or recommendations related to an investment product or class of investment product (as defined in the Financial Advisers Act 2001), this document is distributed in Singapore by ANZ solely for the information of "accredited investors", "expert investors" or (as the case may be) "institutional investors" (each term as defined in the Securities and Futures Act 2001 of Singapore). ANZ is licensed in Singapore under the Banking Act 1970 of Singapore and is exempted from holding a financial adviser's licence under Section 23(1)(a) of the Financial Advisers Act 2001 of Singapore. In respect of any matters arising from, or in connection with, the distribution of this document in Singapore, please speak to your usual ANZ contact in Singapore.

**United Arab Emirates (UAE).** This document is distributed in the UAE or the Dubai International Financial Centre (**DIFC**) (as applicable) by ANZ. This document does not, and is not intended to constitute: (a) an offer of securities anywhere in the UAE; (b) the carrying on or engagement in banking, financial and/or investment consultation business in the UAE under the rules and regulations made by the Central Bank of the UAE, the Emirates Securities and Commodities Authority or the UAE Ministry of Economy; (c) an offer of securities within the meaning of the Dubai International Financial Centre Markets Law (**DIFCML**) No. 12 of 2004; and (d) a financial promotion, as defined under the DIFCML No. 1 of 200. ANZ DIFC Branch is regulated by the Dubai Financial Services Authority (**DFSA**). The financial products or services described in this document are only available to persons who **qualify as "Professional Clients" or "Market Counterparty" in** accordance with the provisions of the DFSA rules.

**United Kingdom.** This document is distributed in the United Kingdom by Australia and New Zealand Banking Group Limited (**ANZ**) solely for the information of persons who would come within the Financial Conduct Authority (**FCA**) definition of "eligible counterparty" or "professional client". It is not intended for and must not be distributed to any person who would come within the FCA definition of "retail client". Nothing here excludes or restricts any duty or liability to a customer which ANZ may have under the UK Financial Services and Markets Act 2000 or under the regulatory system as defined in the Rules of the Prudential Regulation Authority (**PRA**) and the FCA. ANZ considers this document to constitute an Acceptable Minor Non-Monetary Benefits (**AMNMB**) under the relevant inducement rules of the FCA. ANZ is authorised in the United Kingdom by the PRA and is subject to regulation by the FCA and limited regulation by the PRA. Details about the extent of our regulation by the PRA are available from us on request.

United States. Except where this is a FX-related document, this document is distributed in the United States by ANZ Securities, Inc. (ANZ SI) which is a member of the Financial Regulatory Authority (FINRA) (www.finra.org) and registered with the SEC. ANZSI's address is 277 Park Avenue, 31st Floor, New York, NY 10172, USA (Tel: +1 212 801 9160 Fax: +1 212 801 9163). ANZSI accepts responsibility for its content. Information on any securities referred to in this document may be obtained from ANZSI upon request. This document or material is intended for institutional use only – not retail. If you are an institutional customer wishing to effect transactions in any securities referred to in this document you must contact ANZSI, not its affiliates. ANZSI is authorised as a broker-dealer only for institutional customers, not for US Persons (as "US person" is defined in Regulation S under the US Securities Act of 1933, as amended) who are individuals. If you have registered to use our website or have otherwise received this document and are a US Person who is an individual: to avoid loss, you should cease to use our website by unsubscribing or should notify the sender and you should not act on the contents of this document in any way. Non-U.S. analysts may not be associated persons of ANZSI and therefore may not be subject to FINRA Rule 2242 restrictions on communications with the subject company, public appearances and trading securities held by the analysts. Where this is a FX-related document, it is distributed in the United States by ANZ's New York Branch, which is also located at 277 Park Avenue, 31st Floor, New York, NY 10172, USA (Tel: +1 212 801 916 0 Fax: +1 212 801 9163).

Vietnam. This document is distributed in Vietnam by ANZ or ANZ Bank (Vietnam) Limited, a subsidiary of ANZ.