

ANZ Investments Single-Asset-Class Scheme (marketed as the OneAnswer Single-Asset-Class Funds)

International Listed Infrastructure Fund

This fund update was first made publicly available on: 03 May 2023

What is the purpose of this update?

This document tells you how the International Listed Infrastructure Fund has performed and what fees were charged. The document will help you to compare the fund with other funds. ANZ New Zealand Investments Limited prepared this update in accordance with the Financial Markets Conduct Act 2013. This information is not audited and may be updated.

Description of this fund

The International Listed Infrastructure Fund invests mainly in international listed infrastructure. Investments may include:


- companies that invest in infrastructure and are listed or are soon to be listed, and
- cash and cash equivalents.

The fund aims to achieve a positive yearly return (after the fund charge and before tax) that over the long-term outperforms the relevant market index.

Total value of the fund (\$)	39,392,748
The date the fund started	1 October 2021

What are the risks of investing?

Risk indicator for the International Listed Infrastructure Fund:¹



The risk indicator is rated from 1 (low) to 7 (high). The rating reflects how much the value of the fund's assets goes up and down. A higher risk generally means higher potential returns over time, but more ups and downs along the way.

To help you clarify your own attitude to risk, you can seek financial advice or work out your risk profile at www.sorted.org.nz/investor-kickstarter.

Note that even the lowest category does not mean a risk-free investment, and there may be other risks that are not captured by this rating.

This risk indicator is not a guarantee of a fund's future performance. The risk indicator is based on the returns data for the five years ended 31 March 2023. In calculating the risk indicator, a mix of the fund's actual returns and market index returns have been used. Market index returns have been used for the period 1 April 2018 to 30 September 2021 as the fund was launched on 1 October 2021. As a result, the risk indicator may provide a less reliable indicator of the potential future volatility of the fund. While risk indicators are usually relatively stable, they do shift from time to time. The risk indicator will continue to be updated in future fund updates.

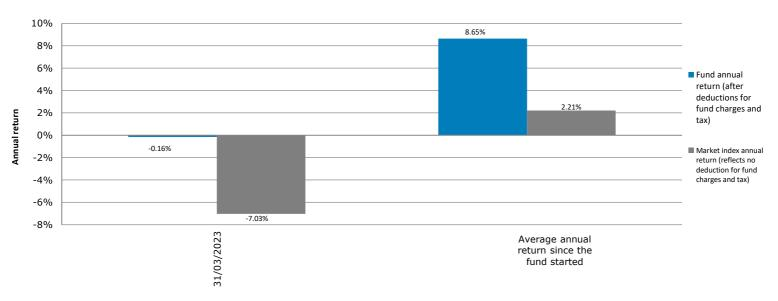
See the product disclosure statement (PDS) for more information about the risks associated with investing in this fund.

How has the fund performed?

	Past year			
Annual return				
(after deductions for charges and tax)	-0.16%			
Annual return				
(after deductions for charges but before tax)	-1.65%			
Market index annual return				
(reflects no deduction for charges and tax)	-7.03%			

The market index annual return shows the return of the FTSE Global CORE Infrastructure 50/50 Net Total Return Index (100% hedged to the New Zealand dollar).

Additional information about the market index is available in the statement of investment policy and objectives on the offer register at www.disclose-register.companiesoffice.govt.nz.



Annual return graph

This shows the return after fund charges and tax for each year ending 31 March since the fund started. The last bar shows the average annual return since the fund started, up to 31 March 2023.

Important: This does not tell you how the fund will perform in the future.

Returns in this update are after tax at the highest prescribed investor rate (PIR) of tax for an individual New Zealand resident. Your tax may be lower.

What fees are investors charged?

Investors in the International Listed Infrastructure Fund are charged fund charges. Based on the PDS dated 9 February 2023, these are estimated to be:

% of net asset value
0.95%
0.95%
0.75%
0.20%
0.00%

	Dollar amount per investor	
Other charges		
Other charges	\$0	

Investors are not currently charged individual action fees for specific actions or decisions (for example, for withdrawing from or switching funds). See the PDS for more information about Scheme fees.

Small differences in fees and charges can have a big impact on your investment over the long term.

Example of how this applies to an investor

Sarah had \$10,000 in the fund at the start of the year and did not make any further contributions. At the end of the year, Sarah incurred a loss after fund charges were deducted of \$16 (that is -0.16% of her initial \$10,000). Sarah did not pay any other charges. This gives Sarah a total loss after tax of \$16 for the year.


What does the fund invest in?

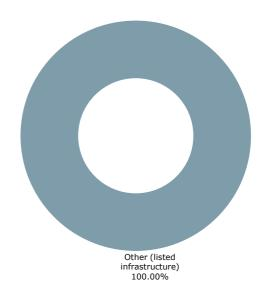
Actual investment mix³

This shows the types of assets that the fund invests in.

Target investment mix³

This shows the mix of assets that the fund generally intends to invest in.





Top 10 investments

	Name	Percentage of fund net assets	Туре	Country	Credit rating (if applicable)
1	Ferrovial SA	6.51%	Other (listed infrastructure)	Spain	
2	American Electric Power Company iNC	5.70%	Other (listed infrastructure)	United States	
3	Ameren Corp	5.42%	Other (listed infrastructure)	United States	
4	Crown Castle Int Corp	5.01%	Other (listed infrastructure)	United States	
5	Cellnex Telecom SA	4.94%	Other (listed infrastructure)	Spain	
6	Getlink SE	4.90%	Other (listed infrastructure)	France	
7	Duke Energy Corp	4.36%	Other (listed infrastructure)	United States	
8	Vinci SA	4.31%	Other (listed infrastructure)	France	
9	Koninklijke Vopak Nv	4.24%	Other (listed infrastructure)	Netherlands	
10	Entergy Corp	3.92%	Other (listed infrastructure)	United States	

The top 10 investments make up 49.31% of the net asset value of the fund.

Currency hedging

	Benchmark hedging rate	Current hedging level
Listed Infrastructure	Benchmark 100% hedged	97%

Key personnel

This shows the directors and employees who have the most influence on investment decisions in relation to the fund.

Name	Current position	Time in current position	Previous or other current position	Time in previous or other current position
Paul Huxford	Chief Investment Officer, New Zealand	4 years and 9 months	Acting Chief Investment Officer, ANZ Bank New Zealand Limited	0 years and 3 months
Maaike van Tol	Co-Head of Diversified Portfolio Management	4 years and 1 month	Senior Asset Allocation Manager, ANZ Bank New Zealand Limited	1 year and 8 months
Helen Skinner	Head of Responsible Investing	0 years and 10 months	Head of Emerging Wealth, Craigs Investment Partners	1 year and 2 months
Tina Gupta	Senior Investment Analyst	0 years and 8 months	Senior Advisor - Market Conduct, Financial Markets Authority	3 years and 3 months

Further information

You can also obtain this information, the PDS for the OneAnswer Single-Asset-Class Funds, and some additional information from the offer register at www.disclose-register.companiesoffice.govt.nz.

Notes

1. In calculating the risk indicator, a mix of the fund's actual returns and market index returns have been used as the fund was launched on 1 October 2021. Market index returns have been used for the period 1 April 2018 to 30 September 2021. As a result of market index returns being used, the risk indicator may provide a less reliable indicator of the potential future volatility of the fund.

2. Our fund charges are inclusive of GST, where applicable.

3. The target and actual investment mix of this fund are based on:

- the cash and cash equivalents held by the fund, and

- the asset class of the underlying fund in which the fund invests.

They are not based on the cash and cash equivalents or any other assets held by the underlying fund.