Fund Update for the guarter ended 31 December 2023

ANZ INVESTMENTS SINGLE-ASSET-CLASS SCHEME (marketed as the OneAnswer Single-Asset-Class Funds) INTERNATIONAL FIXED INTEREST FUND

This fund update was first made publicly available on: 13 February 2024

WHAT IS THE PURPOSE OF THIS UPDATE?

This document tells you how the International Fixed Interest Fund has performed and what fees were charged. The document will help you to compare the fund with other funds. ANZ New Zealand Investments Limited prepared this update in accordance with the Financial Markets Conduct Act 2013. This information is not audited and may be updated.

DESCRIPTION OF THIS FUND

The International Fixed Interest Fund invests mainly in international fixed interest assets. Investments may include fixed interest assets issued by governments or international companies, and cash and cash equivalents.

The fund aims to achieve a positive yearly return (after the fund charge and before tax) that over the long-term is broadly in line with the relevant market index.

Total value of the fund (\$)	2,426,958
The date the fund started	19 September 2013

WHAT ARE THE RISKS OF INVESTING?

Risk indicator for the International Fixed Interest Fund:



The risk indicator is rated from 1 (low) to 7 (high). The rating reflects how much the value of the fund's assets goes up and down. A higher risk generally means higher potential returns over time, but more ups and downs along the way.

To help you clarify your own attitude to risk, you can seek financial advice or work out your risk profile at www.sorted.org.nz/investor-kickstarter.

Note that even the lowest category does not mean a risk-free investment, and there may be other risks that are not captured by this rating.

This risk indicator is not a guarantee of a fund's future performance. The risk indicator is based on the returns data for the five years ended 31 December 2023. While risk indicators are usually relatively stable, they do shift from time to time. The risk indicator will continue to be updated in future fund updates.

See the product disclosure statement (PDS) for more information about the risks associated with investing in this fund.

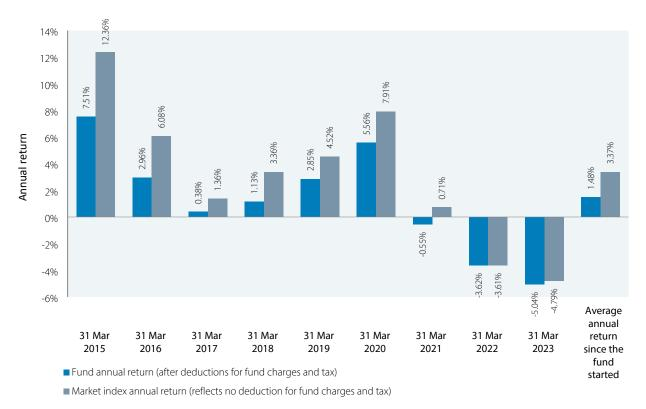
HOW HAS THE FUND PERFORMED?

	Average over past five years	Past year
Annual return (after deductions for charges and tax)	0.03%	4.57%
Annual return (after deductions for charges but before tax)	0.00%	6.36%
Market index annual return (reflects no deductions for charges and tax)	1.20%	6.64%

The market index annual return is calculated using the return of the Bloomberg Barclays Global Aggregate Total Return Index (100% hedged to the New Zealand dollar).

Additional information about the market index is available in the statement of investment policy and objectives on the offer register at <u>www.disclose-register.companiesoffice.govt.nz</u>.

Annual return graph



This shows the return after fund charges and tax for each year ending 31 March since the fund started. The last bar shows the

Important: This does not tell you how the fund will perform in the future.

average annual return since the fund started, up to 31 December 2023.

Returns in this update are after tax at the highest prescribed investor rate (PIR) of tax for an individual New Zealand resident. Your tax may be lower.

WHAT FEES ARE INVESTORS CHARGED?

Investors in the International Fixed Interest Fund are charged fund charges. In the year to 31 March 2023 these were:

	% of net asset value
Total fund charges ¹	0.62%
Which are made up of:	
Total management and administration charges	0.62%
Including:	
Manager's basic fee	0.45%
Other management and administration charges	0.17%
Total performance based fees	0.00%

Other charges	Dollar amount per investor
Other charges	\$0

Investors are not currently charged individual action fees for specific actions or decisions (for example, for withdrawing from or switching funds). See the PDS for more information about Scheme fees.

Small differences in fees and charges can have a big impact on your investment over the long term.

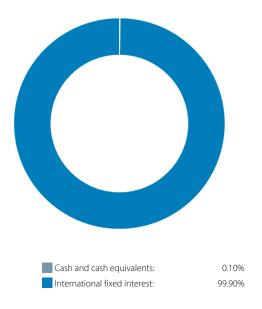
EXAMPLE OF HOW THIS APPLIES TO AN INVESTOR

Sarah had \$10,000 in the fund at the start of the year and did not make any further contributions. At the end of the year, Sarah received a return after fund charges were deducted of \$457 (that is 4.57% of her initial \$10,000). Sarah did not pay any other charges. This gives Sarah a total return after tax of \$457 for the year.

WHAT DOES THE FUND INVEST IN?

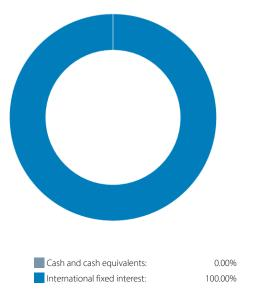
Actual investment mix²

This shows the types of assets that the fund invests in.



Target investment mix²

This shows the mix of assets that the fund generally intends to invest in.



Top 10 investments

	Name	Percentage of fund net assets	Туре	Country	Credit rating (if applicable)
1	United States Notes Fixed 1.375% - Repurchase Agreement	3.16%	Cash and cash equivalents	United States	
2	United States Notes Fixed 3.5% - Repurchase Agreement	1.56%	Cash and cash equivalents	United States	
3	United States Notes Fixed 2.875% - Repurchase Agreement	1.54%	Cash and cash equivalents	United States	
4	Bank Deposit (CAD JPM)	0.33%	Cash and cash equivalents	Canada	A-1
5	Hong Kong Special Administrative Region Bond Fixed 1.68% 21-Jan-26	0.32%	International fixed interest	Hong Kong	
6	TBA UMBS Single Family 30Yr 4.0 01/24	0.28%	International fixed interest	United States	
7	United States Bond Fixed 2% - Repurchase Agreement	0.27%	Cash and cash equivalents	United States	
8	Denmark Government Bond Fixed 4.5% 15/Nov/2039	0.27%	International fixed interest	Denmark	
9	Japan Bill Zero Cpn 19/Feb/2024 JPY 50000	0.27%	International fixed interest	Japan	
10	Cash Deposit (J.P. Morgan USD)	0.26%	Cash and cash equivalents	United States	A-1

The top 10 investments make up 8.26% of the net asset value of the fund.

Currency hedging

	Benchmark hedging rate	Current hedging level	
International fixed interest	Benchmark 100% hedged	100%	

KEY PERSONNEL

This shows the employees who have the most influence on investment decisions in relation to the fund.

Name	Current position	Time in current position	Previous or other current position	Time in previous or other current position
Mathew Young ³	Acting Chief Investment Officer* and Head of FX Strategy and Implementation	4 years and 10 months	Head of Investment Implementation, ANZ Bank New Zealand Limited	2 years and 2 months
Maaike van Tol	Head of Asset Allocation	4 years and 10 months	Senior Asset Allocation Manager, ANZ Bank New Zealand Limited	1 year and 8 months
Helen Skinner	Head of Responsible Investing	1 year and 7 months	Head of Emerging Wealth, Craigs Investment Partners	1 year and 2 months
Heath Smith	Senior Investment Analyst	0 years and 7 months	Client Relationship Manager (Wholesale and Institutional), ANZ Bank New Zealand Limited	6 years and 2 months

*Mathew Young was appointed Acting Chief Investment Officer effective 18 December 2023

FURTHER INFORMATION

You can also obtain this information, the PDS for the OneAnswer Single-Asset-Class Funds, and some additional information from the offer register at www.disclose-register.companiesoffice.govt.nz.

NOTES

- 1.
- Our fund charges are inclusive of GST, where applicable. The target and actual investment mix of this fund are based on: 2. - the cash and cash equivalents held by the fund, and - the asset class of the underlying funds in which the fund invests. They are not based on the cash and cash equivalents or any other assets held by the underlying funds.
- 3. Key personnel not named in previous fund update for the fund.